THE BEST SELLING AIRCRAFT MODELLING MAGAZINE!

Volume 4 Issue 7 July 1998 £2.25

AVIATION AVIATION International

Plus Aeroplanatomy Colour & Marking Re-Issue Reviews Show Reports Bookshelf

Emperor's Wings Part 8 Peter Fearis

Quick Build by Richard A. Franks

ГВАРАИЯ

Red Star of Moseow

The MiG-3 by Richard J. Caruana



Grumman F8F-2 Bearcat



Technical Data

Manufacturer: Signum Scale: 1/48th Price: £TBA Origin: Testors (USA) Status: Reboxing Type: Injection Moulded Plastic Parts: Plastic 29, Clear 1 Decal Options: 2 Manufacturer: Przedsiebiorstwo EMPEX SC, Jl. Grabisynska 57, 53-503 Wroclaw, Poland Tel/Fax: + 071 724833

history and colour schemes one side and assembly diagrams on the reverse. These are fairly basic but clear although stages four and five need to be reversed. Colours are listed as Pactra Enamel and Humbrol numbers with FS codes where appropriate.

also provided as most Bearcats appeared to fly with this fitted.

Accuracy

The final model measured 174mm long with a span of 225mm which sales out exactly to the 28'3" by 35' 10" quoted in Putnam's US Navy Aircraft. The overall look was excellent and is a convincing model of Grumman's fighter. The model does suffer with inaccuracies in regard to the cowling shape, although a correction set is available from Hi-Tech.

Colour Options

Two colour options are given, although these are both variations on the overall US

The differences are in the numbers used and tail fin letters and coloured top section.

Decals

The decals by Techmod are thin but the colour is good, the white went over the blue aircraft with no colour showing through. However, they did not adhere too well so I added a dab of PVA under each one. Once the underwing decals are in place the pitot head, part 31, can be added.

Decal Rating = 8/10

Conclusion and Recommendation

A super model and very easy to construct which I would recommend to anyone. My thanks to EMPEX SC for the review sample.

The Kit

The Grumman Bearcat just missed the end of WWII with the US Navy, but saw action later in Indo-China with the French Armee de l'air and the Royal Thai Air Force. This kit is of the US Navy period and is cleanly moulded in light grey plastic, with recessed panel lines, by Testors. The clear parts are separately bagged and the decal sheet is by Techmod.

Instructions

The single sheet, approximately two end-on A4s double sided, has an outline

Construction

Construction was very easy with hardly any cleaning of the parts required and I completed the whole kit with no filler. There was a fin/aerial in the rear top fuselage which was removed and wire aerial fitted in its place. The wings come as upper and lower sections so surgery would be required to make a model with the wings folded but the lines are well defined. Leave off part 31 at this stage as it interferes with the decals later on. Also the undercarriage is a little basic and would benefit from additional detail. The underwing stores consist of two bombs and four rockets. A centre line fuel tank is

Navy's Dark Blue period. The first is No.105 of VF-151 aboard USS Boxer in 1950 and the second No. 206 of VF-82 aboard USS Midway during August 1952.

Paul G Gilson



Tupelov Tu-154



Technical Data

Manufacturer: Tupolev Scale: 1/200th Status: New Tooling Price: £12.99 Type: Injection Moulded Plastic Parts: Plastic; 18 Decal Options: 2 Manufacturer: Tupolev Aviation Corporation, Russia. UK Source: Pocketbond (see Advertiser Index)

Construction

The fuselage pins are not aligned correctly, being out by about 1mm. The only solution to this is to remove them completely and superglue in sections along the whole thing. There was an area not fully formed on the right hand upper fuselage of the review kit; I have asked a friend who also had a copy and his was okay so maybe mine was a one off. The wings and engine pods all needed the tabs thinning out to fit into the fuselage slots and care should be taken to ensure they align on opposite sides. There are only 16 parts to this kit so assembly isn't too time consuming. The fit after cleaning the edges was very good and only a little Tippex was needed to fill the hairline gap on top of the fuselage.

fuselage. The height of the separation on the fuselage does differ with the schemes offered though, so check against a cut-out photocopy of the decal sheet first. The rear of the engine pods is burnt metal, and all three engines have a silver ring on the intakes. Leading edges of all flying surfaces are silver and all four surfaces have red tips top and bottom.

Decals

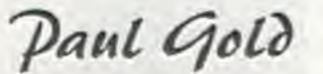
The box says two options but there are three in the kit. The first appears to be for the demonstrator/prototype and I was unable to find any references for this. The second is for the pre-CIS Aeroflot scheme and the third for the latest CIS era Aeroflot. Unfortunately some of the window decals were missing on the review sheet and the three colour Aeroflot tail flag was out of register so I used option 2. The decals look

very matt and I tested a spare first to make sure it wasn't going to explode, but they were fine. No white is included on the fuselage stripes which made painting the white and grey demarcation a little difficult as there is a thin white line under the side stripe. I did not have to use any sol/set mainly because the paints are gloss already.

Decal Rating = 6/10

Conclusion & Recommendation

A nice addition to the 1/200 scale airliner collection. I doubt if it will be made by anyone else. Easy to build although it could do with an undercarriage. Recommended for both beginners and those who wish to improve/detail the kit.



The Kit

Moulded in off-white plastic, the kit does not come with any undercarriage or clear plastic. The parts look a little chunky and do need cleaning up slightly and there was a little flash present. Panel lines are very finely engraved.

Instructions

Printed on one large sheet is a brief history of the aircraft in several languages, a painting diagram, an exploded assembly view and a list of parts. Very basic but they do the job perfectly well.

Accuracy

Well, making a kit of an aircraft you build for real should ensure you have lots of reference material available. The model is based on the B version and to my knowledge this is the first kit of this type. It looks accurate, the wingspan is slightly short at 18.5cm (should be 18.8) but the length is within 1mm which could be down to measuring methods. Figures used were from the Tupelov website on the Internet.

Colour Options

Very simple, gloss white upper fuselage and tailfin with grey flying surfaces and lower





Revell SA.330 Puma



Technical Data

Manufacturer: Revell® Scale: 1/144th Status: New Tooling Price: £5.95 Type: Injection Moulded Plastic. Parts: Plastic 50, Clear 10 Decal Options: 2 UK Importer: Revell®, Binney & Smith (Europe) Ltd, Ampthill Road, Bedford. the instructions. The tapered end should be toward the rear, although this is obvious when you try and fit the fuselage halves together. The assembly from step 7 should still face the tapered end or else the rotor head is too far forward. I also had a problem with fitting the cockpit front panel as the instrument console was not aligned, even though it looked and felt in place when assembling it. Brute force is not the answer either as when I tried to push the glass into place the console shot under the table where it was devoured by the monster that lives under there and feeds on small accurate but it is just a victim of that strange phenomena that scaling something down does not necessarily mean it looks correct. Having said all that it is

unmistakably a Puma.

The kit contains options for the sensor fit applied in Desert Storm and they appear accurate representations. Main rotor diameter is spot-on at 10.4cm (15.00 metres) and fuselage length is also spot-on at 9.75cm (14.06 m). Figures were taken from "Helicopters of the World" by Bill Gunston.

Colour Options

There are two options shown on the instructions, one in the standard green and grey and one in the Desert Storm scheme. Paint matches are from the Revell range but the sand scheme is a mix of 2 paints and the grey/green is also a mixture. I used Humbrol 250 for the sand which is still a little dark but avoids the need for mixing. Some of the colours called out in the instructions seem a little dubious to me, flesh coloured wheel wells and sling bay do not match up with the photos I have and the interior should be more turquoise than blue grey.

Decals

There are two decal options, the first is for XW207 from the Puma Sqn Middle East, Operation Desert Storm, Saudi Arabia Feb 1991, and the second is for a machine from 33 Sqn RAF Benson, June 1997. The decals were semi gloss, all were in register and with very little carrier film. No sol/set solutions were used and there was no silvering or problems.

Decal Rating = 9/10

Conclusion & Recommendations

MK 42 9RS. Tel: 01234 360201 Fax: 01234 342110

The Kit

I saw the test shot of this kit at the 1997 IPMS/UK Nationals, and it looked very impressive at the time. The final version is every bit as good. Moulded in light grey plastic it features a detailed cockpit and interior as well as a profusion of very small parts, all well detailed.

Instructions

Printed in booklet form, 11 sides of just over A5 size, they are not as comprehensive as that sounds. Four sides are construction diagrams, two sides are painting instructions, and the other pages are various translations of safety notes.

Construction

plastic parts.(George, the part eating carpet strikes again! - Ed)

Accuracy

I have measured everything against 3 sets of plans that I have and it is accurate. The problem is that it does not look correct from the front or the side. I am sure it is A good little kit in an area not overflowing with choice. The decal and colour options could have been more inspired (Tiger stripes please!). No problems in assembly or decalling. I can therefore recommend this kit to all.

Paul Gold



Fit was excellent on all parts, though be careful as part 14 is shown the wrong way round on

MiG-31 Foxhound



of the parts went together cleanly and the only filing required was to fit the air intake front sections to the fuselage. The canopies didn't quite fit but a dab of PVA sorted this and I was quickly onto the painting stage.

Accuracy

According to my 'Observers Book of Aircraft' the MiG-31 is 22.69m long with a span of 13.46m. The finished kit measures 317mm long with a span of 190mm which is about 2mm oversize in both directions. The finished aircraft certainly has the chunky and functional look of the original.

Colour Options The instructions give details for only one

photographs and decals from the spares box.

Decals

The decals provided are a set of six red stars, six red stars with yellow outlines, a set of red numbers and one of blue numbers. The yellow was badly out of register so I had to trim these only to find they disintegrated in the water. I resorted to some spares from a previous MiG to finish the model. Decal Rating = 0/10

Conclusion and Recommendation

This proved to be a simple and basically sound kit which I could recommend to any modeller. There is scope for further detail to be added with the aid of additional sources and photographs and I'd recommend

Technical Data

is all in Chinese, apart from a few headings

Manufacturer: Zhengdefu (China) Scale: 1/72nd Price: £TBA Type: Injection Moulded Plastic Parts: Plastic 98, Clear 2 Decal Options: 2 UK Source: The Turntable (See Advertisers Index)

The Kit

The kit components are cleanly moulded in light grey plastic with no sink marks and very little flash.

Instructions

The instructions are one double sided sheet of diagrams and text, unfortunately the text in English, so I had to follow the pictures and hope there were no hidden details in the text! Colours are given as Gunze Sangyo numbers which will need to be checked with a colour chart as the descriptions are Chinese with only a few FS numbers being mentioned.

Construction

Having just built the Prowler from this manufacturer I started this with some trepidation, but I was wrong as this kit was well moulded and fitted together with little filler. The cockpit is basic and the ejection seat sides needed thinning down, although I found it didn't show when installed. The rest colour scheme which is a basic light grey aircraft with no details as to period or unit. The diagrams only show the national insignia and an aircraft nose number so there is scope for detailing with the aid of replacing the decals. My thanks to the Turntable for the review sample.

Paul G Gilson



Glencoe Wright Flyer and Spirit of St Louis



Technical Data

Manufacturer: Glencoe Scale: 1/105th & 1/110th Origin: ITC Status: Repackaging Price: £5.99 Type: Injection Moulded Plastic Parts: Plastic 23 (Wright) & 15 (Spirit) design of the kits at the same time. Moulded in a very soft silver plastic which makes flash removal even harder and also makes it difficult to remove parts from the sprues.

Instructions

Very basic instructions are shown in exploded view on either side of the sheet, although the narrative instructions are easier to follow than the drawings.

Construction

Quite simple really, nothing fits as advertised! All parts showed signs of mould on any parts and the resulting butt joints needed lots of work with files and sandpaper to make acceptable. The Wright Flyer is probably the better of the two but it is harder to build with all those struts.

Accuracy

Both look very toy-like and show their age. As both are to an odd scale, 1/105 and 1/110, it was difficult to work out accuracy. The Spirit of St Louis is accurate in span but slightly short in length and the Wright Flyer is short on both, but more noticeably on length

Colour Options

'originals', just Silver and linen/wood.

Decals

The decals are the best part of the kit, 'Invisa-clear' decals went on perfectly and lived up to their name as all the carrier film disappeared.

Decal Rating = 9/10

Conclusion & Recommendations

Whilst I commend Glencoe for bringing back kits from the past I think these two can only be recommended for beginners who are not too concerned about accuracy or fit, I even think they are beyond being modified except for scratch building about 75% of the parts. My thanks to Pocketbond

Decal Options: 1

Manufacturer: Glencoe Models Inc. Box 846, Northboro, MA 01532, USA. UK Importer: Pocketbond Ltd (See Advertisers Index)

The Kit

Originally released by ITC more years ago than I can remember this kit is another of those that has been rescued by repairing the moulds, and really this shows in the amount of flash on nearly all the parts in this kit. It seems no effort was made to improve the fit or mismatching with a prominent join line around the edges, there are no locating pins

Not really much of an option with two

for the review sample.





Ilyushin II-2



Construction

The kit goes together extremely well on the whole and is simple and straightforward to assemble.

The only negative point to note is a slightly poor fit of the two fuselage halves, compounded by a lack of locating lugs on these parts. A little filler was needed for a gap at the upper nose intake-fuselage join, but on the positive side the tailplanes and wings all fitted neatly against the fuselage, requiring no filler. The propeller assembly can be set aside and added after painting and decalling at the very end. Smaller components, such as undercarriage legs and rocket launch rails, are moulded very cleanly indeed. The model comes with a choice of weaponry, either eight 132mm rockets or eight 82mm rockets, as well as two 100kg bombs and two 20mm cannon. the slogan 'In the fight for the Motherland' in Cyrillic along both sides of the fuselage, and a white-painted example with the fuselage slogan 'Yaroslav Komsomol', from the winter of 1942-43.

Conclusion and Recommendation Highly recommended? Da! This is an excellent 1/72nd kit of the heavily armoured Soviet ground attack aircraft. Toko have come up with a real winner here. The model goes together on the whole very well indeed

Technical DataManufacturer: TokoScale: 1/72ndStatus: New ToolingPrice: £5.99Type: Injection Moulded PlasticPanel Lines: EngraveParts: Plastic 75, Clear 2Decal Options: 3UK Importer: Pocketbond Ltd
(See Advertisers Index)

The Kit

The kit comes in light grey plastic and although there's a little flash on some of the larger components, the mouldings are very crisp. There is a good level of engraved detail, even for the cockpit and armaments, plus recessed panel lines. The small canopy for this single-seat Shturmovik is excellent and very finely moulded.

Accuracy

According to the technical specifications provided by Toko, the span of the Il-2 was 14.6m, and the kit's wingspan scales up to 14.4m. The length of the real aircraft was 11.65m and the kit comes in at 11.52m. Overall then, as accurate a rendering as one could wish for in this scale.

Decals

The decals were fairly minimal for the option I chose, just red stars on the tail, fuselage and underwing surface, plus the tailfin number. There are even three tiny stencils for the propeller blades. Overall, the quality of the decals was very good, they adhered well and responded to my decal solution. Even so, I still managed to get a degree of silvering, but this was probably my doing. The register of the red stars against their thin white border was also thankfully very precise.

Decal Rating = 8/10.

and the panel detailing on both the wing surfaces and the fuselage are in my opinion quite superb in this scale. The final result has loads of character and looks every inch an early Shturmovik. What's also encouraging is that at last we have an indigenous East European kit manufacturer tackling the subjects they ought to be good at, and producing top notch results. I can't wait now to get my hands on this firm's newly released Il-2M3 two-seater. My thanks to Toko for the review sample.






Instructions

The instructions, in Ukrainian, English and German, begin with a short aircraft history and technical details, followed by a sprue diagram for numbering the parts. The instructions indicate that some of the smaller sub-assembles, propeller, cockpit, undercarriage and weapons, should be completed first. The main page consists of a large, clear exploded diagram. The last three pages are given over to camouflage and decal instructions.

Colour Options

Markings are provided for three separate Soviet machines. I chose 'Red 9' of the 174th Air Assault Regiment, Leningrad Front, winter 1941-42. Toko recommends a camouflage pattern using the greens Humbrol 78 and Humbrol 80, with Humbrol 65 Matt Aircraft Blue for the undersurfaces. I also sprayed on streaks of a black-brown mix for exhaust and cannon weathering. Two other options are given, an unidentified Il-2 in single-tone (Humbrol 80) green with

Airspeed Oxford Mk II 'Post WWII Pt.1'



made an Airfix kit then assembly is pretty straight-forward. They also include painting instructions with FS and Humbrol paints being quoted.

Construction

You will need to cut away the parts from the fairly thick sprue attachments, this is best done with a saw as the plastic is fairly brittle. The cockpit is fairly basic and you will need to produce a cockpit and cabin floor fashioned from plasticard. (a template is provided). With the amount of reference material at hand, there is no real reason not to go overboard with the internal detail, quite a bit can be seen through the extensive glazing. There was quite a lot of filling required full span on the upper wing piece and on the three-quarter lower wing join. Be careful when you join the wing to fuselage, there is a 4° dihedral, something that I missed as my model is set at zero. The white-metal parts need careful cleaning up and are relatively soft. The engines were painted Gun-Metal and then dry-brushed with Aluminium from the Humbrol range, and looked good tucked inside the two-piece engine cowl. While I'm on this subject, the parts need careful fitting and shaping to get a good concentric shape. One thing missed by Tasman and something that they do mention is that the maker needs to fabricate undercarriage doors from some stock plasticard; their size and position are easily established by the excellent photos

for the most part this applies to upper glazing too. Where I did come a cropper was when I tried to square up the side windows on the plastic moulding. I took too much off the lower side, so when it came to gluing the clear part, there was nothing for it to 'bite' to.

Accuracy

The Oxford should have a span of 16.25m (225mm) and a length of 10.50m (145mm). The model measured within 0.5mm bigger than scale, so this is what I would call 'spot on'. but others may wish to use a more 'flat' silver for their machine.

Decals

As already stated, four versions are available and come on a well printed sheet which has the carrier film covering the entire sheet. I used Halfords Clear Lacquer for the gloss surface but I did find that the carrier film was still visible even after using a decal softener.

Decal Rating = 5/10

Conclusion and Recommendations A beautifully produced and well-thoughtout model. Of course though, this is a limited run model so if you are expecting a 'kit out of the box' then you will be disappointed.

Type: Limited-Run Injection Moulded Plastic, White Metal and Vac-formed Clear Parts: Plastic; 26, Metal; 14, Clear; 2 Decal Options: 4 (RNAS, Dutch, Portuguese & Greek) Source: Swan Model Engineering (See advertisers index)

Manufacturer: Tasman Scale: 1/72nd

The Kit

Price: £11.75

This limited run model produced by Tasman (500 in total) comes in a sturdy flip-top box which contains the parts moulded in a fairly brittle grey plastic, one vac-formed crystal clear canopy, white metal parts for the props, undercarriage and engines and a decal sheet. Lastly there are numerous sheets of instructions, history, technical data with line drawings and a lovely cut away drawing showing EVERYTHING. There are also some good close-up black and white photos of a preserved machine for good measure.

Colour Options

Two colour schemes are provided though four decal options are available. The first option is a Dark Green/Dark Grey upper scheme with a Trainer Yellow underside. This is for a Royal Danish Air Force machine. The other three are an overall Aluminium dope scheme. This covers the Royal Navy 780 N.A.A. aircraft, a Portuguese Navy aircraft and finally, the one modelled here, a Greek Air Force machine. I used Halfords Volvo Silver (Met),

There is a lot of cleaning up but there is a lot of potential as well, and there is no real excuse to short-cut in the detail with the amount of reference material handed to you (on a plate) so to speak.

New Zealand doesn't just produce succulent lamb, but succulent models too. My thanks to Tasman Models for the review sample.

Mark Turner



Instructions

Though in written form, they are fairly precise in their directions, but if you have

supplied though.

The only real problem is the attachment of the canopy and nose glazing. The latter fits OK but required careful cutting out and

Bell X-1



Technical Data

Manufacturer: Eduard	Scale: 1/48th
Status: New Tooling (St	andard Kit)
Price: £10.95	
Type: Injection Moulded	Plastic.
Parts: Plastic 41 Clear	Decal Options: 2

specifications in four languages, sprue map, paint references for the Tamiya, Humbrol, Revell, Testors and Aeromaster ranges, two pages of exploded-view assembly drawings and two more showing colour schemes and decal placement.

Construction

Assembly begins with the cockpit, comprising a floor pan, rear bulkhead, seatback/headrest, seatpan, side consoles, instrument panel, rudder pedals and the X-I's distinctive control yoke. Do ensure that part 23 is firmly attached inside the hollow part of the cockpit bulkhead, part 11. Though not immediately obvious from the instructions, this forms the mounting for the nosewheel leg, and if it becomes loose after the fuselage halves are joined it will be difficult to remedy, leaving the leg with nowhere to go. The X-1's cockpit was quite cluttered. I added some additional detail from plasticard and sprue, including small sections of plastic rod behind the panel to represent the instrument cases, clearly visible on the real thing. Eduard also offers a 'Profi Pack' version of this kit with many additional resin and etched parts. Though I have not seen this version, I imagine it will add much more detail in the cockpit, and perhaps also in the main wheel wells. The painting instructions advise

Interior Green for the cockpit. I was sceptical, having seen many previous references to it being 'Medium Gray' or 'Neutral Gray'. Fortunately, my 'day job' had recently brought me into contact with Chalmers H. 'Slick' Goodlin, the Bell Aircraft Company X-1 project pilot who made 26 flights in the aircraft (including the first powered flight on 9 December 1946) before it was handed over to the USAAF and 'Chuck' Yeager. He told me: "Most of the X-1's cockpit was covered with black boxes. The dominating colours were black and gray, with dashes of red showing emergency switches and handles. What one could see of the basic structure showed zinc chromate green or gray-green, the colours used in most U.S. military aircraft of the period." So there you have it from the horse's mouth. Once the cockpit assembly has been installed in a fuselage half there is ample room behind the bulkhead for necessary ballast (I used my favourite lead shot/epoxy mix) before the two sides are assembled. Next come the wings, each in one piece with very fine trailing-edges. Marked positions for the wingtip test booms must be drilled out, depending on which of the offered versions you choose to model. The booms themselves are very fragile and best left off until painting and

decalling is complete. Two tailplane styles are provided, with horn- or massbalanced elevators. That completes the main airframe, save for the four-tube rocket exhaust and the cockpit hatch, which can be left off to reveal more of the interior than can be seen through the shallow 'greenhouse' canopy. Those planning to model 'Chuck' Yeager's Glamorous Glennis with the hatch separate might like to note that 'Slick' Goodlin says it was painted orange on both sides, a detail I have not previously seen recorded.

All wheels come in two halves and have excellent hub detail. If you plan to flatten the mainwheels' tyres to simulate load, be sure to keep the brake units on the rear face of the hub at the bottom of the wheel, and note how the mainwheels splayed outwards, as shown on the instructions. I was concerned that the lack of positive locating points for the two-part main landing gear legs and for the doors would prove troublesome, but in the event it all went together perfectly. There is no detail at all in the wheel bays, but it is hardly noticeable to any viewer not equipped with a dental mirror.

Manufacturer: Eduard M.A., 435 21 Obrnice 170, Czech Republic UK Source: Four Plus UK (See Advertisers Index)

The Kit

The parts are sharply moulded in pale grey plastic with finely engraved detail well up to the standard of any mainstream manufacturer. The sturdy box has a fine illustration of 'Chuck' Yeager's orangepainted 'Glamorous Glennis' dropping away from the B-29 mother ship.

Instructions

A six-sided gatefold gives brief history and

Accuracy

Jay Miller's Aerofax Datagraph 'Bell X-1

413

Variants' gives the X-1's fuselage length (without nose-mounted pitot probe) as 30' 11" and span 28' 0". The model measures out about five scale inches short in length (but could be spot-on depending on where along the pitot probe fairing you start to measure from) and three scale inches short in span.

Colour Scheme

Two options are provided: 'Chuck' Yeager's 'Glamorous Glennis', 46-062 at the time of his first supersonic flight, in overall orange (F.S. 12243), and the second of the three X-1s, 46-063, while in NACA service, with white fuselage and fin, natural metal wings and tailplane and large black Xs for photographic reference on the fuselage. Having previously built the Revell 1/32nd scale X-1 as Glamorous Glennis, the NACA scheme was my choice, but with a variation. As illustrated on the instruction sheet this scheme is slightly at odds with published references such as the Aerofax Datagraph. The scheme depicted in the kit applied after '063 was rebuilt in 1950 following an accident, at which time paint was stripped from the wings only (not the tailplane) to facilitate addition of a spanwise row on tiny vortex generators. These are not moulded on the kit wings,



Colour is dense (though I suspect the white on the stars'n'bars will prove translucent when applied over orange paint), but as is always the case with Propagteam, the decals are very thin and will fold over themselves at the least provocation. They adhered extremely well (sometimes a little too well, proving reluctant to reposition) and sucked down into the engraved detail perfectly without need for any setting solutions. **Decal rating = 9/10**

Conclusion & Recommendation So far as I know this is the first ever injection-moulded kit of the X-1 in 1/48th scale, and most welcome.

and adding them would be a task only for those of seriously masochistic bent, so if you want to model '063 as illustrated best ignore the minor inaccuracy (the vortex generators would be really tiny, even in this scale) but paint the tailplane white, not aluminium as suggested. Another (unillustrated) alternative (and the one I opted for) is to model '063 as first delivered to NACA: overall white with large national insignia (as supplied on the

decal sheet for Glamorous Glennis) on wings and fuselage and black walkway panels at the wing roots, but no 'X' markings. After applying a primer coat of matt white I airbrushed Humbrol Gloss White 22 overall.

Decals

By Propagteam, they provide all markings for the two versions, including some superbly printed, fully-legible stencils. Excellent mouldings and near-perfect parts fit (I used a touch of filler at the wing roots, nowhere else) make it a pleasure to build and straightforward enough that modellers of virtually any level of ability should now be able to add this very significant aircraft to their collections. I enjoyed making the review model so much that I went out and bought another one. My thanks to Four Plus UK for the review sample. Mike Gerram

Grumman EA-6B Prowler



as the mould is about 3/4 mm out of alignment which meant the undercarriage struts were the shape of two loosely attached semi-circles. So it was doors closed, with the aid of some filler. The canopy was of the same quality and

decals but a self adhesive sheet from which the markings have to be cut. This is very glossy and difficult to part from the backing when cut exactly to size. They then didn't adhere to the model so I filed them in the bin and used some leftovers from the Hasegawa Prowler. Decal Rating = 0/10

Technical Data

Manufacturer: Zhengdefu (China) Scale: 1/72nd Price: £5.50 Type: Injection Moulded Plastic Parts: Plastic 90, Clear 4 Decal Options: 2 (VMAQ-2 & VAQ-136) UK Source: The Turntable historical outline and modelling noted in English, but the rest is Chinese, which made note one difficult - "Read carefully and fully understand the manufacturers instruction book supplied with this kit." Colours are given by name with Gunze Sangyo and Mr Color numbers. needed lashings of PVA to fill the air gaps.

Accuracy

The finished kit measures 250mm long with a span of 222mm which scales to 18m by 15.98m. This is about 1/4m short in both directions which is reasonable. Overall the finished model looks like the Prowler except for the canopy which didn't seat well.

Colour Options

The instructions give details for two colour schemes although theses are almost the same basic colours of grey and white. One is for a member of the Marines Squadron VMAQ-2 with the Playboy bunny on the tail. The second is VAQ-136 from the US Navy and again has a colourful tail symbol and fuselage side stripes.

Decals

Conclusion and Recommendation

If all the mouldings are like mine I really couldn't recommend this kit to anyone. It didn't fit well and had naff 'decals'. At £5.50 it is cheap but then I picked up an original for £8 last year and it was a lot easier to build. I do worry that at this price it may be bought for children and could put them right off plastic kits. My thanks to The Turntable for the

review sample.

Paul G. Gilson

Note: To date we have been unable to obtain any confirmation from Zhengdefu with regard to the origin of this tooling - Ed

The Kit

This kit of the well known EA-6B Prowler appears to be a re-issue of the Hasegawa kit by Zhengdefu from China. However, the kit contents would indicate either the moulds have deteriorated very badly or there is some fault in the manufacturing process.

Instructions

These are a poor copy of the Hasegawa originals on newsprint type paper, it even left my fingers black! There is a brief

Construction

Construction was difficult from start to finish as the moulded parts were very badly formed and just didn't fit. The main fuselage had to be glued in sections, forced into place and then held by large elastic bands. I always had the feeling that the spring forces could cause the aircraft to explode at any moment! I added some weight under the cockpit floor to stop tail sitting. Once cleaned of flash the wing halves fitted quite well to each other but required a lot of filler at the wing roots. I started the undercarriage and then gave up

The markings included are not waterslide



MiG I-17



Technical Data Manufacturer: A Model Scale: 1/72nd Type: Injection Moulded Plastic Parts: Plastic 26, Clear 1 Decal Options: N/A Manufacturer: A Model, Ukraine,

These are fairly adequate but fall down with regard to the exact position of the undercarriage legs and doors.

Construction

Starting with the very basic cockpit, a blank instrument panel, seat and a pilot are provided. Leave out the pilot because he looks like a genetically altered blob. I followed the painting instructions for the interior but you will not see anything once the canopy is in place anyway. Incidentally, because of the poor quality clear canopy, I painted the inside with Tamiya Smoke. The rest of the assembly (wings etc.) are very quickly put together, but there is a gap of about 5mm between the wings/fuselage join. An awful lot of Milliput (White Superfine) was used and the raised detail was lost in the sanding process. As already said the instructions regarding the undercarriage legs, doors and struts are a little vague about some of their positions. Parts B6, B7 for example. I think I've got them in the right place but there's still doubt in my mind.

although the outline is good and the wings have their characteristic wide chord which was fairly normal for early Russian low-wing monoplanes.

Decals

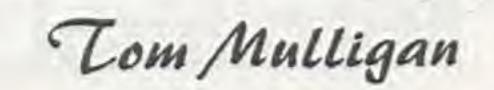
None provided, but I'm pretty sure no markings were carried on the real thing anyway.

Colour Options

Just one is offered, with a red fuselage and blue nose. Not being very genned up on prewar Russian aircraft, I used Humbrol 174 and 109 respectively. The wheels were painted chrome silver and the tyres a mix of black and a little of the above-mentioned blue to lighten the colour. I have noticed that tyres are more blue/grey than just dark grey (well to me anyway!).

Conclusion and recommendations

Though a very basic kit and a fairly quick builder (the kit, not me!), it wasn't that enjoyable, and the end result is something that I am unhappy with. Only recommended to the 'must haves' but no one else. Save your money peeps.



manufacturor. // modol, ond
UK Source: Pol Models
(See Advertisers Index)

The Kit

Moulded in soft milky white plastic the pieces are crudely produced with a lot of mismatching between parts. Though being a limited run injection model from the C.S.R. you can't really grumble.

Also included is one A4 instruction sheet and a thick single piece canopy. No decals are provided.

Instructions

As already stated, an A4 sheet containing a brief history and a three-step construction sequence and a paint guide are provided.

Accuracy

According to 'The History of Soviet Aircraft from 1918' by Vaclav Nemecek the span should be 9m and the length 5.95m (125mm and 82.6mm). The model measured 136mm by 101mm. I double checked these measurements and they read the same, so it's quite noticeably overscale,



Sikorsky S-XVI

markings together with the paint

fitted the coaming around the cockpit. The

will wait until I have finished taking any



Technical Data
Manufacturer: Dako Plast
Scale: 1/72nd Status: New Tooling V
Panel Lines: Engraved V Fabric Effect: V
Quality: •2 Price: £4.95
Type: Injection Moulded Plastic
Parts: Plastic 49 Decal Options: 1
Source: Pol Models (See Advertiser Index)

The Kit.

This kit is injection moulded in grey plastic

colours. The reverse side shows exploded assembly diagrams, which also show side and front views of the undercarriage area, which proved very useful during construction. The instructions themselves are quite easy to follow and items to be painted are called out in an exploded view. The paint codes refer to both Humbrol and Tamiya colours.

Construction.

Assembly begins by joining the two parts of the fuselage together, as the cockpit floor sits in the centre of the lower wing. The cockpit area contains the usual items, seat, stick and rudder pedals but there is no instrument panel, only what appears to be a fuel tank instead. The radial engine, which is beautifully moulded, fits on the front of the fuselage and the cowling fits neatly around this. A single machine-gun, again nicely moulded, sits on top of the fuselage in front of the cockpit. Make sure it is correctly positioned otherwise one of the struts will foul it. Adding the tailplanes and fin completes the fuselage. The fuselage sits on top of the lower wing. The joint between the wing and fuselage is very neat and no filler was needed. Well, that was the easy part, we now start 'strutting our stuff'! Eight very delicate struts hold the upper and lower wing and fuselage together. I started by installing the four outer ones using super glue and a template made from card and paint tins. After letting the superglue harden I then installed the remainder of the struts. Two of these required modification so that they

undercarriage tested my patience to the limit, the problem being the delicate components involved and some uncertainty as to how it all fitted together. This is were the front and side views came in handy. Here you do have a choice because included in the kit are both a wheeled version and with skis. I chose the wheeled version because I thought that the undercarriage structure would not take the weight of the skis. There was also the fact that skis would have to be aligned with the ground very exactly. Anyway I discovered the wheels were just as difficult to align, as the skis would have been. I had thought about adding some rigging from stretched sprue but given the delicate nature of this model I photos before attempting this.

Accuracy

I have not been able to find any photos or plans of this aircraft. 'The Guinness Book of Aircraft' mentions that this aircraft, which was designed by Igor Sikorsky as an escort for his 'Ilya Muromets' Bomber, was a twoseater. Now clearly this is a single-seater, so how accurate is the rest of the model? The model is 83mm in length and has a wingspan of 112mm which works out to a length of just under 6m and a wingspan of a little over 8m in reality.

Colour Options.

Only one option comes with this kit, that of



which is rather thin and brittle. The parts, the majority of which are quite small, are contained on one thick rectangular sprue which helps to protect them from damage. Despite their size the parts are well moulded and have a slightly matt finish to them and the aileron, elevator and rudder hinge lines are all well defined.

Instructions.

Russian is the predominant language. One single double-sided sheet of multilingual A4, one side gives a potted history of this aircraft that was the first Russian fighter aircraft, with four views of this diminutive aircraft showing the position of the

415

overall cream. As the model is so small I decided to hand paint it using Humbrol 103 (Matt Cream). I tried to give it a slightly streaky finish to represent grimy doped linen using a wash of Johnson's Clear and Humbrol black acrylic. The front engine cowling was assigned Gunmetal in the instructions, but I decided that Humbrol 27002-3 (Polished Aluminium) would be more appropriate. The propeller was painted Humbrol 110 (Natural Wood) as was the coaming around the cockpit. The interior of the cockpit is painted Humbrol 64 (Light Grey). I then added some detail to make it look like the interior bracing using a black drawing pen. The machine-gun and the tyres were painted black.

Decals.

Pre-Soviet Russian markings are provided in the kit. These consist of red, blue and white roundels for upper and lower wings and triangles for the fin and fuselage. The actual decals are glossy, in register and quite thick but bedded down nicely using Humbrol Decalfix. The wings and fuselage were then given a coat of Humbrol Satin Cote to blend everything in.

Decal Rating = 7/10

Conclusion and Recommendation. This was certainly a strange bird. Whether it is a good representation of this aircraft

without any suitable reference material is hard to judge but I certainly enjoyed building it. Anyone who collect's Russian aircraft should have one in their collection. If you can build any of the Airfix World War One kits then you can build this one. All you need is patience and a steady hand. Recommended.

My thanks to Pocketbond for the review sample.

Don Robson



I turned to the tail assembly. I hold my hands up here, I made a mistake! At the base of the leading part of the fin is a block of resin that looks as if it should be there, it should not! I did not notice this error until the model was completed and I started to add the rigging. Carefully remove this section if you build the kit, it's easy to spot once you know it needs to be taken off. With the fin and tailplanes added I moved on to the upper wing. This is quite easily the most frustrating and irritating part of assembling this kit! To start with the interplane struts were loose, so determining which was which became a nightmare. To add to this every time I picked up the three-part upper wing I managed to break one of the components off. Any way, after considerable swearing and leaving the model alone for a while, the whole assembly finally came together. Looking back it would have been better to have put the model to one side for a while to let my frustration die down. With the wings in place I began the undercarriage. I must admit I thought this was going to be as bad as the wing assembly, but it isn't. With care the whole unit is simple to assemble. Very little is now left to be added and what is left to be constructed presents no problems providing care is taken.

Accuracy

According to the dimensions given in the kit, the model scales out to be well within acceptable limits, but more importantly the overall appearance of the model looks just like the photographs I have in an old Koku Fan. the Yokosuka Kokutai, 1934, and a B2M1 of the Omura Kokutai, 1936. Decal Rating = 6/10

Conclusion and recommendation This model, despite its complexity of construction with the wings is superb. The quality of the parts and the clear signs that the makers of Choroszy models want to improve and develop their kits as time goes by, clearly shows they understand the people that build their models. (Which is more than can be said for the rest of us -Typist). The replacement of those awful white-metal parts and the improvement in the decals go to prove this. I feel Choroszy models should be encouraged as they will in the not too distant future become the leading exponents of limited-run resin kits, of this I am sure. This model can be recommended to all with experience and a passion for the subject, but I would suggest that all modellers keep an eye on their range, something of interest to you will come along one day and they are excellent kits to cut your resin teeth on.



Technical Data

Manufacturer: Choroszy Model Scale: 1/72nd Price: £TBA Type: Resin & White Metal Parts: Resin 54, Metal 4 Decal Options: 2 Manufacturer: Choroszy Model-Bud, 32-070 Kraków, Czernichów 371, Poland. Tel: 47 09 94

The Kit

Moulded in high quality resin this is a kit aimed firmly at the enthusiast. The quality of the parts is to the highest standard with finely reproduced representations of the fuselage and wing ribbing. Choroszy models have, either through taking note of suggestions put forward, or by sheer fluke, dispensed with the very poor quality white- metal parts that in the past have let their kits down. Only a very good rear gun assembly now remains in white metal. On the negative side, some of the resin parts (mainly the interplane struts) are loose, so identifying which is which can be a little frustrating!

Colour Options

As this is an Imperial Navy aircraft of prewar vintage the colour schemes are limited to the very attractive overall silver dope with gloss red tail surfaces and gloss black struts. Tamiya's matt aluminium was used for the silver and their X7 red was used for the tail surfaces. The struts were painted with Humbrol Gloss Black.

Decals

As anyone who has read my reviews of Choroszy model kits before will be aware, I have always been very disappointed by their decals. They look good but fall to pieces. I don't know if the gentlemen behind Choroszy models take notice of what's been said or if Choroszy models have simply evolved, but these decals are far better than any of the previous ones I have used. Care must still be taken, but this time not a single decal fell to pieces on me. The markings in the kit cover a B2M1 of

Instructions

Supplied on a double sided sheet the instructions are both well illustrated and concise for this type of kit.

Construction

Assembly, as always, begins with the cockpit interior. This is extremely well detailed, although I cannot help to think that some guess-work must have been used here the overall look is most My thanks to Choroszy Models for the review sample.


Peter Fearis



convincing. A total of seven pieces of finely cast resin make up the interior, which once assembled and positioned can be painted with the rest of the fuselage interior. As this was a Mitsubishi aircraft I decided to paint the interior in the grey-green which is associated with other Mitsubishi types. The fuselage halves are then joined together using cyanoacrylate glue, the fit being very good.

Attention is then turned to the lower wings. These are butt joined to the fuselage; to make the joints stronger I drilled small holes into both the wings and fuselage and inserted short pins. When these were I dry,

Ilyushin II-28U 'Mascot'



Technical Data

Manufacturer: Bilek Scale: 1/72nd Status: New Tooling √ Bilek have provided some nicely detailed, close-up sketches of the cockpit interior, ejection seats, engine and nose-wheel, marked with Model Master painting instructions.

positioned open.

Another area that isn't clear is the construction of the rear gunner's unit. The guns are omitted on the Il-28U and photo sources show that the slits in the ball turret should be filled. But in the kit it's not quite clear how the ball turret parts should go together, and the rear gunner's glass canopy needs trimming for a better fit.

Accuracy

Bill Gunstone's "Osprey Encyclopedia of Russian Aircraft" gives the Il-28 a wingspan of 21.45m and its length as 17.65m. The model scales up to a wingspan of 21.02m and a length of 17.35m. So it's only a scale 30cm or so out in its dimensions, a highly acceptable margin in my view. The question I kept asking myself while making this kit was did the Mascot really carry that large ventral radome blister under the forward fuselage, a feature of its Beagle brother? My picture sources of actual Mascots, admittedly pretty scant, suggest that it shouldn't be there. The kit instructions, the box-top art work and box side views all give ambiguous information. I left it on in the end, because some major surgery would have to be carried out to remove it. Second question, just what are those underwing stores? In Czech they're identified as 'Terc PM-6', but I was unable to find out precisely what this means, let alone whether they were accurate or to scale. Finally, the finished model's stance has a rather high, gawky appearance caused by stalk-like undercarriage legs, that I suspect are too long.

from 1963 and 1964, an East German Il-28U from 1972 with a nose squadron badge and finally 'Blue 03', USSR, 1969. However, I opted for a camouflaged East German version from the 1980s, based on references in the book 'East German Air Force' by C. J. van Gent, (Airlife 1993). For this I used Humbrol 186 brown and Humbrol 117 green and a mix of Humbrol 89 and 147 for the underside blue.

Decals

The diamond East German markings needed a slight trimming to remove a white edge down one side where the printing was slightly off-register. Otherwise the quality and colour of the decals were good and they responded to decal solution. My only gripe is that three differently sized GDR diamonds are provided, and numbered on the sheet, but the instructions leave you in the dark as to where each should be positioned. I put the largest four on the wings, the medium sized-two on the fuselage and the smallest couple on the tailfin. I would also have liked to see some stencilling markings provided for this large aircraft.

Panel Lines:	Engraved √	Fabric Effect: N/A
Quality: •2	Price: £9.9	19
Type: Injection	on Moulded	Plastic
Parts: Plasti	c 161, Clear	9
Decal Option	ns: 3 Sourc	e: Hannants
(See Adverti	sers Index)	
ALCONTRACTOR OF	Sar Successed	

The Kit

The Ilyushin Il-28U Mascot is the two-seat training version of the Soviet Union's longserving Il-28 Beagle bomber, which entered service in 1950. It's the first time this version has been produced in injection moulded form, so Russian-aviation fans will be grateful to the Czech company for this latest addition to their range. The kit comes in 105 dark grey plastic parts, including a sprue of canopy transparencies and landing-lights. There's quite a bit of useful moulded detail in interior areas such as the bomb-bay, engine intakes, undercarriage bays and cockpits, while the outer surfaces are engraved with finely recessed panel lines. This Ilyushin also comes with some interesting extras, more Russian bombs than you'd ever want to see, two rocketassisted take-off (RATO) units and a couple of large under-wing stores that appear to be drop-tanks.

Construction

encountered problems at each stage of assembly, usually caused through a combination of poorly fitting components and instructions that on some of the more intricate points just aren't clear enough. It's good that inside the aft-cockpit, Bilek provide instrument consoles along each side of the ejector seat, as well as an instrument panel. But if they're positioned on the cockpit floor where it seems the diagram indicates, they act as a barrier to the two fuselage halves joining properly. The cockpit floor in the forward fuselage also doubles as the roof of the nosewheel well, and unless it's positioned properly there'll be undercarriage problems later. Overall, the entire twin cockpit assembly is hampered by unclear instructions and a general poor fit. Once it was in place, I found there was a lot of unrealistic space in the forward cockpit aside from the ejection seat, control column and instrument panel. I built a bulkhead around the instrument panel to situate it properly and added some scratchbuilt side consoles, to give a slightly more crowded appearance to the area. I really had my work cut out with the filler and wet-and-dry to complete the assembly of the two jet engines. Part 21, an engine bulkhead, has to be carved down in size to fit at the front of engine nacelles (14 and 17). The fit of the engines to the wings themselves isn't too good either with more filler, and more sanding needed here. The inclusion of the RATO units (I painted them gunmetal and dry-brushed them with aluminium) adds a nice touch. The bomb doors can be placed in an open position to display the ordinance and the crew hatch at the rear can also be

Decal rating = 7/10.

Conclusion and Recommendation There are some problems with this kit inherent in its construction and final appearance, but I imagine most modellers could find a way round them and come up with a very reasonable looking Mascot. It is an unusual Russian-aviation subject and a kit-building challenge, and for all these reasons I recommend it, despite the difficulties.

Instructions

Four sides of A4 include construction diagrams in nine stages and a sprue-map with parts numbered, although the parts are numbered on the sprues themselves as well. This shows the kit's relationship to the earlier-released Il-28 Beagle, as there are a few parts (rear guns, tip-tanks) indicated not for use on the trainer version. The exploded diagrams are a bit on the small side, making it difficult to see exactly where some smaller parts should be positioned. Colours are given for both Model Master and Humbrol paints. Finally,

Colour Options

Markings are provided for four aircraft, all of them to be painted all-over aluminium or natural metal finish.

There are two Czechoslovak machines

My thanks to Hannant's for the review sample.

Tom Mulligan





Scale Aviation Modeller International would like to extend our thanks to REVELL*, Binney & Smith (Europe) Ltd for the generous supply of paints and accessories from their extensive range.



Scale Aviation Modeller International would like to extend our thanks to AeroMaster for the generous supply of paints from their "Warbird Color" and "Warbird Acrylic Color" range. **EUMBROL** Thank You

Scale Aviation Modeller International would like to extend our thanks to Humbrol Ltd for the generous supply of paints and accessories from their extensive range. Accessories


Do 24 Conversion from Dekno

Subject: Dornier Do 24 Scale: 1/72nd Type: Conversion Designed for: Italeri kit Parts: Resin 15, Vac-form 5 & Decals

Price: £TBA


This new conversion from Dekno allows you to convert the Italeri Do 24T into a post-war version, as used in Spain and France. The main components are resin and these comprise three new engine cowls, propeller spinners, a revised tail gun position and the blanking plates for the nose and mid-upper turrets. The vac-formed pieces are for the new gun turrets.

The set also contains a large decal sheet and this allows you to make six versions. These versions are; •1. Do 24K-1 'X-10' of the Operational Training Unit, MLD, Morokrembangang



The resin and vac-formed components for the Do 24 conversion

(Surabaya, Java) in 1941. •2. Do 24K-1 'X-10' of GVT7, Dutch Navy Air Arm, Morokrembangang (Surabaya, Java) in 1942.



•5. Do 24T, 58•3 of Grupo 58, SAR Ejército del Aire Español based at Pollensa in 1963.
•6. Do 24T, 30S.52 of the French Aéronavale Flotille 30S based at Saint Mandrier in 1946. This is a fine conversion which will give a new lease of life to the Italeri kit. The inclusion of decals makes this package, as there is nothing worse than having a conversion and no colour schemes and markings to complete it in! Our thanks to Dekno for the review sample.

Inform	ation			
World	wide Er	nauirie	s:	-
				d'Astrúrie
	2a, 08			

•3. Do 24K-1 (previously 'X-9'), A49-4, DQ•G

of No.41 Squadron, RAAF based at Broome in 1943.

•4. Do 24T, 58•7 of Grupo 58, SAR Ejército del Aire Español based at Pollensa in 1960.

Tel/Fax: ++343415 2308 Email albert@dekno.com **UK Source:** Hannants (See AeroMaster advert)


Kazan Launch by SkyGrid



The vac-formed components

The names of Kazan and SkyGrid should be familiar to many, as we recall that this firm announced a number of products a few years ago. It has taken a while for the first product to be released but a sample of it has been passed directly to us by the manufacturer. instrument-panel coaming and each cockpit sidewall. Externally you get new wheel-well inserts, as well as the bulges on the fuselage sides near each well. An entire new vertical fin for the MiG-27 is included and you also have the splitter plates for the intakes. The chaff dispensers for the rear, upper fuselage are also included as well as the nose-wheel well inserts.

The vac-formed parts include an entirely new nose section, nose-wheel doors, cockpit floor, main undercarriage doors and two styles of laser range-finder



The resin components

ejection-seat harness, side console details, instrument panels complete with acetate backing films, rudder pedals, chaff dispenser frames, amour plates either side of the nose, canopy sills, HUD frame (including acetate lens) and a mass of antenna, blade aerials and pitots fitted to the nose of the MiG-23/7 series. The final parts of this set are the decals and these are supplied as rub-down transfers of extremely high quality. They offer markings for the following four machines: 1. MiG-23BN, 'Black 9862', 28th Fighterbomber Squadron of the Czecholovakian Air Force based at Caslav AB in March 1991. This machine has a sharksmouth • 2. MiG-23BN, 'Black 9139', No.28th Fighter-bomber Squadron of the Czech Republic Air Force in 1993. This machine

has artwork on the nose
3. MiG-23BN, 'Black 22' of the Cuban Air Force based at either Guines or Santa Clara Air Bases in 1991.
4. MiG-27K, 'Red 18', 116th Fighterbomber Regiment, 105th Fighter-bomber Division, Soviet Air Force based at Brand in East Germany. This set is completed with a comprehensive instruction booklet, as well as a colour 'hints' guide.

Overall this is a stunning first product from SkyGrid and it bodes well for the future.




Subject: MiG-23BN/BM/BK & MiG-27D/M/K

Scale: 1/48th Item: EK001A Type: Update and Conversion Set Designed for: Esci, AMT/Ertl or Hobbycraft Kits

Parts: 45 Resin, 10 Vac-form Plastic, 2 Vacform Clear, 88 Etched Brass, Plastic Card Stock, Acetate Film and Rub-Down Transfers

Price: \$29.99

This is a very involved set which allows you to make a number of attack MiG-23/27s variants. The main resin components include the KM-1M ejection seat, cockpit details, rear bulkhead, the



The etched brass fret

bulges. The clear vac-form parts are two sets of canopies and these are already formed in two parts, so you do not run the risk of damaging them when you separate the sections.

The etched parts include the

The rub-down transfers


Our thanks to SkyGrid for the review samples.

Information

Worldwide Enquiries: SkyGrid, 34 Irvin Street, Kitchener, Ontario, Canada, N2H 1K8 Tel: 519 741 0093 Fax: 519 579 4130 Email: skygrid@golden.net

Gaso Line Figures

Subject: Bomb Loaders, USAAF Scale: 1/48th Type: 2x Figures



Subject: Mechanic Figure, USAAF

Scale: 1/48th Type: Figure

Designed for: N/A

Parts: 3 Resin, Metal rod and wire

Price: £3.00

This figure is depicted sweeping the floor and it comprises the main body with separate arms. The broom is supplied as a metal rod for the handle and a length of plastic encased wire for the head. To make up the head of the broom you will have to remove the wire core from the plastic cover and then cut and attach them to the rod handle.

The quality of the cast components is



Mechanic Figure, USAAF

excellent and such that they are as good, if not better, than existing injection moulded figures.

Designed for: N/A Parts: 6 Resin

Price: £3.00

This set is described as 'bomb loaders' and I was surprised to find that one of the figures is identical to the figure reviewed above (with the 'broom'!). You therefore have one figure standing with his hands in front of him and a cigarette in his mouth. The other is hunched forward and, I suspect, is depicted pushing a bomb trolley. Once again the quality and detail in these figures are excellent and your only problem with them will be in ensuring that your painting is good enough!

Our thanks to Parabellum for the review samples

Bomb Loaders, USAAF

Information

Worldwide Enquiries: Gaso Line, P.L.C.I.E, 8, rue Baulant, 75012 Paris, France. Tel: 01 43 41 09 71 Fax: 01 43 41 55 70 UK Source: Parabellum (See Advertisers Index)

Accessories


Bombs from 12 Squared

Subject: Fat Man Mk 4 Scale: 1/72nd Type: Accessory Designed for: N/A

Parts: 26 Limited Run Injection Moulded Plastic

Price: \$10.50 (+\$2.50 P&P)

It is always difficult to determine when a product is a 'kit' or an 'accessory'. With these two new kits from American source 12 Squared we decided that they were the latter, as they can be added to existing kits.



29, but was designed for use in the B-36. This new little kit has recessed panel lines and although the 50,000lb bomb hoist used on the type is not included, a simple stand is. The parts are all well formed, although they will need cleaning up and with the B-36 once again available from Monogram, this would look good posed underneath it. Both of these kits come with


comprehensive instructions not only on the history of the type, but on assembly and painting of the model. A number of black and white photographs are also reproduced on the instructions to help you with the installation of the bombs in the various aircraft types.

New figures - Van's Scale Models



French Pilot (Standing) WWI

Subject: French Pilot (Standing), WWI



French Pilot (Seated) WWI

French Aircraft Mechanic

with a wooden toolbox in one hand and a pipe in the other. The set contains two styles of head; one with a civil style of flat cap and the other with the service issue cap. Although listed as being for the WWI era, that type is applicable for WWI right up to the 1940's, so it would also be applicable to early operations in France during WWII as well.

The Fat Man Mk 4

The first example is the atomic bomb, 'Fat Man' in its Mk 4 version and it could be carried by the B-29, B-50, B-36, P2V and AJ-1. The bomb itself could not be easier, as it only comprises seven parts, but the set also includes the Mk VI trailer, so that you can pose the completed bomb on it.

Subject: T12 General Purpose 44,000lb bomb


Scale: 1/72nd Type: Accessory

Designed for: N/A

Parts: 19 Limited Run Injection Moulded Plastic

Price: \$9.50 (+\$2.50 P&P)

This is an awesome bomb, twice the size of the British 'Grand Slam'. The largest ever



The T-12 44,000lb GP bomb

As far as I am aware there is no UK source for this range, so they should be obtained directly from the manufacturer. Our thanks to Twelve Squared for the review samples.

Information

Scale: 1/48th Type: Figure Designed for: N/A Parts: 2 Resin

Price: \$3.50 (+\$1.50 P&P)

This figure depicted a French pilot of WWI. Because of the variation in uniforms etc worn by pilots at this time, this figure has been based on period pictures of Georges Guynemer and is depicted standing with his coat over his arm and a peaked cap on his head.

Subject: French Pilot (Seated), WWI Scale: 1/48th Type: Figure Designed for: N/A Parts: 2 Resin

Price: \$3.50 (+\$1.50 P&P)

This depicts a pilot, seated in his aircraft in full flying clothing. The figure is moulded to fit into the seat of the Dragon SPAD 13 and as such has the seat of his flying suit moulded to the contours of that type's seat.

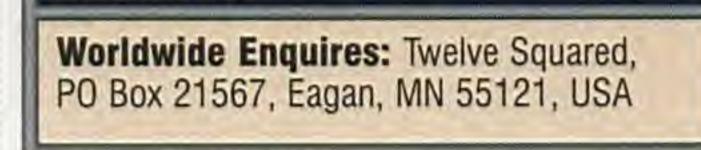
Subject: French Aircraft Mechanic (Standing), WWI Scale: 1/48th Type: Figure

Overall the quality of the resin components in each set is excellent, without any imperfections, and the facial features of each figure are very good indeed. Each comes with detailed instructions about the painting and finishing and I am sure will be of great interest to all modellers working within this era.

Our thanks to Van's Scale Models for the review samples.

Information **Worldwide Enquiries:** Van's Scale Models, 109W, Travis, Fredericksburg, TX 78624, USA

made, being 27' 8" long, which is 3' longer that the biggest (in size) nuclear bomb (the Mk 17/24). This weapon was tested in the B-




Designed for: N/A Parts: 4 Resin

Price: \$3.50 (+\$1.50 P&P)

This figure depicts a mechanic standing

New from TAC Scale Dynamics



Triple Ejector Rack (Item 32027)

Subject: Triple Ejector Rack

Scale: 1/32nd Item: 32027 Type: Accessory Designed for: N/A Parts: 24 Resin

Price: \$14.95


- other parts to add these pieces to them.
- Subject: Multiple Ejector Rack
- Scale: 1/32nd Item: 32028
- Type: Accessory Designed for: N/A

Parts: 23 Resin

Price: \$10.95

This set offers just one of the multiple racks and the main parts are the three sections of the rack itself (front, mid and rear sections). The rest of the parts include the sway braces, of which six are fitted to the aft section and six to the front. Once again these parts are on a large block and will need care to remove.

scale. The pod itself is made up of two pieces and the remaining parts are the pylon and the cannon barrel. The detail on the body of the pod is excellent and panel lines and vents have to be seen to be believed! The gun barrel is also excellent and this and the pylon will benefit from colour washes to




SUU-23 AA Gun Pod (Item 32029)



Martin Baker Mk 10 Ejection Seats (Item 32030)

these items will benefit from careful painting and colour washes to bring all the detail out. Overall these are stunning products. The resin and casting is excellent, with no sign of air bubbles etc. TAC Scale Dynamics have certainly established themselves as one of the best resin accessory manufacturers in this scale and I am sure that you would not be disappointed in any of their products you obtain and use. Our thanks to TAC Scale Dynamics for the review samples.

This set offers two of the triple racks carried by a number of current American aircraft types. The main components are the large sections of each rack, onto which go the pylons. Two styles of pylon are included and additional research will be needed to identify which is applicable to the type you are building. Six sway braces are required on each unit and my only reservation here is that these parts are mounted on quite large moulding blocks and are in themselves quite fragile. Getting them off the moulding block may be a problem, so be careful. The final items in the set are the revised nose contour for the racks carried by the F-16 and you will have to cut off the front of the



Multiple Ejector Rack (Item 32028)

Scale: 1/32nd It	em: 32029
Type: Accessory	Designed for: F-4 Phantom
Parts: 4 Resin	

This is a simple, but massive casting in this

bring out all the excellent detail. Subject: Martin Baker Mk 10 Ejection Seats Scale: 1/32nd Item: 32030 Type: Accessory Designed for: Panavia Tornado Parts: 4 Resin

Price: \$13.95

These are two excellent MB Mk 10 seats which you can use in the Revell kit of the Tornado. The level of detail on each is excellent and the harness and cushions are stunning. The seats even include all the ejector rail details at the back and the 'pan pipe' rocket packs at the base. The other two parts offered in the set are the firing handles which go between the pilots' legs on the front of the seat pan. Once again

Information

Worldwide Enquiries: TAC Scale Dynamics, PO Box 109, Framingham, MA 01704-0109, USA. Tel: 508 788 1960 Fax: 508 788 1952 **UK Source:** Bellrock Models Tel/Fax: 01292 474327





Aviation Collectables in Finest English Pewter

To celebrate the 80th Anniversary of the Royal Air Force, the 'Aviation Gift Collection' is proud to announce the launch of a new exclusive range of hand sculpted aviation collectables - traditionally crafted in finest English Pewter.

These unique designs form the foundation for a 'collectable series' which will be ongoing and available through future issues/ of the 'Aviation Gift Collection' direct mail order catalogues. All the aircraft are authentically made to exact scale. We begin the collection with the Bristol F2B Fighter and the Eurofighter 2000, appropriately spanning the 80 year spectrum. All aircraft are meticulously painted by hand and using air brush techniques. Each also has a 15mm deep wooden base. In addition to the aircraft, we are also introducing a range of 90mm pilot figures, the first in a collectible series is a 'diorama' depicting a 1918 pilot shaking hands with a test pilot of the present day.



Bristol F2B Fighter Product Code 430465 Price £29.00

To place your order call 01285 713456 quoting **SAM 098**

The figurines are mounted on a similar base to the aircraft. Finally, with an imaginative and symbolic gesture, on both 'dioramas' we have mounted a brass photo-etched plaque with the inscription 'THE TRADITION IS SAFE' - with your help and support, we are sure it is. Look out for new forthcoming models - The Vulcan, The Lightning, The Hawker Hunter and the Bristol Bulldog.

> Sizes Pilot Diorama - Height 90mm Aircraft - to scale 1:144

Accessories

The Latest Sets from PART

1/72nd Scale

Subject: Yak-1M Scale: 1/72nd Item: S72-048


Type: Update Set

Designed for: ZTS Plastyk Kit

Parts: 90 Etched Brass & Acetate Film

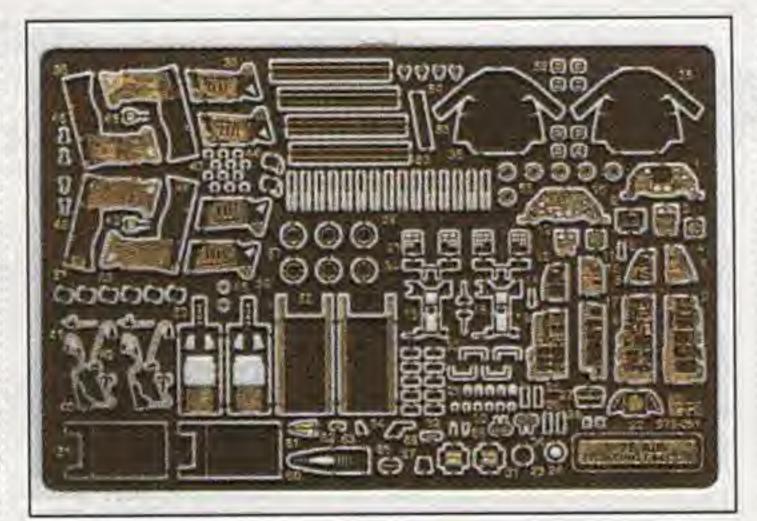
Price: £TBA

This set offers a completely new cockpit interior, made up of a new framework for the sidewalls and floor, instrument panel and acetate backing film and the seat and harness. There are also a number of details



S72-050: PZL P-37 Los (Interior)

Scale: 1/72nd	Item: S72-050
Type: Update S	et
Designed for: 2	TS Plastyk (Pantera) Kit
Parts: 115 Etcl	ned Brass & Acetate Film
Price: £TBA	
This is the int	terior for the Los kit ar

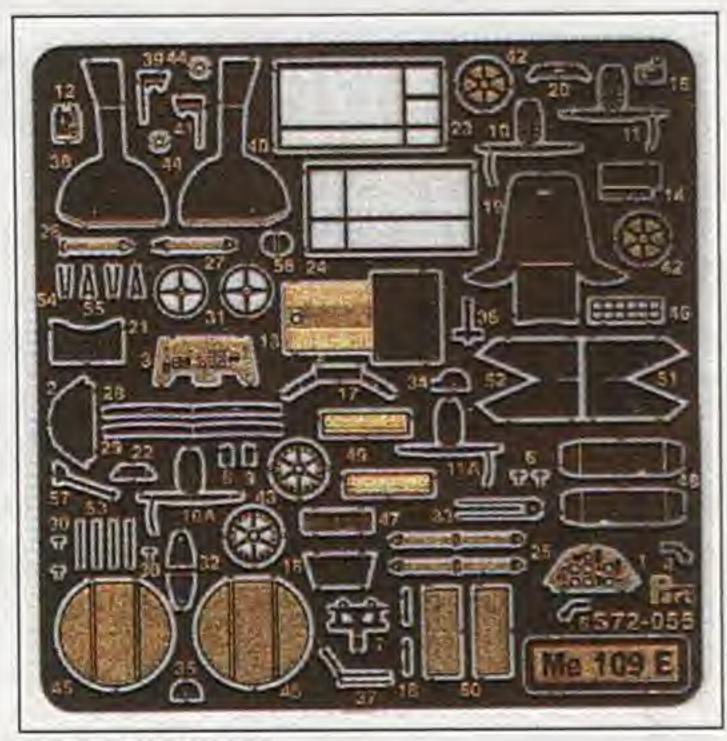


S72-051: F-16A/B

Subject: GD F-16C/D Scale: 1/72nd Item: S72-053 Type: Update Set Designed for: Italeri Kit Parts: 135 Etched Brass & Acetate Film

Price: £TBA

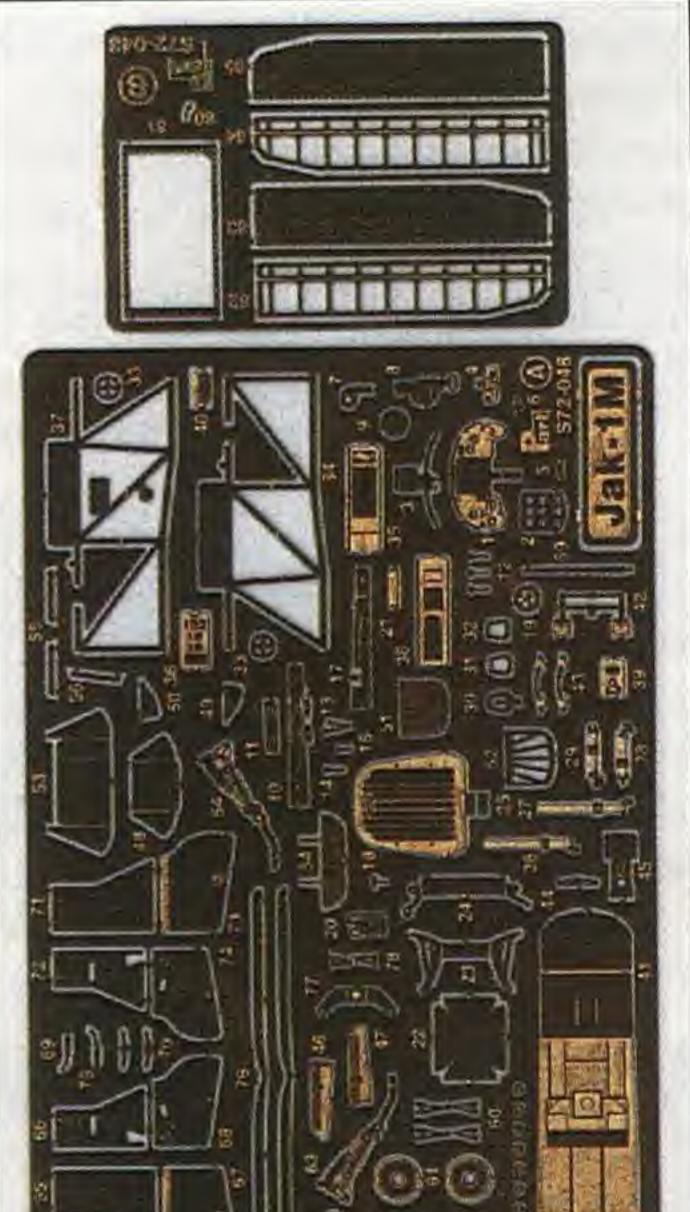
This set is identical in the details that it




S72-055: Bf 109E

Subject: Messerschmitt Bf 109E

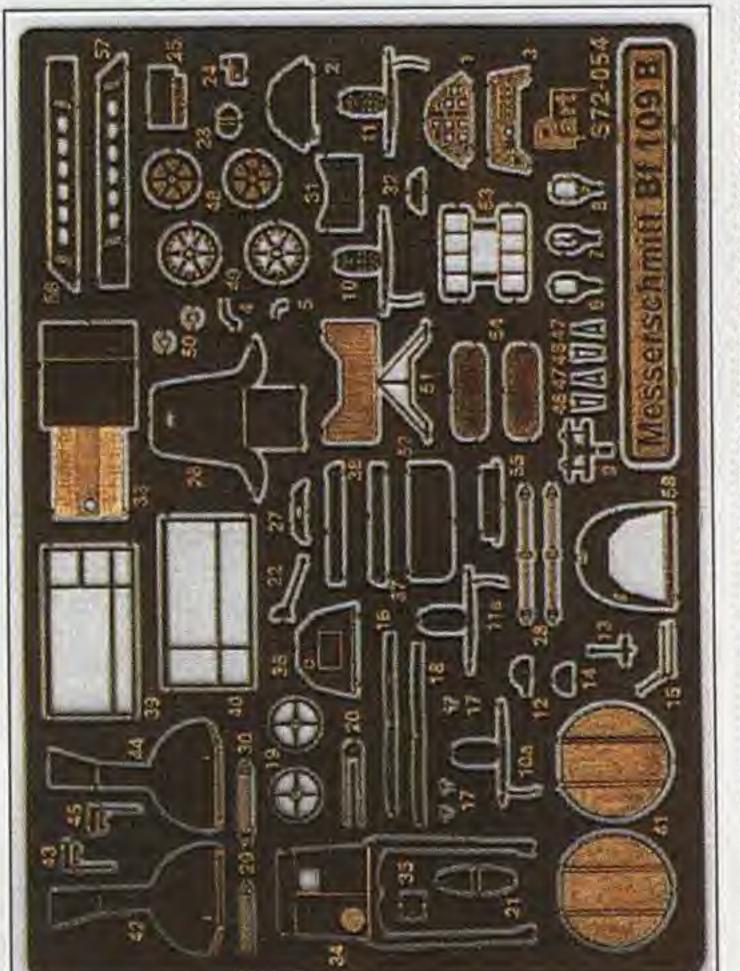
Scale: 1/72nd Item: S72-055



comprises a complete set of internal frameworks for the fuselage, into which goes the new instrument panel and acetate backing film, throttle quadrant, control yoke, floor and crew seats, gun ring and a mass of boxes and containers to go on the sidewalls.



offers to the F-16A/B set (S72-051) reviewed above, although this version has the different instrument panels associated with these types.



Type: Update Set Designed for: Academy Kit Parts: 74 Etched Brass & Acetate Film

Price: £TBA

This set offers the same level of details as the previous set, although it is revised to correctly represent the E series of the Bf 109.

1/48th Scale

- Subject: F-16A
- Scale: 1/48th Item: S48-028
- Type: Update Set Designed for: Hasegawa Kit
- Parts: 75 Etched Brass & Acetate Film


Price: **£TBA**

This set offers similar details to the 1/72nd scale sets reviewed earlier. The side consoles and instrument panel get new overlays and the instrument panel has an acetate backing film. A new HUD is included along with the rudder pedals and there is once again a series of details for the ACES ejection seat.



S72-048: Yak-1M

for the undercarriage units, with new doors, retraction jacks, wheel hubs and compression links. A new tailwheel leg and doors are also included along with the matrix for the ventral radiator and oil cooler. The final details are the aerial mast, canopy frame, gunsight and a complete set of separate flaps.



S72-049: PZL P-37 Los (Exterior)

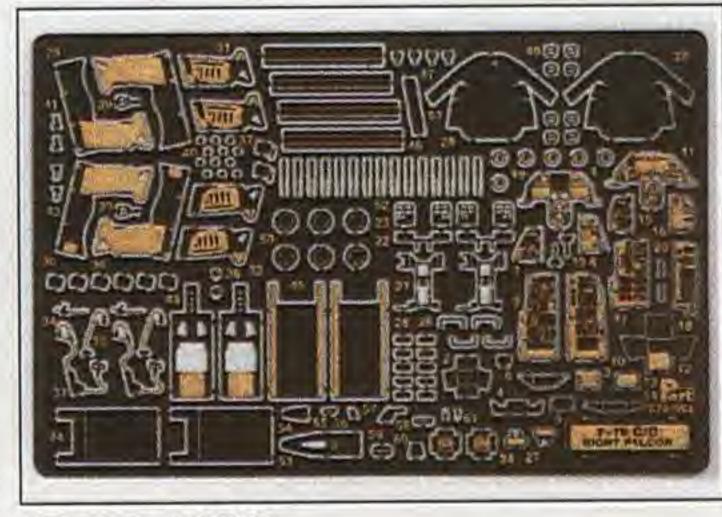
Subject: PZL P-37 'Los'

Scale: 1/72nd Item: S72-049

Parts: 135 Etched Brass & Acetate Film

Price: **£TBA**

This set comprises a completely new cockpit interior for the A and B versions of the F-16. Side consoles are included along with a new instrument panel with acetate backing film. The HUD is included as well as rudder pedals and details for each ejection seat. The final items in the set include the filler points and sway braces for the wing pylons and the muzzle plate for the cannon.




S72-053: F-16C/D

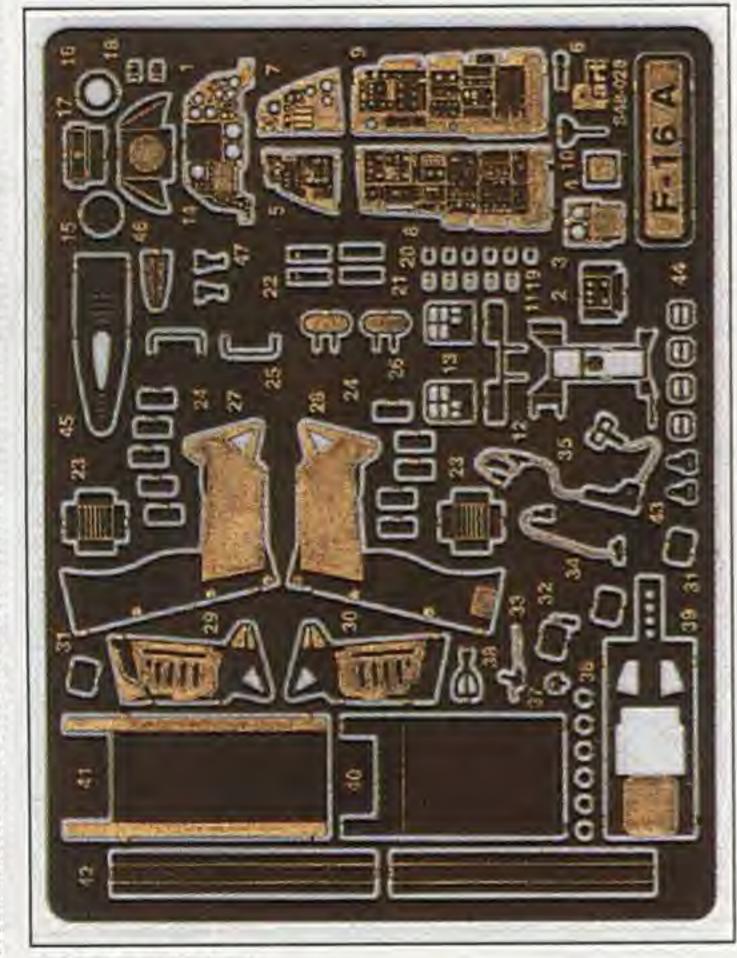
S72-054: Bf 109B

Subject: Messerschmitt Bf 109B Scale: 1/72nd Item: S72-054 Type: Update Set Designed for: Heller Kit Parts: 71 Etched Brass & Acetate Film

Price: **£TBA**

This set offers a complete new cockpit interior. New sidewalls, floor and rear bulkhead are included along with a new instrument panel with the acetate backing film. Also included are the rudder pedals, trim wheel, seat and harness, control column top and oxygen bottle container. The final details in this set offer the exhaust stack shrouds, oil cooler matrix, wheel hubs and undercarriage doors.





S48-028: F-16A

Seat belt harness are not included, but the buckles for each are, so you will have to make each up with tape or similar. The final items in the set are the canopy sill details, rear view mirrors and the machine gun port. Subject: F-16B Scale: 1/48th Item: S48-029 Type: Update Set Designed for: Hasegawa Kit Parts: 116 Etched Brass & Acetate Film Price: £TBA This set is similar to the previous example, although it includes side consoles and instrument panels for each crew position in the F-16B. The HUD and rudder pedals are included, along with the details for each ejection seat. As with the A series set, this one includes details for the canopy sill, the

Type: Update Set

Designed for: ZTS Plastyk (Pantera) Kit

Parts: 180 Etched Brass

Price: £TBA

This set is designed for the exterior of the ZTS kit and it comprises four sections of the flaps, with all the ribs. Also included are the oil matrix units, undercarriage doors, carburettor air intakes, undercarriage wheel well details and the walkways above the wing root fillets.

It is certain that making up the oil cooler units will tax even the best of you, with over 80 pieces incorporated in them!

Subject: GD F-16 Scale: 1/72nd Item: S72-052 Type: Update Set Designed for: Italeri Kit Parts: 50 Etched Brass

Price: **£TBA**

This is the exterior set for the F-16 and it contains details for the petal airbrakes, missile rails (wing tips), radome reinforcing plates, Sidewinder finlets, undercarriage mainwheel hubs and the compression linkage for the noseleg. The final item for the kit is the afterburner can which is supplied as the burner rings and a complete new liner for this area of the kit.

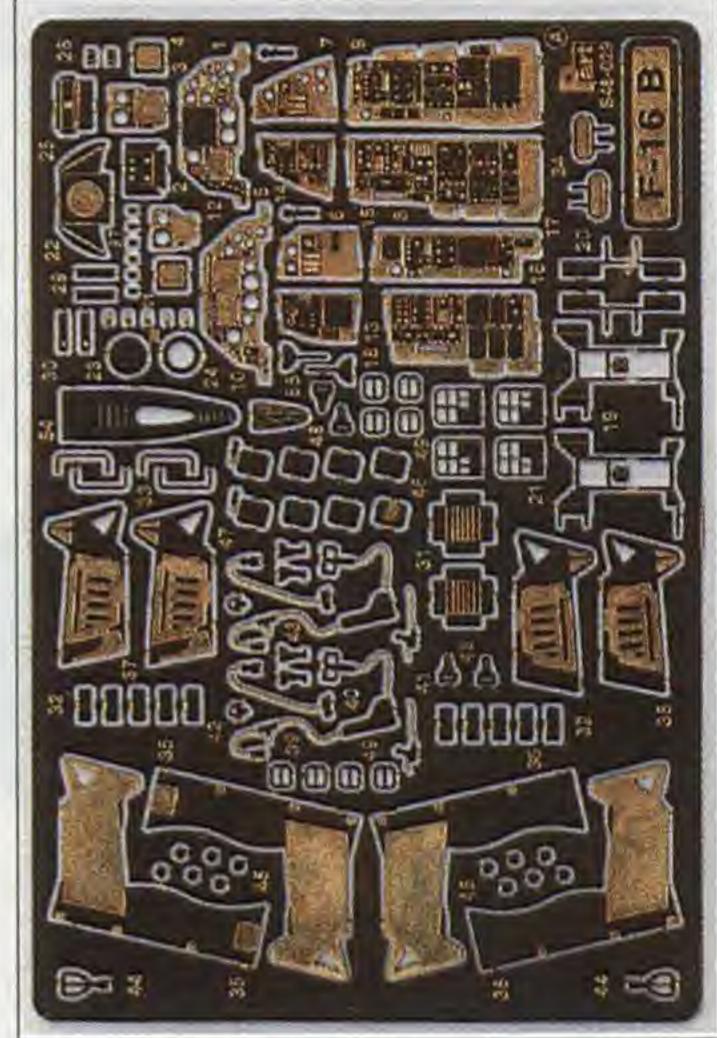
S72-056: SBD Dauntless Flaps

Subject: Douglas Dauntless Flaps Scale: 1/72nd Item: S72-056 Type: Update Set Designed for: Hasegawa Kit Parts: 138 Etched Brass

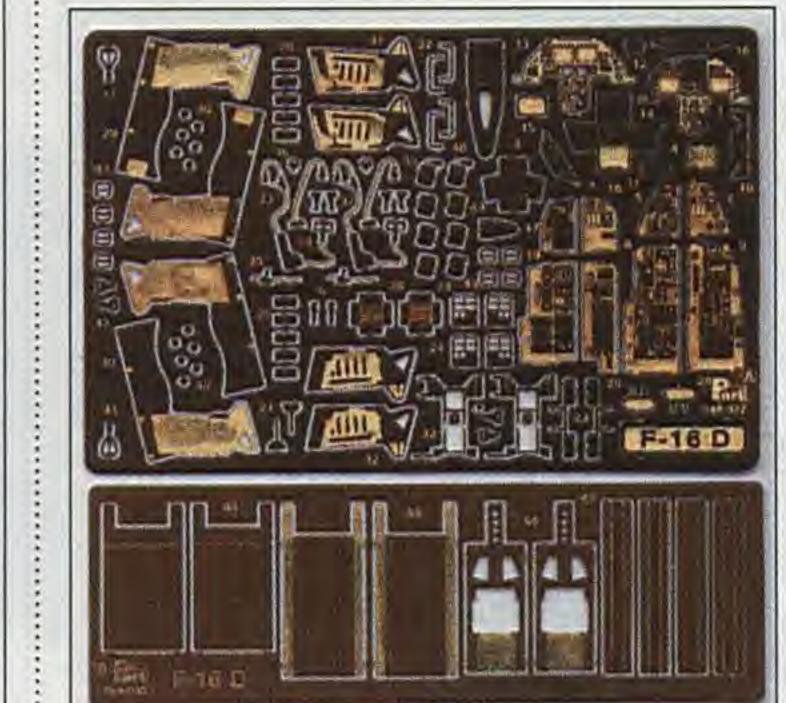
Price: £TBA

This set offers a complete set of perforated flaps/air brakes for the Dauntless and this also includes the actuating rods and ribs etc within each unit.

Accessories



with acetate backing film, rudder pedals, HUB and all those details for the ACES ejection seat. The final pieces are the machine-gun port, canopy sills and the rear-view mirrors for the canopy.



Lightning Updates from Aeroclub




decided that a nose weight was best achieved in the new Airfix kit by casting the radar bullet in metal. This product is a direct replacement for the kit part and it will ensure that the model sits on its undercarriage.



Lightning nose weight (V169)

S48-029: F-16B

rear view mirror and the machine-gun port.



S48-020: F-16A/B/C/D (Exterior)

Subject: F-16

Scale: 1/48th Item: S48-030

Type: Update Set Designed for: Hasegawa Kit Parts: 50 Etched Brass S48-032: F-16D


Subject: F-16D

Scale: 1/48th Item: S48-032

Type: Update Set Designed for: Hasegawa Kit Parts: 115 Etched Brass & Acetate Film

Price: £TBA

This set comprises two frets and they offer details for the cockpit interior in the form of side consoles, instrument panels and acetate backing film, HUD and rudder pedals. Once again the ACES ejection seats get a lot of new details and the final pieces included are the canopy sills, machine-gun port and the rear-view mirrors for the canopy.





Lightning cockpit and details (V166)

Subject: Lightning cockpit and details Scale: 1/48th Item: V166 Type: Update Designed for: Airfix kits Parts: 10 White Metal

Price: £3.85

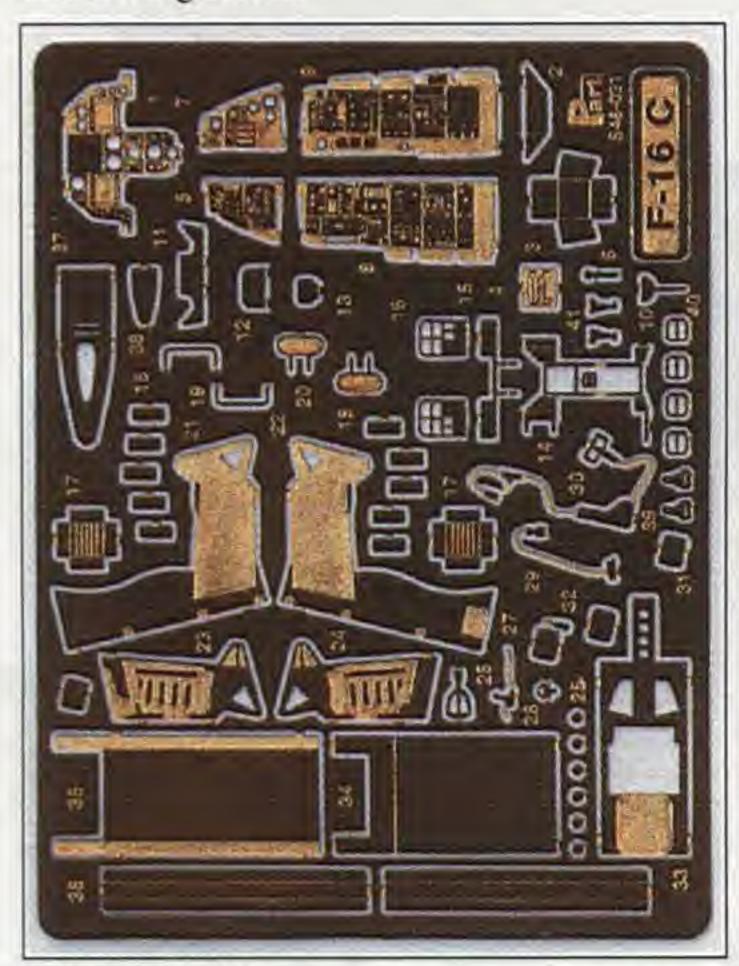
This set comprises the new metal tub for the cockpit of the Airfix Lightning. Detail in this tub is confined to the two sidewalls and to it are added the new instrument panel (two are included; one each for the early and late variants). There is also a new upper decking for behind the seat and moulded to this are the canopy sills. The final items include the coaming for above the instrument panel, the control column, canopy rams, canopy details and an air scoop.

Subject: Martin Baker Mk 4BS Ejection Seat Scale: 1/48th Item: EJ404 Type: Update Designed for: Airfix Lightning kits Parts: 2 White Metal Price: £1.60 This is a revised version of the original Mk 4BS seat and it has been updated due to the issue of the Lightning kit by Airfix. The seat comprises the main seat unit and a separate ejector rail and headrest unit. The seat does not include moulded-on seat harness, but many modellers would prefer to add their own anyway, so it's no real problem. If you are going to add all the other accessories to the Airfix kit, you might as well include this ejection seat as well.



Price: £TBA

This set is similar to the 1/72nd scale exterior set for the F-16 and it offers the petal air brakes, missile rails (wing tip), fins and finlets for the AIM 9L missiles and details for the main and nose wheel hubs. The blade antenna are included along with the static wicks for the wings and tail and the sway braces and filler points for the underwing stores.



S48-033: SBD Dauntless Flaps

Subject: Douglas Dauntless Flaps

Scale: 1/48th Item: S48-033

Type: Update Set Designed for: Hasegawa Kit

Parts: 106 Etched Brass

Price: £TBA

This set is basically scaled-up from the 1/72nd scale version and what you get is a complete set of perforated flaps/dive brakes for the Dauntless. Each unit contains all the ribs as well as the actuating rods and linkage, although I suspect they will be quite complex to construct! Overall these new sets from PART are of excellent quality and they offer a mass of details for popular types. Each set is highly recommended. Our thanks to PART (Jadar-Model) for the review samples



Lightning undercarriage legs and jacks (V167)

Subject: Lightning undercarriage legs and jacks Scale: 1/48th Item: V167 Type: Update Designed for: Airfix kits Parts: 12 White Metal

Price: £2.90



Martin Baker Mk 4BS Ejection Seat (EJ404)

Subject: Lightning canopy Scale: 1/48th Item: C072 Type: Update Designed for: Airfix kits Parts: 1 Vac-formed Clear Price: £1.00

This new canopy is designed as a direct replacement for the Airfix kit part and is made from a brand new mould. The clarity of this part is excellent and I am sure that it will enhance the model when installed, especially if you have updated the cockpit interior etc.

a provide and the provide and the second s

S48-031: F-16C

Subject: F-16C

Scale: 1/48th Item: S48-031

Type: Update Set Designed for: Hasegawa Kit Parts: 64 Etched Brass & Acetate Film

Price: £TBA

This set is similar to the A and B series sets, although the instrument panel is revised to reflect the style used in this version. Details include new side consoles, instrument panel

Information

Worldwide Enquiries: Jadar-Model s.c. 00-108 Warszawa, ul. Zielna 8, Poland. Tel: 0-22 620 25 80 Fax: 0-22 671 46 21 UK Source: Swan Model Engineering Ltd (See Advertisers Index)

Because of the weight needed to balance the Airfix Lightning kit, and the metal cockpit interior, nose weight and nose ring offered from this source, Aeroclob decided that a new metal undercarriage was a 'must'. The main components are the oleos for the main and nose gear to which are added the retraction rams and the compression links (main gear only).

Subject: Lightning nose weight Scale: 1/48th Item: V169

Type: Update Designed for: Airfix kits Parts: 1 White Metal

Price: £1.10

As I have already touched on, Aeroclub

ا معالية المالية العراقة على من المالية من من المالية العراقة المالية المركزة المركزة المركزة المركزة المركزة ا المركزة المراجع المالية العراقة العراقة المالية (معالية العراقة المركزة المركزة المركزة المركزة المركزة المركزة المركزة المراجع المركزة المركزة

Lightning canopy (C072)


Overall, if you want to update your Airfix kit then you can't go wrong with these accessories. Also included, but not reviewed here (as Aeroclub had sold out!) is the new metal nose ring, item V168). Our thanks to Aeroclub for the review samples.

Information Worldwide Enquires: Aeroclub (see Advertiser's Index)

BINDERS & SUBSCRIPTIONS

Available to all readers, strong, robust 'Cordex' binders to hold 12 issues of Scale Aviation Modeller International. The binders use a bonded nylon cord,

allowing easy insertion and removal of your magazines, holding them firmly in place, without damaging them. The binder is green, and carries the SAM logo embossed in gold leaf.





AVIATION Modeller

BINDER & SUBSCRIPTION HOTLINES Telephone: (44) 0 1234 216016 e.mail: dmzee@kbnet.co.uk

When using e.mail, please leave your name and address and your credit card details along with your order.

NEEDSYO If you are interested in distributing Scale Aviation Modeller International, Telephone: (44) 0 1234 216016


BACK ISSUES We have the following issues available:

Just

.95 each (incl. p&p)





















Vol 3 : Issue 12



Vol 4 : Issue 1

Vol 4 : Issue 2



AVAILABLE AT £2.60 INC P&P (UK), £4.00 OVERSEAS.



SAM Publications 24 Grove Place, Bedford **United Kingdom MK40 3JJ**

SUBSCRIPTIONS (Cheque, Credit/Debit Card for 12 Issues)

Mr/Mrs/Ms Initial Surname Address	 Please start my subscription from the next available issue. I am an existing subscriber so please extend my current subscription. 		
Postcode	\Box I am an existing subseribler so predoc enternary curve and any curve an		
Daytime tel. no.	I enclose a Sterling cheque made payable to SAM Publications		
BINDERS (Cheque, Credit/Debit Card) Please send me binder(s) at £7.95 each (incl. p&p) Please allow 28 days for delivery.	Please charge my Visa Access/Mastercard		
BACK ISSUES (Cheque, Credit/Debit Card)	Expiry date		
Please send me back issues as ticked above. Available at £2.60 inc p&p (UK), £4.00 Overseas	SignedToday's date		

American Subscriptions from: WISE OWL WORLDWIDE PUBLICATIONS, 4314 W, 238th St, Torrance, CA 90505, USA. Telephone: 310-375-6258 Fax: 310-375-0548 9am-9pm Pacific time, seven days a week - VISA/Mastercard accepted., Air \$72.00, Surface \$56.00 • American shops and trade may obtain copies from Kalmbach Publications



Instrument Faces from Precision Replicas

The new name of Precision Replicas from Australia has produced some scale instrument faces in a number of scales, and samples of two of them have made their way to us directly from the manufacturer. The sets we have are in 1/48th and 1/32nd scales and they deal with WWII era Luftwaffe subjects. Each sheet of images is printed on stout card and they comprise the following types:

AFN 2 Indicator Airspeed Indicator (two styles) External Temperature Gauge Altimeter Artificial Horizon Auto-pilot Switch Auto-pilot Boost Gauges (x2) Clock Cannon Ammunition Indicator Coolant Temperature Gauge (x2) Fuel Gauge Oxygen Regulator Oxygen Pressure Oxygen Gauge



Bomb Activation Switch placard Two complete sets of the above dials are included with each set. Application of these dials is achieved by simply affixing the dial, once cut out, to the back of an etched instrument panel, or a drilled version of the kit's instrument panel.

This is certainly a good idea and in these bigger scales they are certainly well worth having. If you do not go a bundle on using an etched panel with an acetate backing film, then these new sheets will do the job for you. Overall I am sure that this product will be of great use to a number of modellers and I hope that the manufacturer will increase the number of sheets per set, as well as covering a number of other subjects in due course. The subject matter is also available in 1/24th scale and they retail for \$5.00 (1/48th), \$6.00 (1/32nd) and \$7.00 (1/24th) each plus postage. Our thanks to Precision Replicas for the review samples.

Information

Worldwide Enquiries: Precision Replicas, 60 Deviation Road, Penguin TAS, Australia 7316 Tel/Fax: +(61) +(03) 6437 1697



Direction Finder Rate of Climb Indicator Repeater Compass RPM Indicator (x2) Undercarriage Gear Position Indicator Flap Position and Cabin Heating warning placards

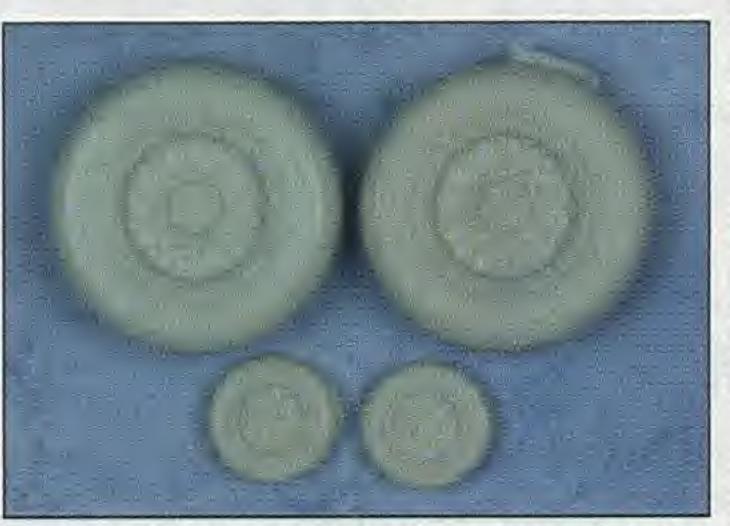
Cant Z.1007Bis update



parts consist of new engine nacelles, cowl gills and engine units. The intakes on the top of the engines are also included, as well as 'weighted' main wheels.

The resin castings are excellent without

New from Invicta



There are the new wheels for the Academy F-111 kit

Subject: F-111A/E/F Wheels


Scale: 1/48th Type: Update

Designed for: Academy kit Parts: Resin 4

Price: £3.95

Invicta have released this set of main and nosewheels for the Academy F-111 kit. The

the Academy F-111 kit. The resin parts are well cast with excellent detail. The main tub comprises the floor unit with sidewalls etc onto which is added the rear bulkhead and a new instrument panel. A new coaming above the instrument panel is included, as well as two control columns and sidewall detail. The package is completed with two excellent resin ejection seats.



The new cockpit interior for the Academy F-111

The resin components for the Cant Z.1007Bis

Subject: Cant Z.1007Bis Scale: 1/72nd Type: Update Designed for: Supermodel kit Parts: Resin 20

Price: £16.00

This set allows you to update the Supermodel kit of the Z.1007. The resin any imperfections and I am sure that modellers with a love for the subject will be very pleased to be able to upgrade the old Supermodel kit and Italian Wings should be commended for covering these subjects. Our thanks to Mister Kit for the review sample. resin components are highly detailed in comparison to the Academy kit parts, although they are not 'weighted', as is the 'norm' of late. The mainwheels include excellent hub details as well as the disc-brake units at the back of each.

Subject: F-111A/E/F Cockpit Scale: 1/48th Type: Update Designed for: Academy kit Parts: Resin 13 Price: £12.95 This is a completely new cockpit interior for Overall these products are of excellent quality and I am sure that they will enhance the Academy kit when installed. Our thanks to Invicta for the review samples.

Information

Worldwide Enquiries: Invicta Model Accessories, 55 West Street, Sittingbourne, Kent. ME10 1AN Tel/Fax: 01795 472815

American 'Buzz Bomb' from Pacific Monograph

Worldwide Enquiries:

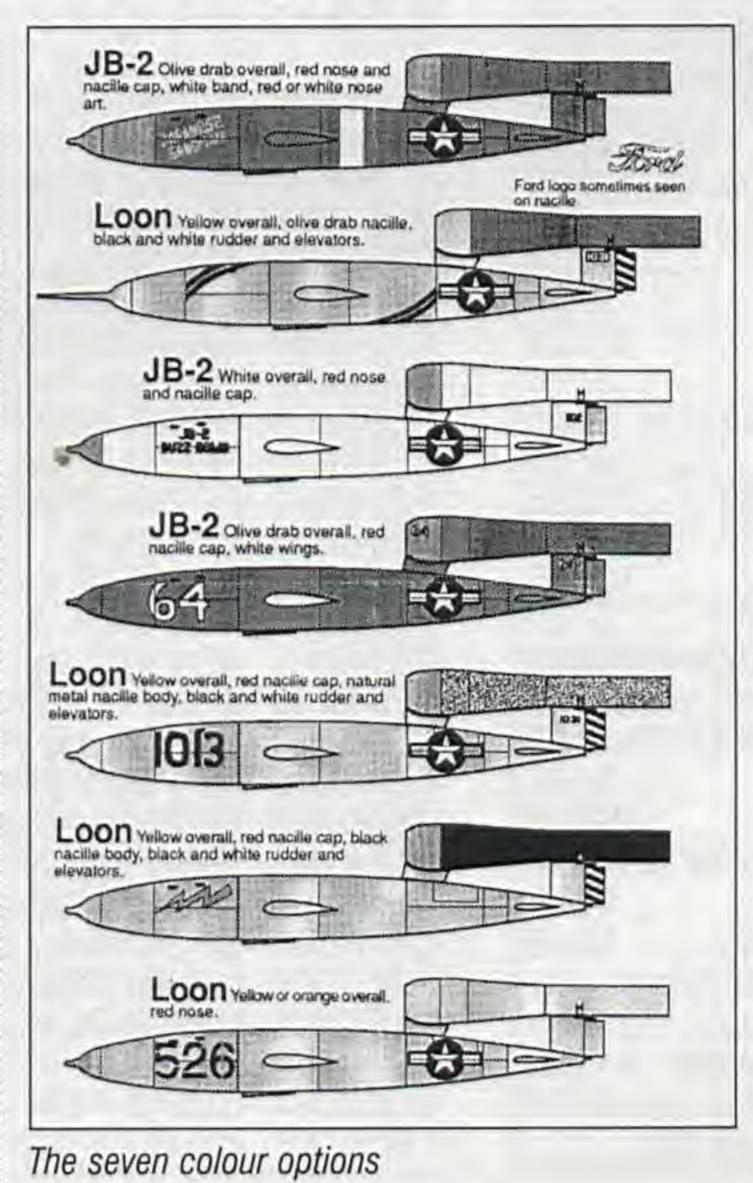
Tel/Fax: 0039 (0)2-8243791


Mister Kit (See advertisers Index)

Information



The remainder of the details are supplied as etched brass and these include the catapult pick-up point, access cover on the port side of the rear body of the bomb, rudder actuator horn, pulse ramjet mounting bracket, pitot tube, generator propeller and the injector block from the ramjet intake. To complement this the manufacturer has also included three little decal sheets, which allow you to finish your model as one of three JB-2's or four Loons. Note that when you are making the Loon, one of them has a pitot out of the nose cone, not the





The decal sheet

the second secon

The resin components

Subject: JB-2 'Loon' (Fi 103 V-1) Scale: 1/48th Item: 148.2.3103 Type: Accessory Designed for: N/A Parts: 4 Resin, 9 Etched, Metal Tube & Decals

Price: \$TBA

Once again, this product is between the 'kit' and 'accessory' range, so we will review it here as the latter. The main components are in resin and they comprise the body of the bomb, the wings, tailplanes and the forward section of the pulse ramjet motor. The aft section of the motor is made up from the length of copper tube included with the kit.



The etched brass fret

generator propeller as usually fitted and you will have to modify the kit to achieve this.

Overall the quality of the resin and etched parts is very good and the inclusion of the decal options makes this product far more 'buildable'.

Our thanks to Pacific Monograph for the review sample.

Information

Worldwide Enquiries: Pacific Monograph, 1124 Kahili Street, Kailua, HI 96734, USA

AVIA IMPORTS USA

PO Box 99, Cary, NC 27512 Telephone: (919) 233-0212 Facsimilie: (919) 469-0212 e-mail: aviausa@aol.com

AZUR kits		Cockpit Detail\$13.95	CED72008	Sea Kings (RN, Nowegian, USN, RCan) \$6.98
AZ7202 Breda Ba-65\$13.95	CEC48103	A-1H Skyraider Vietnam War		Su Flankers\$6.98
Z7203 Latécoère 298 Seaplane\$16.95		Cockpit Detail\$14.95		F-4C/Ds & RF-4Cs\$6.98
AZ7204 Loire 130 Flying Boat\$16.95			CED72016	F-4Cs & RF-4Cs\$6.98
LILOT LONG TOO HIJING DOULTING DOULTING	CEC48104	U-2R/S/TR-1A Senior Span/Spear\$18.95	CED72017	MiG-15 (Soviet, NKorean, Egyptian,
BELCHER BITS conversion sets & accessories		U-2R/S/TR-1A ASARS II Nose Con\$12.95		Chinese)\$6.98
B4801 Sea King Sponsons & Radome\$8.99		F7F White Metal Nose Gear Strut \$4.95	CED72018	MiG-15(Sov,Cuba,Czech,China,
3B4802 Sea King Sonobuoy/Flare Chutes\$5.59		Beaufighter Mk I/VI/X/21 replacement		Alban, Syria)\$6.98
3B4803 CH124A Gulf War Mods\$6.99	OLONOTIO	"Hedgehog" Exhausts\$3.95	CED72019	MiG-15 Korean War Aces\$6.98
\$20.00 \$20.00 \$20.00	CEC48114	Beaufighter Mk I/VI/X/21 replacement		F-4D/RF-4Cs Post War/Foreign 0\$6.98
3B4804 RCN Avengers	01040114	Hercules Engines\$22.95		Su-22s(EGerAF,2EGerN, 2Libyan)\$6.98
3B4805 PBY-5/5A Corrected Tail\$14.69	CEC/18115	NEW Hawker Hunter Super		12 Su-22s\$6.98
3B4806 PBY-2/3/4 Conversion	02040113	Detailed Cockpit\$12.95		F-86Fs #\$6.98
BB4807 PBY-6A Conversion	00040116			F-86Fs (USAF Skyblazers Aeroba)\$6.98
3B4808 Bell 412/CH-146 Griffon Conversion\$14.69		TBF-1/TBM-1 (Accurate)\$8.95		F-86Fs (RNoAF,NChAF,ItAF,PakAF)\$6.98
3B4809 RAF Cookies (2000 & 4000 lb HC Bombs\$10.49		NEW BAe Lightning Cockpit (Airfix)\$13.95	and the second sec	
BB4810 RAF Super Cookies (8000 & 12000 lb)\$10.49	GEG/200/	Fiat G.50 Cockpit & Cowl Set (Airfix) \$11.95	the second se	Su-27 Flanker (UkrAF IAT '96)\$6.98
3B4811 RAF 1500lb Mine & 250lb Depth Charges \$10.49				P-38H/J/L(MChri,ScrmnKd,HAngel, 23Skid) \$6.9
3B7201 CH124 Gulf War Mods\$6.99		DGE DECALS		P-39s #1\$6.9
		Israeli F-4s/RF-4s; Double She\$13.50		Luftwaffe Late War Fighter Codes (Brown)\$5.0
BELCHER BITS decals		Israeli F-15A/B/C/D\$7.98		Fw190A-D Natnl Insignia (Scale Color) \$5.0
BBD4801 Canadian Naval Helicopters\$5.25	CED32003	F-4C/D & RF-4Cs #1; Double Sheet \$13.50		Luftwaffe Late War Fighter Codes (Blue) .\$5.0
BBD4802 RCAF/CAF Helicopters\$5.25	CED32004	F-4Cs/RF-4Cs #2\$7.98	CED72040	Swiss Bf 109s w/13 109Ds,109Es, 109G-6s \$6.9
	CED32005	F-4D/RF-4Cs Post War & Foreign\$7.98	CED72041	F-4F Phantom Special #1\$7.9
BELCHER BITS complete kit		F-104 Tiger Special\$10.98	CED72042	Starfighter Special #1: Italia\$7.9
BBK4802 Sikorsky H03S (S-51) Kit\$49.99		Su24 Fencer (2 Russia, 2 Ukraine,	CED72043	Hunters Pt 1\$6.9
		Iraq, Syria)\$7.98	CED72044	Hunters Pt 2\$6.9
COOPER DETAILS resin detail sets	CED48002	MiG-29 Fulcrum (Poland, 2 India, Iran) \$6.98		Bf 110G-2/4 Pt 1\$7.9
CD4801 Griffon Spitfire 5-Blade Prop\$5.00		MiG-29 Fulcrum (Russia, India, Cuba,		Bf 110G-2/4 Pt 2\$7.9
CD4802 Hawker Sea Fury Detail Kit\$19.95				Luftwaffe Special #1\$6.9
CD4002 Drott & Whitney D 2000 Dbl Wacn \$2.50	CED/1800/	Israeli F-4s/RF-4s; Double Sheet\$13.50	CED72048	EF-111A Nose Art Special\$6.9
CD4803 Pratt & Whitney R-2800 Dbl. Wasp\$3.50		Israeli F-15A/B/C/D\$7.98	CED72049	Luftwaffe Bf 109F/G/K Spinner Spirals \$4.5
CD4804 Pratt & Whitney R-1340 Wasp\$3.50				Luftwaffe Fw190A-D Spinner Spi\$4.5
CD4805 Bf 109F-G Detail Kit1\$13.95		Sea Kings		Fw 190D-9 of JG301 (Advanced Research)\$5.9
CD4807 WWII Aircraft Seats\$5.00		Su-27 Flankers		
CD4810 Spitfire Mk I-V Cockpit Detail Kit\$16.95		F-4C/D & RF-4Cs #1 (Mich ANG)\$7.98		Me262A/B of III.EJG(1/KG(J)54 & unknwn\$7.9
CD4811 Spitfire Mk Vb Upgrade\$8.95		F-4Cs/RF-4Cs #2\$7.98		Me 262 Natni Insignia (Scale Color)\$6.0
CD4814 Spitfire Mk 22 Upgrade Kit\$10.95		MiG-15 USSR, N Korea, Egypt, China\$7.98		JG 7 Special (Me 262As & Bf 1\$6.9
CD7202 Spitfire Cockpit Detail Kit\$10.95	CED48016	MiG-15 Soviet, Cuban, Czech, Chinese,		Russian B-25D/J\$6.9
CD7205 WWII a/c Seats w/Belts\$5.00		Albanian, Syria\$7.98		Bf 109E/G Nose Art Special\$6.9
CD7208 Pratt & Whitney R-2800 Dbl. Wasp\$4.50	CED48017	MiG-15 Korean War Aces\$7.98		Beaufighters #1\$6.9
	CED48018	F-4D/RF-4Cs, NY ANG, ROKAF, Iran, Spain .\$7.98		Beaufighters #2\$6.9
CUTTING EDGE resin conversion kits	CED48019	4Su-22s, E Ger AF, 2 EG Navy, Libyan AF \$7.98	CED72059	Beaufighters #3\$6.9
CEC32004 Martin-Baker H5 Eject Seats:		12 Su-22s\$7.98	CED72068	Luftwaffe Reconnaissance Fighters\$6.9
F-4's/RF-4s pre '71\$14.95	CED48021	F-86Fs #1:Yugoslv,Portuguese,RAF,RSaudi .\$7.98		P-38J/L Nose Art #\$6.9
CEC32027 Oxygen Hose\$8.95		F-86F Skyblazers\$7.98		Fw190A/D\$6.9
	CED48023	F-86F; Norway, China, Italy, Pakistan \$7.98	CED72071	Fw190A-8 (Advanced Research)\$5.9
CEC48001 MH-53J Pave Low Weapons\$15.95	01040020			Df 100C/V \$6.0

BBD4801	Canadian Naval Helicopters	\$5.25
		\$5.25

BBK4802 Sikorsky H03S (S-51) Kit\$49

J	CD4801	Griffon Spitfire 5-Blade Prop	\$5.00
	CD4802	Hawker Sea Fury Detail Kit	\$19.95
5	CD4803	Pratt & Whitney R-2800 Dbl. Wasp	\$3.50
	CD4804	Pratt & Whitney R-1340 Wasp	\$3.50
1	CD4805	Bf 109F-G Detail Kit1	\$13.95
	CD4807	WWII Aircraft Seats	\$5.00
		Spitfire Mk I-V Cockpit Detail Kit	
	CD4811	Spitfire Mk Vb Upgrade	\$8.95
	CD4814	Spitfire Mk 22 Upgrade Kit	\$10.95
		Spitfire Cockpit Detail Kit	
1	CD7205	WWII a/c Seats w/Belts	\$5.00
		Pratt & Whitney R-2800 Dbl. Wasp	

CEC32004	Martin-Baker H5 Eject Seats:	
	F-4's/RF-4s pre '71\$14	1.9
CEC32027	Oxygen Hose\$8	3.9
	MH-53 Pave Low Weapons	

CED72026 Su-27 Flanker (UKrAF IAT 96)	
CED72035 P-39s #1\$6.98 CED72037 Luftwaffe Late War Fighter Codes (Brown)\$5.00	
CED72038 Fw190A-D Natnl Insignia (Scale Color) \$5.00 CED72039 Luftwaffe Late War Fighter Codes (Blue) .\$5.00	
CED72040 Swiss Bf 109s w/13 109Ds,109Es, 109G-6s \$6.98 CED72041 F-4F Phantom Special #1\$7.98	Ì
CED72042 Starfighter Special #1: Italia\$7.98 CED72043 Hunters Pt 1\$6.98	
CED72044 Hunters Pt 2\$6.98 CED72045 Bf 110G-2/4 Pt 1\$7.98	
CED72046 Bf 110G-2/4 Pt 2\$7.98 CED72047 Luftwaffe Special #1\$6.98	
CED72048 EF-111A Nose Art Special	
CED72050 Luftwaffe Fw190A-D Spinner Spi\$4.50	
CED72052 Me262A/B of III.EJG(1/KG(J)54 & unknwn\$7.98	
CED72053 Me 262 Natnl Insignia (Scale Color)\$6.00 CED72054 JG 7 Special (Me 262As & Bf 1\$6.98	
CED72055 Russian B-25D/J\$6.98 CED72056 Bf 109E/G Nose Art Special\$6.98	
CED72057 Beaufighters #1\$6.98 CED72058 Beaufighters #2\$6.98	
CED72059 Beaufighters #3\$6.98 CED72068 Luftwaffe Reconnaissance Fighters\$6.98	
CED72069 P-38J/L Nose Art #\$6.98	
CED72071 Fw190A-8 (Advanced Research)\$5.98	
CED72074 Bf 109G/K\$6.98 CED72075 BAC Lightning (F.1/2/2A/3/6)\$6.98	
CED72076 BAC Lightning (F.1/1A/3/6)\$6.98 CED72077 BAC Lightning (F.1A/3/6/53)\$6.98	
HAWKEYE DESIGNS Resin Cockpit, Conversion & Detail Sets	
HD101 A6M3/5 Zero Cockpit Set (1:72)\$9.95 HD102 Generic Cockpit Detail Set (1:72)\$11.95	
HD103 Bf 109G Cockpit Interior (1:72)\$10.95 HD104 P-51B/C Cockpit Interior (1:72)\$9.95	
HD105 Bf 109F/G Corrected Tail Set (1:72)\$6.95	
HD106 Bf 109G-14 Tall Tail Set (1:72)\$6.95 HD107 Bf 109G Misc. Detail Set (1:72)\$5.95	
HD108 Bf 109G Wheel Set (1:72)\$7.95 HD109 Bf 110G Cockpit Detail Set (1:72)\$14.95	
HD110 Bf 110G-4/R-8 "Schrage-Musik" 1:72)\$5.95 HD111 Bf 109E Cockpit Detail Set (1:72\$11.95	
HD112 Fw190 A-1/A-4 Conversion (1:72)\$15.95 HD113 Bf 109G Fat Wheel Detail (1:72)\$5.95	
HD114 Fw190A Early Wheel Upgrade (1:72)\$5.95 HD201 He-162 Project Conv. (1:72)\$13.95	
HD203 P-51 B/C Corrected Wing; Hasegawa (1:72) \$13.95	
HD207 Luftwaffe Compass Swing Platform Base;	
use w/WWII sm-med a/c \$19.95 HD208 Luftwaffe Starter Cart (1:72) \$5.95	
HD209 Bf 109G-10/B Complete Kit (1:72)\$32.95 HD210 US WWII Carrier Deck Display Base(1:72) .\$12.95	
HD301 Bf 109E Cockpit Interior (1:48)\$11.95 HD302 Dewoitine D.520 Cockpit (1:48)\$10.95	
HD303 Bf 109T Conversion (1:48)\$11.95 HD305 Bf 109F/G Cockpit Interior (1:48)\$11.95	
HD306 A6M3 Zero Cockpit Update Set 1:48)\$11.95	
MODEL ART Conversion Kit	
MA72001 Fouga CM175 Zephyr Set (Heller)\$49.95	
MODEL DESIGN CONSTRUCTION MDCV4801 Turbinlite Boston/Havoc A-20\$29.95	
MDCV4802 Boulton Paul 12 Gun Nose	
(A-20 B/H)	
NEOMEGA	
NEOMEGA Resin Detail Kits NMA7202 Hurricane Wheel Wells	

l	CEC48002	MH-60G PAVE HAWK Weapon Set\$15.95
Ņ	CEC48003	UH-60 M-60 Machine Gun Set\$6.95
l	CEC48004	Soviet Smart Weapons Set\$19.95
1	CEC48006	UH-1D/N Door Pocket Bladder Fuel Tanks \$4.95
J	CEC48010	.50 Caliber Machine Guns (2);\$4.00
Ņ	CEC48011	.50 cal Ammo Flex Chutes; metal\$3.50
N	CEC48012	P-47N Cockpit Detail Set\$12.95
l	CEC48013	P & W R1830 Engine\$3.00
l	CEC48014	Bf 109K Corrected Left Fuselage\$7.95
1	CEC48018	Soviet Weapons #2 (2 x KEDGE)\$11.95
1	CEC48019	Soviet Weapons #3 (2 x KILTER)\$11.95
	CEC48019	Soviet Weapons #3 (2 x KILTER)\$11.95
	CEC48020	K-36DM Ejection Seat\$6.95
	CEC48021	Blackhawk Instrument Panels
	01040021	(non-FLIR A/C)\$4.95
	CEC48022	A-26C Correction Set; resin\$14.95
	CEC48022	Blackhawk FLIR Turret & Instrument
	02040023	
	000000	
	CEC48024	P & W R-2800 Engine\$3.50
	CEC48025	UH-1 Armored Seats x 2\$3.95
	CEC48027	HARM Missiles & LAU-118
	05040000	Launch Adpters (2)\$11.95
	CEC48030	MiG-29 Burners & Cans; resin\$10.95
	CEC48032	MH-53J PAVE LOW Cockpit Set\$18.95
	CEC48035	Blackhawk Seats; resin\$6.00
	CEC48036	Blackhawk 450 gallon tanks\$6.00
	CEC48037	H-34 Cockpit Detail Set; resin\$19.95
	CEC48043	Navy F-5E Update\$4.00
	CEC48045	F/A-18 Slats & Flaps; resin\$10.50
	CEC48046	F/A-18 Update Set; resin\$5.50
	CEC48050	Redstone Missile Conversion\$18.95
	CEC48052	C-130A Roman Nose\$7.50
	CEC48056	F-4J Bulged Tires\$4.95
	CEC48062	Su-27 Bulged Tires\$7.95
	CEC48066	F7F-2/3 Cockpit Super Detail Set\$13.95
	CEC48067	P-40B/C Detailed Cockpit (Hobb\$12.95
	CEC48068	F7F-3N Conversion\$21.95
	CEC48076	A-26B/C Nose Gear Strut; pewter\$4.00
	CEC48078	Fw 190A-5/6/7/8 (Tamiya Fw190F-8) \$16.95
	CEC48079	Su-22M Fitter Cockpit Set\$16.95
	CEC48080	Su-22 Burner Can/Nozzle for new KP Kit\$8.95
	CEC48089	SBD-1 Cowl for Hasegawa kit\$9.95
	CEC48091	Luftwaffe RATO Bottles\$8.95
	CEC48092	Luftwaffe 900L External Fuel Tanks
		(He111, Bf 109)\$9.95
	CEC48093	Cockpit Instrument Dials; acetate\$8.95
	CEC48096	Beaufighter Cockpit Super Detail Set
		(fr/rear cockpits/radars)\$18.95
	CEC48097	Beaufighter Mk I thru X flat horz tail surfaces \$10.95
	CEC48101	Beaufighter Mk X Extended Fin\$8.95
	CEC48102	Skyraider (AD-2 to AD-7) Korean War

CED48024	Su-27; Ukrainian IAT'96	\$7.98
CED48026	U-2 R/S Dragon Lady Tail Art	\$7.98
CED48028	F-86 Sabre Stenciling	\$6.98
CED48031	P-38 Nose Art	\$7.98
CED48032	FwF190 A-4/A-6/F-8	
CED48035	P-39 Nose Art	
CED48036	Bf 109F/G/K Natnl Insignia (Scale Color)	The second se
CED48037	Brown Luftwaffe Late War Fighter Codes)	
CED48038	Fw190A/D Natnl Insignia (Scale Color)	
CED48039	Blue Luftwaffe Late War Fighter Codes	\$6.00
CED48040	Swiss Bf 109s	\$7.98
CED48041	F-4F Phantom Special #1	
CED48042	Italian F-104 Starfighter Spec	
CED48043	Hunters Pt 1	
CED48044	Hunters Pt 2	and the second sec
CED48045	Bf 110G Pt 1 (w/stenciling)	\$8.98
CED48046	Bf 110G Pt 2 (w/stenciling)	\$8.98
CED48047	Luftwaffe Special (190A-5/109G/K)	\$7.98
CED48048	EF-111A Nose Art Special	\$7.98
CED48049	Bf 109F/G/K Spinner Spirals	\$5.00
CED48050	Luftwaffe Fw 190A-D Spinner Sp	\$5.00
CED48051	Fw 190D-9 of JG 301	.\$6.98
CED48052	Me 262A/B of III.EJG 2; 1/KG(J)	
	54 & unkwn	.\$7.98
CED48053	Me 262 Natnl Insignia (Scale Color)	.\$6.00
CED48054	JG7 Special (Me262; Bf109G-10)	.\$7.98
CED48055	Russian B-25D&J	.\$7.98
CED48056	Bf 109E/G Nose Art Special	.\$7.98
CED48057	Beaufighters #1	.\$7.98
CED48058	Beaufighters #2	.\$7.98
CED48059	Beaufighters #3	.\$7.98
CED48068		
CED48069	P-38J/L Nose Art Pt 2	the second se
CED48070	Fw190A/D	*** **
CED48071	Fw 190A-8 (Advanced Research)	the state of the s
CED48074	Bf 109G/K	
CED48075	NEW BAC Lightnings #1	
CED48076	NEW BAC Lightnings #2	
CED48077	NEW BAC Lightnings #3	the same is not inter-
CED48085	Bf 109K Pt 1 (JG52, JG27, JG77 & unknown).	
CED48089	F4D-1 Skyray #1 (VF-162, VF-13, FAGU)	
CED48090	F4D-1 Skyray #2 (VF-213,74,NTPS,NACA,NASA	and the second
CED48091	F4D-1 Skyray #3 (VF-141, NATF, VFAW-3, NATC)	and the second second second second
CED48092	F4D-1 Skyray Natnl Insignia/	
	Maintenance	and the second se
CED72001	Su-24 Fencer; 6 a/c	
CED72002	MiG-29 (Poland, India, 2 Iran)	
CED72003	MiG-29 (Russia, India, Cuba, Bulgaria,	
	Romania	
CED72004	Israeli F-4s/RF-4s	
CED72005		

PO Box 99, Cary, NC 27512 Telephone: (919) 233-0212 Facsimilie: (919) 469-0212 e-mail: aviausa@aol.com

AVIA IMPORTS USA

ſ	NMC4816	Hunter Cockpit (Academy)	\$20.25
	NMC4819	Su-22 Cockpit (KP)	\$23.25
	NMC7201	Su-27 Flanker Cockpit (Italeri)	\$14.25
	NMC7203	MiG-29 Fulcrum Cockpit Set (Italeri)	\$14.25
	NMC7206	Su-24M Fencer Cockpit Set (Italeri)	\$20.25
	NMC7207	Su-34 Platypus Cockpit Set	\$20.25
	NMC7209	Jaguar GR1 Cockpit (Italeri)	\$14.25
	NMC7210	Su-22 Cockpit & Nose Cone	***
	NME4803	KM-1M Ejection Seat	\$5.50
	NME4804	K-36DM Ejection Seat	
	NME7201	KK-1 Ejection Seats x 2	the second second
	NME7202	KK-2 Ejection Seats x 2	\$5.50
	NME7203	KM-1M Ejection Seats x 2	\$5.50
	NME7204	K-36DM Ejection Seats x 2	\$5.50
	NME7205	KS-3/4 Ejection Seats x 2	\$5.50
	NME7206	MB GRU-7 Ejection Seats x 2	\$5.50
	NME7207	MB Mk7 Ejection Seats x 2	\$5.50
	NME7208	ESCAPAC Ejection Seats x 2	\$5.50
	NME7210	ACES II Ejection Seats x 2	\$5.50
	NME7211	MB Mk4 Ejection Seats x 2	\$5.50
		MB Mk9 Ejection Seats x 2	
	NMM4802	R-2600 Engine	\$17.50
	NMM7202	R-2600 Engine	\$7.00
		M11 Engine	
		R2800 Engine	

		_
	Wing Tip Air Brakes (Mon/Rev)\$28.75	
P48100	A-26 Invader Flaps\$13.50	
P48101	A-26A/B-26K Counter Invader	
	Conv w/EB pts\$40.25	
P48103	B-17 Flaps\$18.00	
P48105	B-17G Cheyenne Tail Turret\$7.25	
P48107	S-3 Viking Flaps/Slats\$29.75	
P48109	P-47 Open Gun Bays\$11.00	
P48111	Do-335A Bulged Wheels\$7.50	
P48112	Mosquito Erly Style 5spoke Bulged w/Tread \$7.50	
P48114	Spitfire Prototype Conversion\$14.00	
P48121	Lancaster Narrow Blade Props x 4\$14.00	
P48122	Lancaster Unshrouded Exhausts x 8\$10.00	
P48128	F/A-18 Bulged Wheels\$6.75	
P72001	A-26A/B-26K Counter Invader Co\$24.25	
112001	n Long D Long oddittor myudor od mininge ned	

RH070 Luftw Accessory; seats, sights, ammo (1:72)...\$10.00 RH071 "Luftw Accessory; seats, sights, ammo(1:48) \$11.95 RH072 RAF/FAA Accessory; sights, pedals, ammo(1:72) ..\$10.00 RH073 RAF/FAA Accessory; sights, pedals, ammo(1:72) ..\$10.00 RH074 USAAF/USN Accessory; seats, sights, ammo(1:72) \$10.00 RH075 USAAF/USN Accessory; seats, sights, ammo(1:72) \$10.00 RH076 Seversky P-35 Detail for Hobbycraft; (1:48)\$11.95 RH076 Seversky P-35 Detail for Hobbycraft; (1:48)\$10.00 RH078 F-100D/F Detail for Esci/Ertl/AMT; (1:72)\$18.00 RH080 P-51B/C Mustang Detail for Haseg (1:48)\$10.00 RH081 P-51D/K Mustang Detail for Acad/Mini (1:72) ...\$10.00 RH084 Dornier 335 Set for Dragon sing & tw seat (1:72\$11.95 RH085 Arado 234C Detail for Dragon; etched (1:72) ...\$10.00 RH086 P-38 I/L Lightning Detail for Hasegawa (1:48) \$13.25

PARAGON DESIGNS

Etched Brass & Resin Conversions & Accessories

(Hasegawa)\$24.25
\$10.00
in Nacelles\$34.25
Conv+Full
\$50.75
lins' Conv+Full
\$50.25
py (Teardrop Sides) .\$8.00
opy (Bulged\$8.00
\$8.00
b Bay\$17.00
era Bay\$17.50
\$24.25
Props\$12.00
Tanks x 2\$14.00
Tanks x 2\$16.00
nd Rails\$26.25

P72002	A-26 Invader Flaps\$9.0	0
P72005	YB-40 Gunship Conv (Academy B-17F) \$12.0	0
P72006	B-17 BTO 'Mickey' Radome\$5.2	5
	Mercedes 160hp Inline\$ 4.0	
P72016	Mercedes 180hp Inline\$4.0	0
	4 x 11.5mm WWI Wheels\$4.0	
	8 x Spandau Machine Guns\$4.0	
	3x Different WWI German Props w/Spinners \$4.	
	2x Different WWI Radiators\$2.5	
	Mosquito 5-spoke Wheels\$5.5	
P72026	Mosquito Bomber Nose Conv (Air\$8.5	0
P72027	Mosquito 100 gal Tanks\$4.5	0
P72028	Mosquito Prototype Conversion\$16.0	0
P72029		
	Canopies (Matchbox)\$3.7	5
P72030	Mosquito .303/20mm Open Gun Bays	
	(Airfix) inc EB pts\$11.0	0
P72031		5
P72032		0
P72033	Mosquito NF XV Conv (Matchbox)\$13.0	
P72035	Mosquito Bulged Bomb Bay\$5.0	0
P72036	Mosquito Bulged Camera Bay\$5.5	
P72037		
P72038	F-4 Phantom Flaps\$5.0	0
P72039	Israeli RF-4ES 'Peace Jack' Nose\$7.2	
P72040	ASV MkII Radar Aerials(Sund,Cat,B-24,Well) .	
	inc EB pts\$11.0	C
P72041	RAF 100/Lancastr, StrIng, Halifax (Airfix) EB pts\$14.5	
P72042		
P72043	B-17 Flans \$12.0	00

1000	F-SOJ/L LIGHTING Detail TOT Hasegawa (1.40). \$10.20
RH089	Spitfire F XIV-PR XIX Detail for Fujimi; (1:72) \$11.95
RH090	MiG-29A Fulcrum Detail (1:48)\$14.00
RH093	USAAF Fighter Pilots;WWII Europe;3 (1:48)\$11.25
RH098	Ju 87 Stuka Interior Detail; (1:48)\$11.95
RH099	Ju 87 Stuka Exterior Detail (1:48)\$14.00
RH109	Japanese Accessory Set; (1:72)\$10.00
RH110	Japanese Accessory Set; (1:48)\$11.95
RH115	Soviet K-36 Ejection Seats; 2 per pack (1:48)\$8.15
RH116	Luftwaffe Desert Pilots; 3 figures (1:48)\$11.25
RH121	Luftwaffe Bomber Crew; 5 pc (1:48)\$15.25
RH122	Phantom Ejection Seats (1:32)\$21.25
RH124	USAF Pressure Suited Pilots (1:48)\$11.25
RH125	USAF F-4 Phantom Crew; 70's-80's; 2 (1:32) .\$20.00
RH127	Remove Before Flight Flags;84 pc (1:72)\$10.00
RH128	Remove Before Flight Flags;70 pc (1:48)\$11.00
RH129	Remove Before Flight Flags;52 pc (1:32)\$11.95
RH130	A/C Data Placards; Waterslide Decals; (1:72)\$6.00
RH131	A/C Data Placards; Waterslide Decals; (1:48)\$6.00
RH132	A/C Data Placards; Waterslide Decals; (1:32)\$6.00
RH133	Modrn A/C Control Placards; (1:72)\$6.00
RH134	Modrn A/C Control Placards; (1:48) \$6.00
RH135	Modrn A/C Control Placards; (1:32)\$6.00
RH136	Vintage A/C Control Placards; (1:72)\$6.00
	Vintage A/C Control Placards (1:48) \$6.00

L			
	P32024	RAF Tornado Laser Range Seeker	
	P32029	Spitfire 5-spoke Bulged Wheels	the second second
	P32030	Spitfire Prototype Conversion	.\$26.25
l	P32031	Spitfire Mk VIII Conversion	.\$44.25
l	P32032	Typhoon Mk Ib Conv w/8 x Undrwg Rockt.	
۱	P32034	Mosquito 5-spoke Treaded Bulge	\$16.00
۱	P32035	Mosquito Plain Hub Bulged Wheels	.\$16.00
۱	P32036	Spitfire Mk IX Conversion	\$44.25
	P48004	RAF Tornado Wing & Fuselage Py	.\$11.00
۱	P48008	Tornado Afterburners	\$8.00
I	P48009	2x Tornado MB MK10 Seats	\$9.50
	P48010	Tornado BOZ 107 & Skyshadow Pods	.\$11.00
	P48011	Tornado Bulged Wheels	the set over a size
	P48014	B-17F/G Prop Gov/Wing Intakes	
	P48015		
	P48019	P-51 D/K Flaps (Hasegawa)	\$8.75
		6 x 0.50" Brownings (Fixed Type)	\$6.75
	and the second se	6 x 0.50" Brownings (Flexible	\$6.75
Į	P48032	P-38 Flaps - inc EB pts	.\$14.00
	P48033	P-38 Open Gun Bay (Hasegawa)	.\$11.50
	P48034	2 x Jaguar MB Mk9 Ejection Seats	\$9.50
	P48039	Mosquito 0.303" & 20mm Open Gun Bay	/S
		(Airfix)	.\$18.00
	P48040	Mosquito Flaps (Airfix)	\$8.75
1	P48042	Mosquito Two-Stage Merlins (Ai1	.\$16.00
1	P48045	Bf 110 C-G Open Nose Gun Bay	.\$11.00
	P48048	PB-1W Conversion (B-17G)	.\$28.25
	P48049	YB-40 Gunship Conversion (B-17F)	.\$30.25
	P48050		\$6.75
	D 10000		000.00

	Lancaster Hercules Radial Engines/	
12010	Props & Nacelles\$32.25	
P72049	Lancaster Bulged Bomb Doors for	
	8,000lb Bomb\$14.00	
P72053	F/A-18 Bulged Wheels\$5.50	

REHEAT MODELS

Etched Brass & Resin Accessories and Figures

RH001 Aces II Ejection Seat (1:32)......\$12.35 RH002 Seat Buckle/Harness pk; Mod/Vin(1:72)\$7.25 RH003 Seat Buckle/Harness pk; Modrn&Vint(1:48).....\$6.00 RH004 Buckle/Harness Pack; Mod/Vin (1:32)\$6.00 RH006 Modern USAF Fighter Pilot (1:32).....\$11.95 RH007 Modrn Luftw Tornado Crew, 2 figures(1:32)......\$20.00 RH008 A/C Instrumnt Dials; Modrn&Vint; Waterslide Decals(1:72).....\$6.00 RH009 A/C Instrumnt Dials; Mod/Vin; Waterslide Decals(1:48)......\$6.00 RH010 A/C Instrumnt Dials; Mod/Vin (1:32)\$6.00 RH016 RAF Tornado Crew; 2 figures (1:32)\$20.00 RH017 F-104 Starfighter Pilot w/MC.2..... pressure suit (1:32)\$11.95 RH018 F-14 Tomcat Crew; 2 figures (1:32)\$20.00 RH019 RAF Harrier Pilot w/NBC gear(1:32).....\$11.95 RH020 F-86 Sabre Pilot; USAF Korea(1:32).....\$11.95 RH022 Instrumnt Bezels; Vint; 92 pcs;(1:48)\$7.25 RH023 Instrumnt Bezels; Vintage; 62 pcs (1:32)......\$7.25 RH024 Instrumnt Bezels; Modrn; 159 pcs (1:72)\$7.25 RH025 Instrumnt Bezels; Modrn; 170 pcs;(1:48)\$7.75 RH026 Instrumnt Bezels; Modrn; 96 pcs (1:32).....\$7.25 RH027 Multiple Bezels; Modrn&Vint; (1:72).....\$7.25 RH028 Bezels; Mod/Vin (1:48)\$7.25 RH029 Multiple Bezels; Modrn&Vint; (1:32)\$7.25 RH030 Radar Screen & CRT Displays; (1:72)\$7.25 RH032 Radar Screen & CRT Displays; (1:32)\$9.00 RH033 Cockpit Switch Consoles; 118 panels; (1:72)\$7.25 RH034 Cockpit Switch Consoles; Mon/Vin (1:48)\$7.25 RH035 Cockpit Switch Consoles; Mod/Vin (1:32)\$8.25 RH037 WWII Luftwaffe Fighter Pilot(1:32)\$11.95 RH038 USAAF Fighter Pilot; Europe WWII(1:32).....\$11.95 RH041 Sir Francis Drake (105mm\$29.50 RH042 A/C Rudder Pedals; Modrn&Vint(1:72)\$7.75 RH043 A/C Rudder Pedals; Modrn&Vint; etchd(1:48)\$7.75 RH044 A/C Rudder Pedals; Modrn&Vint; etchd(1:32)\$8.25 RH045 Cockpit Trim Wheels/Levers; (1:72)\$8.25 RH046 T Cockpit Trim Wheels & Levers (1:48)\$8.25 RH048 A/C Canopy Details; Vintage; (1:72)\$8.25 RH049 A/C Canopy Details; Vintage; (1:48\$8.25 RH053 A/C Canopy Details; Modern; (1:32)\$10.00

RH138	Vintage A/C Control Placards; (1:32)	\$6.00
RH139	F-4 Intake Covers; for TAMIYA (1:32)	\$8.75
RH140	Italian Pilots; WWII; Set of 3 (1:48)	\$11.25
RH143	RAF Pilots; WWII; 2 figures (1:32)	\$20.00

REHEAT MODELS

120mm Resin Figures

RH039	SR-71 Space Shuttle Pilot	\$44.00
RH054	British Drummer 1747	\$58.00
RH055	Standing Horse	\$46.00
RH060	Buccaneer	\$42.00
RH061	F-101 Voodoo Pilot w/Falcon Missile	\$48.00
RH067	Court Jester Bust	\$17.00
RH068	Confederate Cavalry Major	\$53.00
RH069	Court Jester	\$42.00
RH104	Buzz Aldrin Apollo 11 Astronaut	\$48.00
RH105	Litton Mk 1 Lunar Suit	\$39.00
RH123	Litton RX2 Space Suit 'experimental'	\$39.00
RH144	Deep Sea Diver w/cat	\$48.00
RH145	USAAF P-38 Pilot 'ETO' 1944	
RH146	Luftwaffe Instructor Pilot	\$48.00
RH147	Soviet Lunar Suit	
RH150	Neil Armstrong Apollo 11 Astronaut	
RH151	The Lawman	
RH154	Lord Admiral Nelson 1758-1805	
RH155	French Negro Sailor - 1810	

P48051	B-17E Conversion\$28.25	
P48052		
P48053	S-3 Viking Bulged Wheels\$6.75	
	2 x Buccaneer Mk 6 Seats\$9.50	
	B-29 hamilton Standard Props x 4\$18.00	
P48064		
	Do.335 B6 Night Fighter Conver\$28.25	
	Mosquito Narrow Blade Props/Spinners \$8.00	
	Mosquito NF XV Conv (Airfix)\$34.25	
	Mosquito P.R. Canopy\$4.50	
	Mosquito Bulged Bomb Bay\$7.50	
	Mosquito Bulged Camera Bay\$8.00	-
P48077	Mosquito 50 gal Tanks\$4.50	
	Mosquito 100 gal Tanks\$5.00	
	F-105 Thunderchief Open Gun Bay\$7.25	
	Buccaneer Flaps\$5.50	
	Buccaneer Bulged Wheels\$6.75	
	F-4 Phantom Flaps\$6.00	
P48089		
	RAF 100 Group Lancaster Conv;\$11.00	
and the second se	RAF 100 Group B-17G & B-24J/M\$17.50	
and the second	A-6 Intruder/EA-6 Prowler Flaps/Slats/	

SIERRA SCALE MODELS vac-form kit

SI48047 Fairey Mk II/III BARRACUDA w/decals\$32.95 (\$5.00 addnl post / kit on all except domestic)

POSTAGE and HANDLING

48 Contiguous States: \$0 to \$100.00 add \$5.00 over \$100.00 add 5% All others including APO, FPO, Canada, International: 15% of total order

PAYMENT:

DISCOVER, MASTER CARD, VISA.

Checks, Money Orders payable in US funds only to AVIA IMPORTS USA. Credit Card orders please include card number, exp date, name and billing address. NC residents please add 6% sales tax.



Parabellum	FAX 01543 674713
28 STARCROSS ROAD	FROG/FUMAN, GASO.LINE AND
ACOCKS GREEN	TARMAC CATOLOGUES £3.00
BIRMINGHAM	POST FREE, S.A.E. FOR FULL LISTS.
B27 7BP WI	E ALSO STOCK VANS SCALE MODELS
FROG/FUMAN KIT	TS 1/48th SCALE
NF-1010 Willys Jeep £8.99	NF-1011 Kubelwagen£6.80
NF-1015 Schwimmwagen£0	5.80 NF-1017 Sd.Kfz 232£10.99
NF-1020 88mm Flak18 £10.	
GASO.LINE 1/48th	SCALE RESIN KITS
GAS 50022 20mm Flak 38£8.60 GAS 50042 German Ford V3000 Shelte	GAS 50041 German Ford V3000 Cargo truck£23.95 er£23.95
	ALE DECINI LITEC

TARMAC 1/48th SCALE RESIN KITS

48005 Quad .50 cal MG Trailer ... £12.95 48001 Guy 'ANT' 15CWT 4x2 G.S.£17.15 48009b...Extra bomb trailer with bombs.£3.30 48009 David Brown Tractor £16.35 48013 USAAF Cushman Airfield scooter .. £6.80 48014 Luftwaffe Hanomag SS20 tractor. £16.35 48304 WAACs 2 figs....£5.00 48303 Driver & mechanic for David Brown £5.00 48305 US mechanic painting victory markings .. £3.00 48306 WAAF driver for Frog Jeep, fighter Pilot as passenger and parachute £5.00



LI D'ITALIA - ITALIAN AIRCRAFT MONOGRAPH 1008-MACCHI MC 200£9 1009-SAVOIA MARCHETTI SM 79 (1°PT)NEW INI 02-CAPRONI C.A. 100£6	L.B. CAF PIA
	RO
ISTER KIT AUTENTIC REGIA AEREONAUTICA CRILIC COLOURS	SK
et of 27 acrilic colours £1.75 each	PHO
KAC 001 VERDE ANTICORROSIVO	SIA
KAC 002 VERDE BANDIERA	AEF
KAC 003 VERDE OLIVA SCURO No 2	FIA
KAC 004 VERDE MIMETICO No 1	
KAC 005 VERDE MIMETICO No 2	SKY
KAC 006 VERDE MIMETICO No 3	SAV
KAC 007 VERDE MIMETICO 50-192	
KAC 008 GIALLO MIMETICO No 1	
KAC 009 GIALLO MIMETICO No 2	B-1 AEF
KAC 010 GIALLO MIMETICO No 3	AE

FIAT G.59-4A£20

L.B. ITALIAN WINGS RESIN KIT 1/72	
CAPPRONI CA 309	£43
PIAGGIO P.110 Very few kits available in stock	£25
CANSA FC 12	£22
RO 63	£22

SKYMODEL RESIN KIT V	WITH DECALS AND
PHOTOETCHED	

SIAI MARHETTI SF 260	 £22
	Special Price £40
FIAT G 222 (C-27 A)	

SKYMODEL DECALS 1/72	
SAVOIA MARCHETTI S.M. 79	£4
REGGIANE RE 200/1/2/5	
AVRO LANCASTER	
B-17	£4
AEDMACCHI MB 339	£4

F.M. 1/48TH SCALE RESIN KITS

489701 Opel Blitz Fuel truck .. £22.99 489702 Opel Blitz cargo .. £22.99 4802 Bedford QL .£22.99

PREISER 1/48th SCALE PLASTIC FIGURES

67000 NATO Pilots & Ground Crew. 12 Figures £5.50 67001 Luftwaffe Pilots & Ground Crew 1935-45. 13 Multipose Figures & Accessories £6.45 67003 US Airforce 1942-45. 12 Figures. £T.B.A.

PREISER 1/72nd SCALE PLASTIC FIGURES

72508 Pilots & Ground Crew Luftwaffe 1935-45. 26 figures £8.00 72509 Fighter & Bomber crews & Ground crew, Luftwaffe 1935-45. 32 figures £4.40 72510 Pilots, Ground crew & Passengers 1925. 36 figures £7.50 72516 Paratroopers, Pilots & Ground crew, Luftwaffe 1935-45. 40 figures £6.50 72520 NATO Pilots & Ground crew. 35 figures £7.50 72502 US Airforce 1942-45 ... £T.B.A.

GAFFE 1/48th SCALE TRUCK KITS

M101 Chevrolet 4x4 1.5 Ton Cargo£28.50	
M102 Chevrolet 4x4 G7113 Tractor£25.00	
M103 Chevrolet 4x4 G7173 Telephone£28.50	

Wing Masters Magazine, Colour with French Text, Issues 1, & 3, £4.50 per issue plus £0.50 P+P

Post & Packing, 1-4 Kits £1.00 Each, 5 Plus Kits Post Free.



MISTERKIT AUTENTIC REGIA A ACRYLIC COLOURS Set of 8 acrylic colours Aermacchi ORANGE 12246 for M BLUE P.A.N. for M.B. 339 BLUE P.A.N. for Fiat G.91 CAMOUFLAGE GRAY AA-M-P 30 UPPER GRAY AA-M-P 30 UPPER GREEN AA-M-P 30 UNDERSIDE GRAY AA-M-P 30 YELLOW INTERIOR color	£1.75each I.B. 339 6463 for A.M.X. fighter 6132 4064
RARE OPPORTUNITY for Regia Official publications from Italian D Very few copies available in stock and more k/m photos La Regia Aeronautica 1939 -40 La Regia Aeronautica 1941 La Regia Aeronautica 1942 La Regia Aeronautica 1943 Savola Marchetti S.M. 79 L'Aviazionic di Marina (Italian Nav La Regia Aeronautica 1943-45 La Regia Aeronautica 1943-45	Vol I Vol II Vol II Vol IV E25

Mail orders. Please make cheques, postal orders, IMO's payable to MISTER KIT. Visa accepted. Credit card orders please include card number, expiry date, card holder's name and billing addresses of card. Postage at cost. Tel/Fax: 0039-(0)2-8243791 E-mail: mrkit@lo.itline.it For more information about our products write or fax to: MISTER KIT - Via Monte Amiata 31, 20089 Rozzano, Milano, Italy







POL MODELS SPECIALIST IN MODELS, BOOKS, DECALS FROM EASTERN EUROPE.

Pot	LISH AIRCRAFT PROFILES:-A-J PRESS MONOGRAPH	
05	Fw 190 A/F/G/S Part II (Eng/Text only) LTD	£ 8.95
	Messerschmitt 163 Komet (Eng/Text only)	
08	Me 262 Schwalbe (Part I) (Eng/Text only)	£ 9.95
09	Me 262 Schwalbe (Part II) (Eng/Text only)	£ 9.95
	Ar 234 Blitz (Eng/Text only)	AL
	Ju 188 & Ju 388 Part I (Eng/Text only)	
	Ju 188 & Ju 388 Part II (Eng/Text only)	
	Ju 87 STUKA	0.00
	Fw 190 D Ta 152 (Re-Released)	£ 8.95
	PZL-23 KARAS LTD	
	Gloster Gladiator	
	P-47 Thunderbolt (P-35/P-41/P-43)	£ 7.95
26	P-47 Thunderbolt (P-35/P-43/XP-72)	£ 7.95
29	BV 222-Wiking/BV 238+(1/72 Scale Plans)	£ 9.95
36	PZL P.11 (Part I)	£ 7.95
37	PZL P.11 (Part II)	£ 7.95
38	Supermarine Spitfire (Part I)	£ 8.95
39	Supermarine Spitfire (Part II)	June 98
40	Supermarine Spitfire (Part III)	Late 98
41	Douglas A-20 Havoc/Boston (1/72 Scale Plans)	£ 9.95
42	Messerschmitt 109 (Part I)	£ 8.95
43	Messerschmitt 109 (Part II)	July 98
46	JAK-1/JAK-3	£ 9.95
48	Ki 43 'OSCAR' NEW	£ 8.95

AIRCRAFT AIR CAMPAIGN

1 New Guinea 1942	t 1.9
2 Operation 'Bodenplatte'	£ 7.9
3 Defending the 'Third Reich Part 1'	£7.9
1 Modelmania 1 MIG 15/Lim 1	£ 8.9

WYDAWNICTWO MILITARIA AIRCRAFT PROFILES

A MODEL LTD RUN 1/72 INJECTION	
1 North American SNJ TEXAN	£ 5.95
2 ME-109F	
3 1-I7 (CKB-15)	£ 5.95
4 ME-262 A-1A 'SCHWALBE'	£ 5.95
5 Bf-109E	
6 MIG-9	£ 5.95
7 I-16 TYP 5/6	£ 5.95
8 I-153 CHAIKA	£ 5.95
9 Mi-2	£ 5.95
10 J2M2 RAIDEN	£ 5.95
11 KA-52	
12 1-270	
13 SU-26	£ 5.95
15 Bf-109Z	£ 7.95
16 SHAVROV-2 Flying Boat	
A-MODEL LTD RUN 1/48 INJECTION	
	SOON
01 MIG 3	
02 MIG 3 High-Tech	
PART E/METAL 1/48 just some of the range	1.000
017 JAK 9	£ 3.95
026 Dewoitine D-520	£ 3.95
INTECH 1/72 INJECTION	
01 Messerschmitt Bf-109 G-12	£ 4.95
02 Messerschmitt Bf-109 G-14	
03 Messerschmitt Bf-109 G-2	£ 3.50
04 Messerschmitt Bf-109 G-6	£ 3.50
05 Massarsahmitt Rf 100 E 4	£ 3 50

WE AREN'T IN THE KIT BUSINESS ...

... but we have a very comprehensive choice of books and publications (both from Italy and other countries). They could be just what you are looking for. We are also the publishers of the "Ali d'Italia"

and "Mini Ali d'Italia" monographies.

Moreover, we stock a great deal of clothing items (tee-shirts, caps, suits), videos, posters, Frecce Tricolori's watches, postcards,... too many

35 Do 217 J/N (1/72 Scale plans) NEW£ 6.95	R.P.M 1/72 INJECTION
59 Fiat G50£ 6.95	04 MIG-3 (New Mould)
	09 Bf-109 E-1 (Sept 39)

BOOKS INTERNATIONAL

01 Luftwaffe Allies Part 1	£ 8.95
02 Luftwaffe Allies Part 2	NEW£11.95
03 Dewoitine D.520	NEW£ 7.95

HOKOKI

£11.95 01 Hungarian Eagles 1920-45.

MODEL ES MAKETT

These are Hungarian modelling magazine sp	pecial editions you will
find some very rare photois from private arch	hives
Showing all aspects of the Hungarian Airford	ce during WW2.Both
Magazines are dual Text	inning a line
01 WW2 Hungarian Airforce (101 Photo's)	NEW£ 5.95
04 WW2 Hungarian Airforce (105 Photo's)	NEW£ 5.95

SIGNUM 1/48 INJECTION	
01 Bf 109E-4/7 Trop	£ 9.95
02 Bf 109B-2	£ 9.95
03 Curtiss 75 H/N Thai Hawk	£ 9.95
04 Polikarpov I-16 Typ 18/24	£ 9.95
05 Seversky P-35A	£ 9.95
06 JAK 9DD	£ 9.95

06 Decal Booklet Luftwaffe Allies

02 Arado 196 (Floats + B/Trailer).

£ 3.00

....£ 4.95

£ 4.95

.£10.95

£19.95

£19.95

HIT KIT LTD RUN 1/72 NEW ... £10.95 01 Potez 25 TOE (E/Metal) 02 Ansaldo A.1 Balilla + Ford Tfc Armoured Car HrPM 1/48 01 SB2U Vindicator

MAIL ORDER WELCOME. POSTAGE AT COST. WE STOCK ALL EASTERN EUROPEAN MAKES.



products to list here.


Just ask for our new 8-page catalogue.

LA BANCARELLA AERONAUTICA s.a.s. Corso Duca degli Abruzzi, 12 - 10128 TORINO (ITALY) Fax: +11.562.93.59 - e-mail: bancaero@market.it (mail order service all over the world) Via Anguissola, 54 - 20146 MILANO (ITALY) Fax: +2.404.11.16 - e-mail: bancaero2@market.it (mail order service to Switzerland)



New from EagleCal


Another small selection of Fw 190 decal sheets has been recently released from this American source and samples of them have made their way to us directly from the manufacturer.



II./NAG 6 at Schleswig on the 21st April 1945. This machine is RLM 82/83 over 76 with a heavy fuselage and tail mottle. The spinner is black with a white spiral and the blades are RLM 70. The lower section of the undercarriage doors seems to be either RLM 83 or 75.

· 2. Fw 190D-9, 'Brown 9', possibly flown by Ltn. Siegfried of 7./JG26 (II Gruppe) in February 1945. This aircraft is RLM 82/83 over 76 with a heavy fuselage mottle. The spinner is black with a white spiral and the RVD band is black and white. • 3. Fw 190D-9, 'Yellow 4', flown by Gefr. Werner Merz of 11./JG54 (III Gruppe) at Oldenburg, Germany in late 1944. This machine is RLM 75/83 over 76 with a black spinner and white spiral. 4. Fw 190D-9, 'Black 1', W/Nr. 210972, flown by Fw. Gerhard Müller-Berneck of 5./JG26 (II Gruppe), Lister, Norway on the 5th May 1945. This machine is RLM 75/83 over 76 with a dense fuselage mottle. The spinner is black with a white spiral and the RVD band is black and white.

of 11./JG26 (III Gruppe) based at Celle, Germany in April 1945. This machine is RLM 82/83 over 76 with a 'spotted' mottle of RLM 82/83 on the fuselage sides. The spinner is black with a white spiral and the RVD band is black and white. • 4. Fw 190D-9 'Brown 16' of 7./JG26 (II Gruppe) in February/March 1945. This aircraft is RLM 82/83 over 76, with a black spinner and white spiral and the black and white RVD band of JG26.






These are the four options available on sheet EC#48-2

1/48th Scale

EC#48-2 Fw 190A's & Fw 190D-9's

 1. Fw 190A-8/R2, 'Yellow 2' operated by 9./JG54 (III Gruppe) in May 1944 from Illesheim, Germany. This machine is RLM 74/75 over 76 with a heavy mottle on the fuselage sides. The spinner is black with a white spiral, the propeller blades are RLM 70 and the RVD band is blue (RLM 24). 2. Fw 190D-9. 'White 3', W/Nr. 500572 of 5./JG26 (II Gruppe) based at Logumkloster, Germany on the 5th May 1945. This machine is RLM 82/83 over RLM 76 with a mottle on the fuselage sides and the entire rudder and fin extension overpainted in RLM 82. The spinner is black with a white spiral and the RVD band is black and white. • 3. Fw 190D-9, 'Brown 7', W/Nr. 601445 of 7./JG26 (II Gruppe), Lister, Norway on the 5th May 1945. This machine is RLM 82/83 over what appears to be a green-blue colour (RLM 84). The rudder is in a light blue (RLM 76?) and the fuselage sides and tail are heavily mottled with RLM 82/83. The spinner is black with a white spiral and the RVD bands are once again black and white.

Once again the decal sheet contains all the unique and national markings for each option. There is also a complete set of stencils included for one machine.



The final four options for the Fw 190D-9 offered on sheet EC#48-4

Once again the decal sheet contains the unique and national insignia for all four machines and there is one complete set of stencilling also included.

HC1440 US Navy "Blue Angels" Be	arcat In Stock!	1/48	£12.99
HC1532 Bay of Pigs Sea Fury	Back in Stock!	1/48	£10.99
HC1571 Sea Harrier		1/48	£9.99
HC1573 Vampire FB.1		1/48	£10.99
HC1599 MiG-27 (Iraq Desert St	orm)	1/48	£11.99

• 4. Fw 190D-9, 'Black 8', W/Nr. 210968

Four Fw 190D-9's are offered on sheet EC#48-3

EC #48-4 Fw 190D-9's

1. Fw 190D-9, 'Brown 4', W/Nr. 500647 of 7./JG26 (II Gruppe) based at Hustedt, Germany in April 1945. This machine was one of the rare examples which was fitted with a Ta 152 metal vertical tail section. Overall these sheets are superb. The decals themselves are printed by MicroScale, so you will be assured of their quality. The colour density and registration are excellent and as they are made by MicroScale, they should have no adverse reactions to the MicroScale decal solutions during application. Each of the sheets also come in 1/72nd scale, being number EC#72-2 etc.

All of the machines depicted in these sheets come from the excellent new title GREEN HEARTS First in Combat with the Dora 9' and the manufacturer recommends reference to this title for specific details on each option. It is certainly nice to have another selection of D-9 decals and with the recent re-issue of the Dragon kit in the UK by Italeri (See Re-Issue review elsewhere), I now have a reason to purchase another dozen kits! The UK price for these sheets should be £5.75 each and they can be obtained from Arba Products. The book can be obtained directly from Eagle Editions, although I have no price for it at present. Our thanks to EagleCals for the review samples.



flown by Uffz. Karl Fröb of 2./JG26 (I Gruppe) in April 1945. This aircraft is RLM 82/83 over the green-blue (RLM 84?) and areas of the wing, the undercarriage doors and the aileron are bare metal. The spinner is black with a white spiral, the propellers are RLM 70 and the RVD band is black and white.

The decal sheet contains all the unique and national insignia (including swastikas) for each option. A complete set of stencilling is also included.

EC #48-3 Fw 190D-9's

 • 1. Fw 190D-9, 'White 10', possibly flown by Fw. Rennack or Ofw. Stratbücker of The colour scheme applied is RLM 82/83 on the fuselage sides with possibly RLM 75/83 on the wing upper surfaces. The lower surfaces of the wings are either bare metal or RLM 76. The leading edge is overpainted RLM 75 and this includes the undercarriage doors.

2. Fw 190D-9, 'Black 14', W/Nr, 211018 of Stab JG 26 at Flensburg, Germany. This machine's colour scheme is based on a post-war photograph of the machine. It is RLM 82/83 over green-blue (RLM 84?) and the spinner is black with a white spiral. The RVD band is black and white, but had been partially overpainted.
3. Fw 190D--9, 'Yellow 8', W/Nr. 600375

Information

Worldwide Enquiries: EagleCals, Eagle Editions Ltd, PO Box 580, Hamilton, MT 59840, USA. Tel: 406 363 5415 Fax: 406 375 9270 UK Source: Arba Products (See Advertisers Index) Tel: 01767 316560

RDP7204 Sikorsky S-XVINew1/72RK72178 Armstrong Whitley1/72RK72194 Bristol Beaufighter1/72RK72202 Polikarpov Po-21/72



£5.49

£9.95

£6.95

£5.95

427

For free catalogues/lists etc state interest & send large sae to POCKETBOND LTD (Dept SAM/A/0798) PO BOX 80, WELWYN, HERTS, AL6 OND Exclusive UK Distributors Trade Enquiries Welcome Tel 01707 391509 : Fax 01707 327466 http://www.btinternet.com\~pocketbond

Decals

Latest from AeroMaster

A number of new sheets have been released from this source and have made their way directly to us from the manufacturer. There are three in 1/72nd scale, eleven in 1/48th scale and two new sets of stencils.



10th PRG in 1944. This machine is overall Synthetic Haze Blue with invasion stripes on the lower edges of the tail booms and around each outer wing panel.

• 5. Spitfire PR Mk I Type E, N3117 of the Photographic Development Unit, RAF Heston in July 1940. This machine is light pink (or white with a very slight pink tinge) overall.

• 6. Spitfire PR Mk IV, BR419 of the

Photographic Reconnaissance Unit, RAF Benson in 1942. This machine is PRU Blue overall.

The sheet includes all the unique and national markings for each option, but no stencilling. Price: £5.99 an H2S radome and the vertical finlets and lower wing tips painted white. The first three options all come with nose art.

The sheet includes the unique markings for each option plus two complete sets of national insignia.

Price: £5.99



white and black edged versions. Price: £8.99

48-368 E.T.O Mustangs

1. P-51D-20-NA, 44-64077, 'Estrellita III' flown by Lt. Curtis Smart of the 385th Fighter Squadron (FS), 364th Fighter Group (FG), 8th Air Force based at Honington in 1945. This machine is natural metal overall with an Olive Drab anti-dazzle panel. The spinner is white, with the forward section of the engine nacelle and canopy framework in blue and white checks.

· 2. P-51D-5-NA, 44-13380, 'Hoo Flung Dung/City of Paris' flown by Maj. Robert McWherter of the 382nd FS, 363rd FG, 9th Air Force based at Staplehurst in June 1944. This machine is natural metal overall with the spinner and engine front in black, an Olive Drab anti-dazzle panel on the upper engine nacelle and invasion stripes around the fuselage and wings. 3. P-51D-10-NA, 44-14117, 'Stinky' flown by Lt. Jospeh W. Mejaski, 369th FS, 359th FG, 8th Air Force based at East Wretham in September 1944. This machine is in the same overall scheme as the previous option, although the invasion stripes are applied as the black elements only and on the lower fuselage. Theatre bands are carried around the wings and tail-planes.

72-032 Recon Birds

1/72nd Scale

72-032 Recon Birds


• 1. De Havilland Mosquito PR Mk XVI, NS644 of No.680 Sqn., based at Foggia, Italy in 1944. This machine is PRU Blue overall with yellow spinners. The black and white invasion stripes are carried around the fuselage and the type has the red and white striped vertical tail painted to stop any confusion between the Mosquito and

72-156 Lancaster Bombers Part I

1. Lancaster B Mk III, EE176, QR•M,
"Mickey the Moocher' of No.61 Squadron.
2. Lancaster B Mk I, LL757, SR•W, "Oor

Wullie' of No.100 Squadron.

- 3. Lancaster B Mk III, LM550, AS•B, of
- No.166 Squadron. • 4. Lancaster B Mk III, LM624, DX•A, of
- No.57 Squadron.



48-134 Mitchell Collection Pt.II

1/48th Scale

48-134 Mitchell Collection Part 2


• 1. B-25J-11, 43-36172 'White Wing' of the 501st BS, 345th BG based at San Marcelino in April 1945. This machine is Olive Drab 41 over Neutral Grey 43 with the engine cowl rings in red.

• 2. B-25J-11, 43-36176 'Miss B Havin' of the 498th BS, 345th BG based at Tacloban in February 1945. This machine is in the same scheme as the previous option, although the engine cowl rings are in



the Me 210.

2. De Havilland Mosquito PR Mk XVI, MM345 of the 653rd Bomber Squadron (BS), 25th Bomber Group (BG) based at RAF Watton in 1944. This machine is PRU Blue overall with the entire tail in red. Invasion stripes are only carried on the bottom of the fuselage and the roundel positions have been over-painted with a darker shade of PRU Blue.



72-156 Lancaster Bombers Pt. I


Each of these options is Dark Green and Dark Earth over Black. The second option has ABC jammer antennas on the fuselage spine, while option three has an H2S scanner and option four has the vertical fins painted in red with a black (vertical) stripe.

The decal sheet includes all the unique markings for each option plus two complete sets of national insignia. No stencilling is included. yellow.

• 3. B-25J-11, 43-36041 'cactus Kitten' of the 501st BS, 345th BG based at Tacloban in February 1945. This machine is in the same scheme as the first option.

The decal sheet includes the unique markings for each option plus two sets of national insignia. Stencil data panels and propeller manufacturers logos are also included.

Price: £5.99



• 4. P-51D-10-NA, 44-15134, 'The Bengal Lancer' flown by Lt. Frank Stilwell of the 503rd FS, 339th FG, 8th Air Force, based at Fowlmere in November 1944. This machine is natural metal overall with the rudder in red and the anti-dazzle panel on the upper engine nacelle in Olive Drab. The spinner is white, red, white and the forward engine nacelle is covered in white and red checks. The decal sheet includes the unique markings for each option, with the checked bands for two of the options, the data panel for each machine and the national insignia for each option. **Price: £5.99**

72-157 Lancaster Bombers Pt. II

3. F-5E-2-LO, 43-28333 'Lanakila' of the 7th PRG in 1944. This machine is overall Synthetic Haze Blue with red spinners and outboard nacelle panels. The lower edges of both tail booms still have very faded invasion stripes on them.
4. F-5E-2-LO, 43-28307 of the 33rd PRS, Price: £5.99

72-157. Lancaster Bombers Part II

 1. B Mk X, KB772, VR•R of No.419 Sqn., RCAF.

• 2. B Mk III, PB150, CF•V of No.625 Sqn., RCAF.

• 3. B Mk I, W4118, ZN•Y, 'Admiral Prune' of No.106 Sqn. and flown by Sqn. Ldr. Guy Gibson.

 4. B Mk III, ME499, AS•D of No.166 Sqn. All of these options are in the standard Dark Green and Dark Earth over Black scheme. Option one has a sharksmouth on each engine nacelle, while option four has 48-361 IJNAF Hinomaru Collection Pt. II


48-361 IJNAF Hinomaru Collection Pt. II This is a two-sheet set following on from Pt. I and it offers the Hinomarus for the Aichi Grace and Val and the Mitsubishi Type 21 and 52 Zero. Eighty-six images are included on the two sheets and these include plain,

48-372 Storms in the Sky Part VIII (Cardoor Typhoons)

• 1. R7648, US•A 'Farqhar IV' flown by Sqn. Ldr. Cocky Dundas of No.56 Squadron in June 1942. This machine is an early 12-gun version in Dark Green and Ocean Grey over Medium Sea Grey with a Sky spinner and fuselage band. The

Decals

wing leading edges are yellow.
2. Z·Z 'Penny' flown by Duxford Wing Leader Denys Gilliam. This machine is in the same scheme as the previous option.



5. EK273, JE•DT flown by Sqn. Ldr. Don
'Butch' Taylor of No.195 Squadron. Each machine is Dark Green and Ocean
Grey over Medium Sea Grey with a Sky
spinner and fuselage band. Each machine
features the yellow wing leading edges and
the 1' black ID bands on the lower wings.
Option one also has a yellow band on each
upper wing panel.

Once again the decal sheet includes the unique markings for each option, plus a set of national insignia.

Price: £5.99


48-374 Takhli Weasels

• 1. F-105F, 63-8319, 'Sinister Vampire',

Green and Tan over Grey.

The decal sheet includes all the unique markings for each option as well as national insignia and stencils for three options.

Price: £5.99



February 1944. This machine is RLM 74/75 over 76 with black/white/black bands around the aft fuselage and the lower engine cowl in yellow.

The decal sheet includes all the unique markings for each option, plus the two styles of RVD bands (blue/white/blue and black/white/black). National insignia for each option are also included as well as swastikas for four options. No stencilling is given.

Price: £5.99

48-377 Air War over Vietnam Pt.IX 1. A-1H, 137524, 'Little Annie Fanny' of the 6th Special Operations Squadron

48-372 Storms in the Sky Pt. VIII

• 3. R7752, PR•G flown by Sqn. Ldr. R.P. Beamont of No.619 Squadron. This machine is in the same scheme as the previous option, although it has a rather odd collection of marking types. The aircraft also has four 1' wide black and white ID bands beneath each wing. • 4. R8893, XM•M of No.182 Squadron in November 1942. This machine is in the same scheme as the first option, although the entire spinner and the extreme of the engine cowl are white. It has 1' wide black ID bands on the lower wing panels and a single yellow band on the upper surface. • 5. DN406, PR•F 'Mavis' of No.609 Squadron. This machine is in the same scheme as the previous option, although the spinner is sky and red. The decal sheet includes all the unique markings for each option along with a complete set of national insignia for one option and three sets of yellow wing leading edge markings.

flown by Capt. Don Kilgus and Capt. Ted Lowry of the 44th Tactical Fighter Squadron (TFS), 355th Tactical Fighter Wing (TFW) based at Takhli.

2. F-105F, 63-8301 flown by Capt. Vern Harris and Capt. Kim Pepperell of the 357th TFS, 355th TFW based at Takhli in 1968.

• 3. F-105G, 63-8302, 'Tough Cookie/Jefferson Aireplane/Half a Yard', of the 44th TFS, 355th TFW based at Takhli in 1968.



48-375 Takhli Thunderchiefs

48-376 Fw 190 Butcher Birds Pt. V

1. Fw 190A-8, 'Black 4' flown by Ltn.
Viktor Hiermann of 3./JG77 in the autumn of 1944. This machine is RLM 81/82 over 76 with the blue/white/blue RVD bands of JG77 on the aft fuselage and the engine cowl ring and spinner in black. The lower engine cowl is yellow.

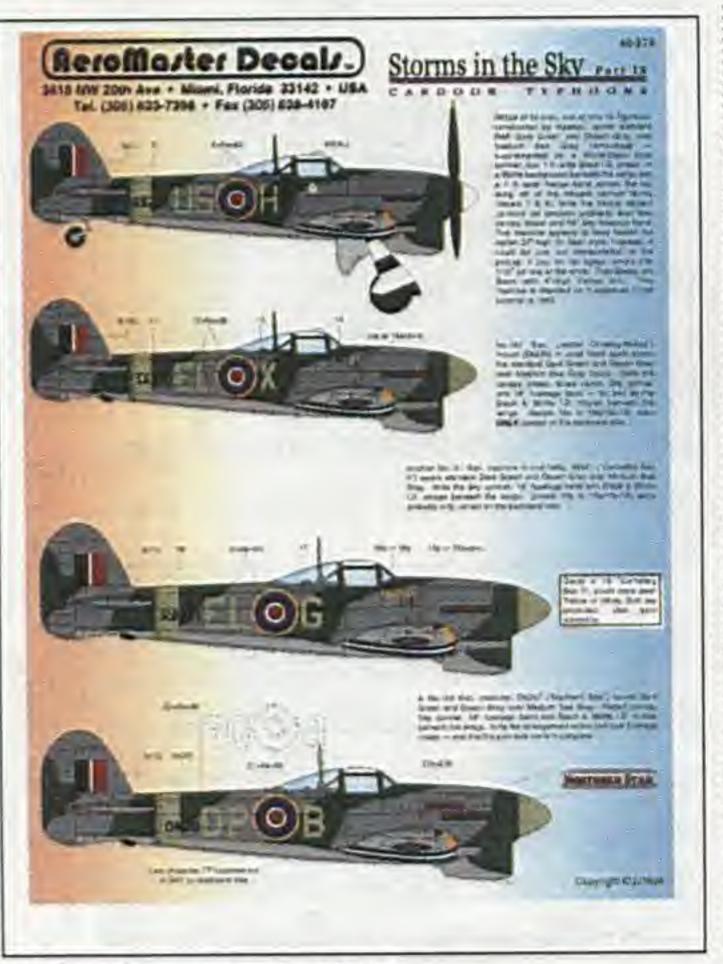
 2. Fw 190A-7 flown by Oblt. Ltn. Wilhelm Krebs the Technical Officer of 1./JG1 in January 1944. This machine is RLM 74/75 over 76 with the red RVD band on the aft (SOS), 14th Special Operations Wing
(SOW), based at Pleiku in 1967.
2. A-1H, 137609, 'Bad News' of the 6th
SOS, 14th SOW, also based at Pleiku, but in 1962.

• 3. A-1H, 134551, 'Cool Fool', flown by Capt. D. Miller of the 1st SOS, 56th SOW, based at Phanom in 1970.

4. A-1H, 39778, 'Bubbles 'n Bust', of the 602nd SOS, based at Phanom in March 1970.



Price: £5.99



48-374 Takhli Weasels

- 4. F-105G-1, 62-4446, 'The Silent Majority', of the 354th TFS, 355th TFW based at Takhli in 1970.
- 5. F-105G-1, 63-8311, 'Sam Fighter', flown by Maj. Bill Scott and Capt. Cliff Gollino of the 354th TFS, 355th TFW based at Takhli in 1970.

Each machine is SEA Tan, Medium Green and Dark Green over Grey. The sheet includes all the unique markings for each option plus national fuselage. The lower engine cowling is yellow, while the rest of the cowling is in white and black stripes. • 3. Fw 190A-6, 'White 7', flown by Maj. Erwin Bacsila of Sturmstaffel 1 based at Dortmund in January 1944. This machine is RLM 74/75 over 76 with black/white/black bands around the aft fuselage and the lower engine cowl in yellow.



48-377 Air War over Vietnam Pt. III

5. A-1H, 34609, 'The Good Buddha', of the 1st SOS, 56th SOW, based at Nakhon Phanom in 1968.

Each machine is Dark Gunship Grey, Dark Green and Tan over Light Grey. Option three has black under surfaces and option four has the engine cowl ring in white.

The decal sheet includes the unique markings for each option and national insignia for three machines.

Price: £5.99

48-373 Storms in the Sky Pt. IX

48-373 Storms in the Sky Part IX (Cardoor Typhoons)
1. R8224, US•H of No.56 Squadron.
2. EK270, EL•X flown by Sqn. Ldr.
Crowley-Milling in June 1943.
3. R8871, EL•G, 'Cemetery Bail II' of No.181 Squadron.

4. DN267, DP•B, 'Northern Star' of No.193
 Squadron

insignia and stencilling for three machines. Price: £5.99

11001 20100

48-375 Takhli Thunderchiefs
1. F-105D 'The Bald Eagle', 60-0375, flown by Col. Heath Bottomly of the 355th TFW based at Takhli in 1969.

2. F-105D 'The Frito Bandito', 59-1731 flown by Maj. Jose Olivera of the 355th TFW based at Takhli in 1970.

3. F-105D 'Cheese Maker', 62-4230 flown by Capt. Robert Amos of the 357th TFS, 355th TFW based at Takhli in 1968.
4. F-105D 'Old Crow II', 60-0375 flown by Col. Clarence Anderson of the 355th TFW based at Takhli in 1970. Each machine is dark Green, Medium

48-376 Fw 190 Butcher Birds Pt. V

4. Fw 190A-8, 'Blue 13', flown by Obst. Ltn. Walther Dahl of JG300 in November 1944. This machine is RLM 74/75 over 76 with the red RVD band on the aft fuselage and the lower engine cowl in yellow. The spinner is blue with a white spiral.
5. Fw 190A-7, 'White 20', operated by Sturmstaffel 1 based at Dortmund in

48-380 Helicat Aces

1. F6F-3, BuNo. 08926, 'White 37', flown by Lt. (j.g.) Eugene R. Hanks of VF-16 on USS Lexington in 1943.
2. F6F-5, 'White 99', flown by Cmdr.

Theodore Huge Winters of VF-19 on USS Lexington in 1944.

• 3. F6F-3, BuNo. 40090, 'White 9', flown by Lt. William Crawford Moseley of VF-1 on USS Yorktown in 1944.

• 4. F6F-3, 'White 7', BuNo. 04789, flown by Lt. (j.g.) Hamilton McWhorter of VF-9 on USS Essex in 1943.

 5. F6G-5, 'White 30' BuNo. 70680, flown by Lt. (j.g.) Blake Moranville of VF-11 on USS Hornet in 1945.

Published by

SAM PUBLICATIONS 24 Grove Place Bedford MK40 3JJ Telephone: (44) 0 1234 216016 Fax: (44) 0 1234 261251 Email: dmzee@kbnet.co.uk

PUBLISHER Steve Elliott EDITOR Richard A. Franks ASSISTANT EDITOR Steve Benstead **PRODUCTION & ART DIRECTION** Simon Sugarhood **AVIATION ILLUSTRATIONS** Steve Benstead; Michele Marsan; Anthony Oliver TECHNICAL ILLUSTRATIONS Richard J. Caruana EDITORIAL ASSISTANT L. S. Lever CONTRIBUTORS Richard J. Caruana; Peter Fearis;

Contents Volume 4 Issue 7

Editorial

The feedback I received about the last edition proved that the increase in colour in the magazine was appreciated. It makes the production of this title much easier if you do not have to consider what is in colour and what is mono, so in future the layout of the title will not be restricted by the colour separation. The next stage in our development will come in the next few months, but I will keep quite at present, as I do not want to let too much slip... yet! Once again I would like to ask for article contributors to our title, as I would like to increase the number of contributors we have as this allows the greatest coverage possible. If you would like to know more about what is involved, drop

me a line at the editorial address. I would once again like to ask all vehicle (car, truck and bike) modellers to get in touch with me to assist me with a project I am currently working on.

Well, I will sign off now until next month, as the tiling in the kitchen is calling me, along with all the painting. It's a real shame that my wife didn't appreciate my RLM 81/83 mottle over 76 for the kitchen.... I thought it was great!

Richard A. Franks Editor

odeller

International

Richard A. Franks; Michael Payne; Harry Woodman

Show REPORTER Robert Day

REVIEW TEAM

Peter Fearis; Paul G. Gilson; Paul Gold; Mike Jerram; Tom Mulligan; Don Robson; Mark Turner

ADVERTISING SALES

Boland Advertising, Tel: 01234 210539 PRE PRESS PRODUCTION

DMZee Marketing PRINT PRODUCTION Printed in the UK by Visa Press DISTRIBUTION USM (UK)

USM (UK) North American Distribution ADS Chicago (USA)

Contributions and photographic material are welcome, but must be accompanied by adequate postage to cover return. SAM Publications accept no responsibility for loss or damage to materials supplied.

© SAM PUBLICATIONS 1998

Articles, photographs and drawings published in Scale Aviation Modeller International are protected by copyright. Reproduction in whole or in part is forbidden without prior authority of the publishers.Opinions expressed by contributors and advertisers are not necessarily those of the editor or publisher. SAM Publications reserves the right to suspend or refuse any advertisement without giving reasons. Whilst every care is taken to avoid mistakes SAM Publications cannot be liable in any way for any errors or

News & Reviews

404... News Update

News from around the modelling globe

408... Previews

An initial look at the kits we have received for review

410... Reviews

Some of the latest kits, built by the Review Team



Features

434... Red Star of Moscow

Richard J.Caruana takes a look at the classic MiG-3 Russian fighter and includes scale plans and high quality colour artwork

> **440... Show Report** Robert Day reports from the Southern Expo





PUANHADA VE

omissions. Nor can the publisher accept responsibility for the bona fides of advertisers.

SUBSRCIPTIONS

Cheques/Money Orders in Sterling only made payable to SAM PUBLICATIONS and sent to the address above. Major credit card payment accepted by telephone. Subscription Hotline (44) 0 1234 216016

American Subscriptions from: WISE OWL WORLDWIDE PUBLICATIONS 4314 W, 238th St, Torrance, CA 90505, USA. Telephone: 310-375-6258 Fax: 310-375-0548 9am-9pm Pacific time, seven days a week - VISA/Mastercard accepted. Air \$72.00 Surface \$56.00 American shops and trade may obtain copies from Kalmbach Publications

Questions to the Editor or Contributors If you have a question or query you wish to raise with the Editor or any of the contributors to this magazine, they should be made IN WRITING to the SAM Publications address. Neither the Editor, nor any of the contributors, are at SAM Publications on a daily basis. The Editor regrets that he cannot be contacted during working hours at home, or at work and asks all enquirers to appreciate this fact and be patient. Please understand that the staff at DMZee Marketing/SAM Publications do not have access to the information you require and therefore cannot answer your questions on the phone. Please enclose a stamped SAE with all enquiries, if you anticipate a reply. Thank you.

418... Accessories

Some of the most recent products from Dekno, Precision Replicas, Invicta, 12 Squared, Gaso Line, Van's Scale Models, TAC Scale Dynamics, Aeroclub, Pacific Monograph, PART and Kazan

427... Decals

The latest sheets from AeroMaster, EagleCals, Cloud Master and the return of Carpéna 446... Re-issue Reviews

A look at some recently re-issued kits from Revell®, Tamiya, Emhar, Italeri and Modelist

456... Advanced Preview

We take a quick look at the new 1/48th scale Junkers Ju 88A-4 from Revell®

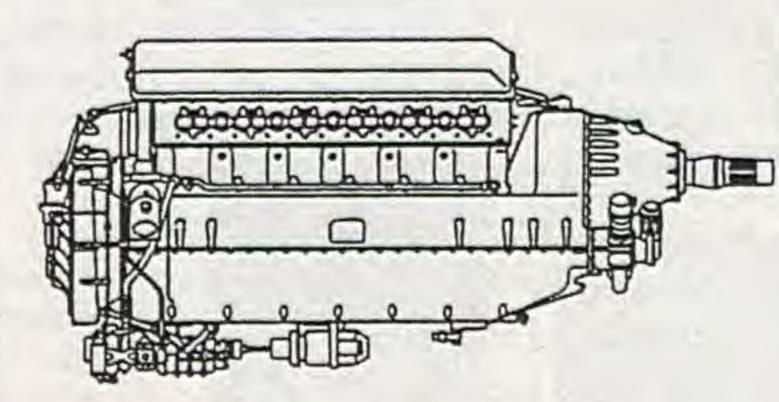
Regulars

458... The Bookshelf - including News Update 460... Clubs & Societies

461... Forthcoming Events & Events Diary 461... Readers' Classified Advertisements

449... Show Report Robert Day reports from the East

Midlands Model Show



442... Emperor's Wings

Part 8 – Peter Fearis continues his series with a look at the 'Flying Dragon' (Mitsubishi Ki-67 Hiryu)



452... Aeroplanatomy

Harry Woodman offers some additional information on the MiG-3 to compliment Richard J. Caruana's feature

Samples for Review

Scale Aviation Modeller is always happy to review new products within its pages. Any item which you feel is appropriate will be given due consideration for inclusion in the title. Any company, trade representative, importer, distributor or shop which wishes to have products reviewed within Scale Aviation Modeller should send them directly to the editorial address and clearly mark them for the attention of the Editor. Confirmation of receipt of the samples will be supplied if requested. For all international companies etc the above applies, but please ensure that the package is clearly marked for customs as a 'sample, free of charge' to reduce the risk of unnecessary delays. Thank you.

Company/Suppliers Address Details etc. Please note that the staff at DMZee/SAM Publications cannot help with general enquires about contact details for companies, importers or model shops whose products may be mentioned in Scale Aviation Modeller International if the address information is not included with the review etc.

Please check the advertisements in this journal for all suitable UK sources and only contact the firm directly if it is noted that there is 'no UK source'. We are sorry, but we cannot help with the details of companies which do not advertise in this magazine. *Thank you*.



454... Quick Build 1

Richard A. Franks builds the excellent 1/48th scale Nakajima J1N1 Gekko from Arba Productions






457... Colour & Marking Notepad Another selection of photographs from the files of Michael Payne


403

Decals



Options one, three and four are in the Sea Blue, Intermediate Blue and Off-White scheme, while options two and five are Glossy Sea Blue overall.

The decal sheet includes unique markings for each option, plus a set of national



148-020 SB2C Helldiver stencils

insignia for each type of colour scheme. Price: £5.99

148-020 SB2C Helldiver Stencils This half-sized sheet includes two complete sets of stencilling for the Curtiss Helldiver. Price: £2.79

148-021 Messerschmitt Bf 110 Stencils This set comprises two 1/4-sized sheets which offer two complete sets of stencilling for the Messerschmitt Bf 110.

Price: £1.99

Overall, all of these sheets are up to the usual high standards we have all come to expect from this source and I am sure that if the subject and scales are of interest to



148-021 Bf 110 stencils

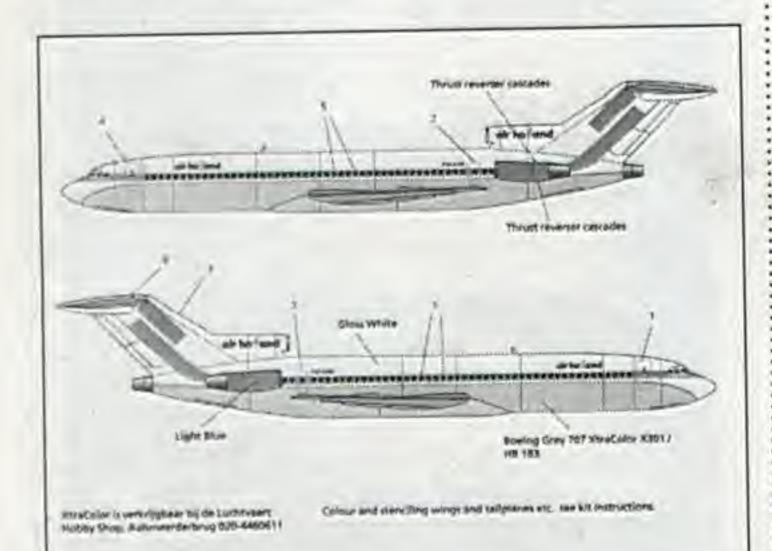
you, you will be happy with them. Our thanks to AeroMaster Products for the review samples.

Information

Worldwide Enquiries: AeroMaster Products, 3615 NW 20th Ave., Miami, FL 33142, USA Tel: (305) 633-7398 Fax: (305) 638 4197 **UK Importer:** Hannants (See AeroMaster advert elsewhere)

Latest from Cloud Master

The Dutch source of Cloud Master (Dutch Decals) have recently released a couple of new airliner sheets in both 1/144th and 1/72nd scale and samples of these have made their way to us directly from the manufacturer.




PH-BDO 'Jacob van Hee' PH-BDP 'Jacob Roggeveen' Boeing B737-406

PH-BDR 'Willem C. Schouten PH-BDS Joris van Spilbergen PH-BDT 'Gerrit de Veer' PH-BDU 'Marco Polo' PH-BDW 'Leifur Eriksson' PH-BDY 'Vasco da Gama' PH-BDZ 'Christophorus Colombus' The decal sheet contains the cheatlines, KLM logos and markings for one option, as well as the names of each of the above listed machines. The registration is only supplied as one complete set with all the individual letters to make it into any of



on 72/6

cheatlines, although I note that they are with the white lettering which is only applicable to the third and fourth options. One aircraft can be built from this sheet and a nice touch is the inclusion of the blue curtains as decals, so you can apply them inside the fuselage prior to assembly. Some conversion of the Heller kit will be required and the instructions do include diagrams and measurements to allow you to achieve this.



This is the option available on sheet 144/7



This is the decal sheet for 144/7

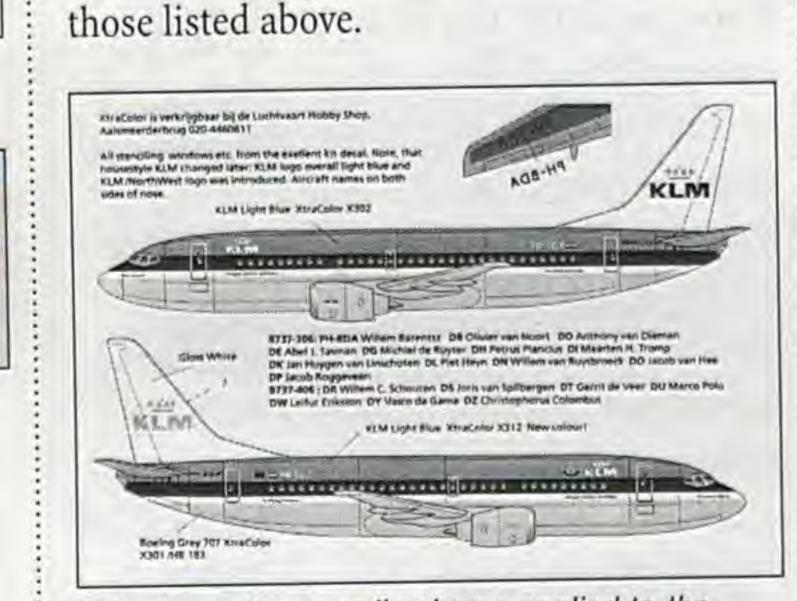
1/144th Scale

144/7. Air Holland B727-2H3

• 1. B727-2H3, PH-AHB of Air Holland. This aircraft is Gloss White on the upper fuselage and Boeing Grey 707 on the lower fuselage. The engine pods and wings are Light Blue.

The decal sheet includes all the unique markings for this machine as well as the fuselage cheatlines, red and blue tail stripes and windows.


144/8 KLM Royal Dutch Airlines B737-306/406 This sheet is designed for the Skyline kit and it offers markings for all of the 306/406 series operated by KLM. The machines therefore offered are: Boeing B737-306 PH-BDA 'William Barentsz' PH-BDB 'Olivier van Noort' PH-BDD 'Anthony van Diemen' PH-BDE 'Abel J. Tasman' PH-BDG 'Michiel de Ruyter' PH-BDH 'Petrus Plancius' PH-BDI 'Maarten H. Tromp' PH-BDK 'Jan Huygen van Linschoten' PH-BDL 'Piet Heyn' PH-BDN 'William van Ruysbroek'



This shows the overall scheme applied to the B737 which is covered on sheet 144/8



1/72nd Scale



This is the large decal sheet with 72/6

This is the DC-3C covered on sheet 72/7



This is the decal sheet for 72/7

72/7 Schreiner Airways DC-3C

· 1. Douglas DC-3C, PH-DAC of Schreiner Airways/Aero Contractors which was operated from 1962 to 1967. This aircraft is Dark Blue overall with the upper fuselage and vertical fin in white.

This option is designed for the Italeri kit and the decal sheet includes the fuselage cheatline, aircraft codes and company logos, plus the white framing for the windscreen.

Overall these sheets are of excellent quality. The colour density and registration were spot one and each image is very glossy with only a small amount of excess carrier film, so they should prove no problem to apply. Our thanks to Cloud Master for the review samples.

72/6 KLM DC-6 (early scheme)

• 1. DC-6, PH-TDI (later PH-TPI) of KLM based at Schiphol in 1948-9. This machine is in the scheme applied for delivery to KLM and as seen when the machine was test flown in the USA. It is natural metal overall with the striped rudder and dark blue cheatlines down the fuselage and on each engine nacelle.

 2. DC-6, PH-TPT, 'Prinses Beatrix' of KLM based at Schiphol in 1948-9. This machine is in the same overall scheme as the previous option although the royal crown has been inserted into the fuselage cheatline and there are areas of the wing

which are painted grey.

· 3. DC-6, PH-TPP, 'Prinses Margriet' based at Schiphol in 1948-9. Once again this machine is bare metal overall, with grey panels on the wings but it also has the upper fuselage decking and the lettering on the cheatlines done in white. · 4. DC-6, PH-TPI, 'Prinses Irene' based at Schiphol in 1948-9. This machine is bare metal on the lower fuselage and parts of the wings but the entire upper fuselage and vertical fin are white.

The decal sheet includes the unique markings for each option plus a set of


Information

Worldwide Enquiries: Cloud Master, Dutch Decals, Kerstraat 2, 2471 AP Zwammerdam, The Netherlands. Tel/Fax: 0031 0 172 615372 **UK Source:** Hannants (See AeroMaster advert)

Decals

Carpéna Returns

The name of Carpéna is well established in the decal world, although of late the range has been out of production and stocks have diminished. This has all changed, production has recommenced and four of the latest sheets have made their way directly to us from the manufacturer.



1/48th Scale

48.55 T-6 Français - Part 1

 1. Harvard Mk IV, 51-17157, 'H-10', of École de Pilotage Marrakech, based at Maroc in 1959. This machine is yellow overall with a matt black anti-dazzle panel. 2. T-6G, 51-4915, 'RM' of Escadrille EALE 8/72 based at Tebessa, Algeria in 1957. Once again this machine is overall yellow with the matt black anti-dazzle panel.



The decal sheet includes all the unique and national insignia for each of the five options.

48.60 Cocardes Aéronautique Navale 1977/87 - Part 1

This sheet contains seventy-six roundels in seven sizes for the following types: Fouga CM.175 Zephir
 Sud Alouette III • Mudry CAP 10 • MS 880 Rallye • Dassault Falcon 10M • MS 760 Paris · Breguet 1050 Alize · Douglas DC-6.

48.61 Cocardes Aéronautique Navale 1977/87 Part 2

This sheet contains twenty-five roundels in



Sheet 72.72 offers roundels for a number of French Naval subjects

1/72nd Scale

72.72 'Cocardes Aeronautique Française' - Part 1 (1977/87)

This sheet offers a mass of roundels in twelve diameters suitable for French Naval machines and the types covered by the sheet are as follows:

 Fouga CM.175 Zephir • Sud Alouette III • Mudry CAP 10 • MS 880 Rallye · Aérospatiale Lynx · Embraer Xingu • Dassault Falcon 10M • MS 760 Paris • Breguet 1050 Alize • Nord N262


 $\Theta \Theta$ 000 $\Theta \Theta \Theta$ Θ Θ

French Naval roundels for a selection of types are offered on sheet 48.60

· 3. T-6G, 51-14440. 'WI' of Escadrille EALA 13/72 based in Algeria in 1961. This machine is yellow overall with the black anti-dazzle panel, a red spinner and sharksmouth on the engine cowl. • 4. T-6G, 4902993, Escadrille EALA 7.72 based in Algeria in 1961. This machine has the engine cowl and aft fuselage in yellow, with the mid-fuselage section and wings in

matt silver.

• 5. T-6G, 51-4781, Escadrille EALA 14/72 based in Algeria in 1960. This machine is



A selection of the larger style of French Naval roundels are offered on sheet 48.61

 Nord 2504 Noratlas • Lockheed P2V-7 Neptune · Douglas C-47 Dakota · Douglas DC-6.

Overall these sheets are of excellent quality. The images are well printed, with good register and I noted no excess carrier film. The T-6 sheet will certainly smarten up the new Occidental kit and I can think of




Dakota · Lockheed P2V-7 Neptune.

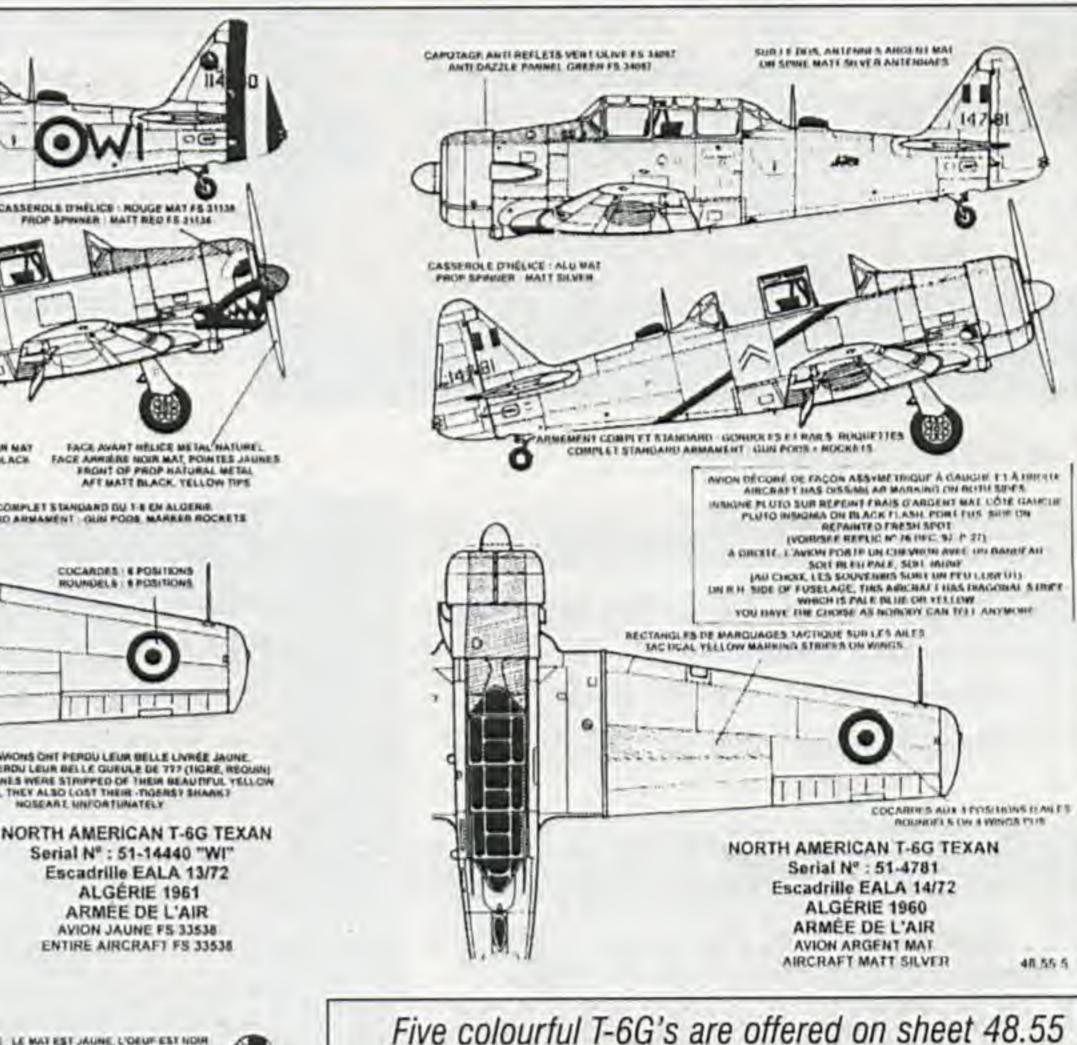
Noratlas · Breguet Atlantic 1 · Douglas C-47

Fregate • Douglas DC-6 • Nord 2504

matt silver overall.

three of the options off that sheet that I





would like!

All of the Carpéna range is now printed in Portugal and stocks are held in the UK by Hannants and the price should be approximately £4.99 each. Our thanks to Carpéna for the review samples.

Information

48.55-

Worldwide Enquiries: Carpéna, Colorado Modelismo & Decalcomanias Lda, Apartado 1037, 167- Vermoim, 4470 Maia, Portugal. Tel/Fax: 351 2 902 53 49 Email: colorado@decalco.com **UK Source:** Hannants (See AeroMaster advert elsewhere)



SM818 Fairey Swordfish Mk.2 SM815 Supermarine Walrus Mk.2 SM866 Curtiss SC-1 Seahawk Merri SM886 Me 262A "Hi-Tech" SM889 II-2 Stormovik (with skis) Merri SM891 Spitfire Mk.VI "Hi-Tech Plus"	1/48 1/48 1/72 1/72 1/72 1/72 1/72	£5.99 £5.99 £4.99 £5.95 £6.95 £5.95 £5.95 £2.99
0201-1 Curtiss P-40K ("VISTA" brand) 0202-1 Fairey Fulmar Mk.I ("VISTA" brand)	1/72	£2.99
Many others available : send SAE for fu	ull list (re	ef SM)
For free catalogues/lists etc state interest & POCKETBOND LTD (Dept SAI	M/B/07/	98)

PO BOX 80, WELWYN, HERTS, AL6 OND Exclusive UK Distributors Trade Enquiries Welcome Tel 01707 391509 : Fax 01707 327466 http://www.btinternet.com\~pocketbond

Aero Master KMC & AMP, proven Aero Way of the bes www.AeroMaster.com www.Har NEW Batch of Colors on the Way!! The new colors (listed below) are now in production. They should be available late April! Please Do Not order until then. Warbird Acrylic Colors.

1213 Green II Verde Mimetico
1214 Dk. O.D. Verde Oliva Oscuro
1215 Sand 4 Nocciola Chiaro
1216 Tan 4 Giallo Mimetico
1217 Brown Bruno Mimetico
1218 Int Green Verde
Anticorrosivo

+- 1260 Red Brown Earth +- 1261 Tan +- 1262 Medium Green +- 1263 Dark Green +- 1264 Undersurface Blue Gray +- 1265 Undersurface Gray +- 1266 Air Superiority Gray +- 1267 Stone +- 1268 Radome/Hub Green * Needs Gloss Coating +- Needs Semi-Gloss Coating -- May Require Gloss/Semi-Gloss Coating

U. S. Modern 1063 Dk. Gunship Gray FS 36081 1064 Dk. Mod Eagle Gray FS 36176 1065 Lt. Mod Eagle Gray FS 36251 * 1066 Dk. Gull Gray FS 36231 1067 Lt. Gray FS 36495 1068 ADC Gray FS 16473

Japan WW II 1084 Aotake +-1085 Overall Gray 1086 A/N ID Orange/Yellow 1087 Mitsubishi Cowl Blue/Black 1088 Kawanishi Green Russia WW II 1190 Lt. Gray 1191 Dk. Gray 1192 Earth Brown FS 30219 1193 Topside Green 1194 Lt. Blue FS 35414 1195 Dk. Gray II FS 36081 Italy WW II 1210 Gray I Grigio Mimetico

1210 Gray I Grigio Mimetico 1211 Gray II Grigio Azzurro 1212 Green I Verde Mimetico Finland WW II 1230 ID Yellow 1231 Olive Green 1232 Lt. Blue

WARSAW Pact

Available at the finest hobby stores "world wide". Experience the difference! 1/2 oz color bottles £1.90 Warbird Acrylic Colors™ Licensed POLLY Scale™ Colors from Floquil-Polly S Color Corp.




New Releases

+---

1	Price (Codes
	A-£ 1.99	E-£ 7.99
	B-£ 4.50	F-£ 8.99
	C-£ 5.99	G-£ 9.99

C



72-032 Recon Birds

1: Msqto PR Mk. XVI (NS644), 680 Sq., 1944 2: Msqto PR Mk. XVI 653 BS, 25 BG, 1944 3: F-5E-2-LO "Lanakila", 7 PRG., 1944 4: F-5E-2-LO , 33 PRS, 10 PRG., 1944 4: Spit Mk. I PR, Heston, 1940 5: Spit Mk. IV PR, 1 PRU, 1942

72-156 Lancaster Bombers Pt. I

1: Lanc B. Mk. III, "Mickey Moocher", 61 Sq 2: Lanc B. Mk. I, "Oor Wullie", 100 Sq 3: Lanc B. Mk. III, (LM550), 166 Sq 4: Lanc B. Mk. III, (LM624), 57 Sq

72-157 Lancaster Bombers Pt. II

1979/27

1: Lanc B. Mk. X, (KB772), RCAF, 419 Sq 2: Lanc B. Mk. III, (PB150), RCAF, 625 Sq 3: Lanc B. Mk. I, "Admiral Prune", 106 Sq 4: Lanc B. Mk. III, (ME499), 166 Sq

48-134 Mitchell Collection Pt. II

C

1: B-25J-11, "White Wing", 501 BS, 345 BG 2: B-25J-11, "Miss B Havin", 498 BS, 345 BG 3: B-25J-11, "Cactus Kitten", 501 BS, 345 BG

F 48-361 IJNAF Hinomaru Col. Pt. II C

Two decal sheets with Hinomarus for the following aircraft:

Grace, Val, Zero 21, Zero 52

C

C

48-374 Takhli Weasels (F-105)

1: 105F, "Sinister Vampire", 44 TFS, 355 TFW 2: 105F, "Jinking Josie", 357 TFS, 355 TFW, 1968 3: 105G, "Tough Cookie...", 44 TFS, 355 TFW, 1968 4: 105G, "Silent Majority", 354 TFS, 355 TFW, 1970 5: 105G, "Sam Fighter", 354 TFS, 355 TFW, 1970

48-368 ETO Mustangs

1: P-51D "Estrellita III", 385 FS, 364 FG, 8 AF 2: P-51D "Hoo Flung Dung", 382 FS, 363 FG, 9 AF 3: P-51D "Stinky", 369 FS, 359 FG, 8 AF 4: P-51D "Bengal Lancer", 503 FS, 339 FG, 8 AF

C 48-375 Takhli Thunderchiefs (F-105)

1: 105D, "Bald Eagle", Col. H. Bottomly, 355 TFW 2: 105D, "Frito Bandito", 357 TFS, 355 TFW 3: 105D, "Cheese Maker...II", J. Olvera, 355 TFW 4: 105D, "Old Crow II", Col. C. Anderson, 355 TFW 5: 105D, "Lead Zeplin", 354 TFS, 355 TFW, 1970

C 48-372 Storms in the Sky Pt. VIII-Cardoor

Typhoon IA, "Farguhar IV", 56 Sq
 Typhoon, Wing Leader Guillam, "Penny"
 Typhoon, Sqn Leader Beamont, 609 Sq
 Typhoon, (R8893), 182 Sq, 1942
 Typhoon, "Mavis", (DN406), 609 Sq

C 48-373 Storms in the Sky Pt. IX-Cardoor

1: Typhoon, "Land Girl", (R8224), 56 Sq, 1943 2: Typhoon, Sqn Ldr Crowley-Milling, 181 Sq 3: Typhoon, "Cemetery Bait II", 181 Sq, 1943 4: Typhoon, "Northern Star", (DN267), 193 Sq 5: "Donal Duck", Sqn Ldr Taylor, 195 Sq

C 48-376 Fw-190 Butcher Birds Pt. V C 48-377

1: Fw-190A-8, Lt. V. Hierman, 3./JG77 2: Fw-190A-7, Lt. W. Krebs, 1./JG1, 1944 3: Fw-190A-6, Maj. E Bacsila, Sturmsraffel 1 4: Fw-190A-8, Obst. Lt. W. Dahl, JG300 5: Fw-190A-7, Sturmsraffel 1, 1944

C 48-377 Air War Over Vietnam 9 - A1H Pt. 3

1: "Little Annie Fanny", 6 SOS, 14 SOW, 1967
 2: "Bad News", 6 SOS, 14 SOW, Pleiku, 1962
 3: "Cool Fool", 1 SOS, 56 SOW, 1970
 4: "Bubbles n Bust", 602 SOS, 1970
 5: "Good Buddha", 1 SOS, 56 SOW, 1968

48-380 Hellcat Aces

F6F-3, Lt. U. Hanks, VF-16, 1943
 F6F-5, Cmdr. T. Winters, VF-19, 1944
 F6F-3, Lt. W. Crawford Moseley, VF-1, 1944
 F6F-3, Lt. H. McWhorter, VF-9, 1943
 F6F-5, Lt. B. Moranville, VF-11, 1945



Stencils*

 148-020
 SB2C Helldiver Stencils
 £2.79

 148-021
 Bf-110 Stencils
 £1.99

*With each set, 2 aircraft can be built.

Harbour Road, Oulton Broad Lowestoft, Suffolk, NR32 3LZ, England Tele: Lowestoft (01502) 517444 Fax: (01502) 500521

Complete range of AeroMaster Products and Kendall Model Products is available from HANNANTS.

Illustrated AeroMaster decal catalog for £2.50.

Postage Rates: Overseas postage at cost. UK as follows: Decals- Under £3.00 add 40p. Over £3 post free. Paints – 10% of order value, minimum £1.00. Minimum order 6 bottles. Kits – Under £20 add £2.50; Under £75 add £4.00; Over £75 post free. Catch us on the Web www.AeroMaster.com KMC & AMP Trade Inquiries Invited

the best combination your money can buy.

t is available to you




KENDALL **MODEL COMPANY, Inc.**


www.KMCMiami.com ants.co.uk

The 'THUD's' are coming!!

Now



48-4022 F-105D THUNDERCHIEF Update Set



48-4024 A-1 H/J SKYRAIDER Update Set

Not so long after we released an improvement set for Monogram's A-1 H/J SKYRAIDER, Tamiya surprized us with a more accurate model of this famous Vietnam figther. A beautiful model, with only a few shortcomings. The biggest part missing is the "Yankee" escape system, as used by the Air Force. True, the box art shows a Navy plane, but it is doubtful they will change the parts when they release it as a USAF "Sandy". Check our set at left, especially adapted for Tamiya's kit.

Some more future releases: 48-4023 MeBf109/E3 Update set /Tamiya 48-5094 F-8 Crusader Correction Set /Monogram /a set to correct the stance of Monogram's kit (sits too low), also including the belly airbrake with housing and front main wheel well bulkheads.

48-5095 F-4F PHANTOM Unslotted Stabilators /Hasegawa 48-5096 "Yankee" Ejection Seats /USAF- Skyraider 48-6023 F-4E PHANTOM Cockpit Set

Check for prices of these sets on Hannants' webpage.



100

MiG-3, red '12' of an unidentified unit, in the white winter scheme. Note that the engine cowling and spinner are natural metal while upper wing outer panels are red – no upper wing stars

MiG-3, white '04', 7th Fighter Aviation Regiment of the Soviet Air Force, flown by Capt S.N. Polyakov on the Leningrad Front, summer 1941. Plain stars on upper wing surfaces

.



MiG-3, white '67' probably of the 7th Fighter Aviation Regiment, 1942. Note the stars on fuselage, tail and upper surface have a black outline

© Richard J. Caruana - 1998

ontact with readers, especially through their feedback, is one of the greatest sources of new material. Some years ago I had published a feature about a Soviet World War II fighter in another publication and shortly after, through the post, comes a Russian book, with extensive details about the aircraft in question. However, what caught my eye was equally extensive detail about another favourite of mine, the MiG-3 and it took me some time to digest the contents. For there appeared to be not one, standard version but two distinct ones. This was something which, at that time, I had not noticed anywhere else. Although I cannot claim that this is the first western magazine to come out with this discovery, it could very well be! So bear with me till the end.



Just prior to the outbreak of the Second World War, the Upravlenie A line up of MiG-3s, the majority of which are wearing white winter camouflage with red upper wing surfaces. The first two examples in the foreground are of the 'lengthened' version (RJ Caruana Archives)

Voenno-Vozdushnykh Sil (UVVS -Administration of the Military Air Forces) issued a specification for a single-seat interceptor to be powered by the Mikulin AM-35 engine. In typical Soviet practice of that period, Artem

Mikoyan and Mikhail Gurevich (MiG) went to design and produce the smallest possible aircraft around a revolutionary aero engine, the AM-35 twelve-cylinder vee liquid-cooled engine which developed 1,350hp for take off and 1,200hp at 6,000m. Main emphasis was on the best high-altitude performance possible, based on the premise that the AM-35 was the most powerful Soviet aero-engine of its time, one which could beat practically any other anywhere else. Its only drawback was its power/weight ratio which at 1.63kg/hp was exceptionally high.

Design of the I-200 began in 1939 and the first prototype of three was complete within four months. Test pilot AN Yekatov performed the first flight on April 5, 1940 and by May 24 a maximum level speed of 648.5km/hr at 7,000m had been reached. During another trial some time afterwards, Yekatov lost his life in the MiG but this did not deter the completion of official acceptance trials in August; in fact mass production under the designation of MiG-1 had already been under way at Factory Nº 1 and when it entered service with the Voenno-Vozdushnye Sily (VVS -Military Air Forces) it was claimed that it was the fastest military aircraft in service in the world. The speed with which the aircraft had been designed and developed meant that a number of important factors had been overlooked. Though performance was superlative, manoeuvrability and handling was generally considered to be poor. High

The MiG-3

What never ceases to amaze an aviation researcher is that, when all seems to have been said and written about a well-known aircraft, a surprise pops out of the proverbial 'magician's hat'. And the Mikoyan and Gurevich MiG-3 is a case in point. All the established references consulted seem to agree on a standard history, yet out comes a Russian source to give us a new look at this fighter which, though not as successful as any of the Yak series, formed an essential element of Soviet air power at the time of the German invasion. Richard J. Caruana discusses and illustrates some relatively recent discoveries about this beautiful fighter.

wing loading coupled with a short fuselage, so reminiscent of the Polikarpov engaged, was the main source of the problem. While that concept retained the weight of the aircraft down, longitudinal stability suffered.

Another weak feature was the position of the cockpit in line with the trailing edge of the wing, due to the long engine, which resulted in very poor down and forward view. Visibility whilst the aircraft was on its tail was absolutely nil, making take-offs and landings a cumbersome, hazardous affair. Due to the overall weight, armament was on the light side, consisting of one 12.7mm BS machine gun with 300 rounds and two 7.62mm ShKAS machine guns with 375 rounds per gun mounted over the engine.

Improving the Breed

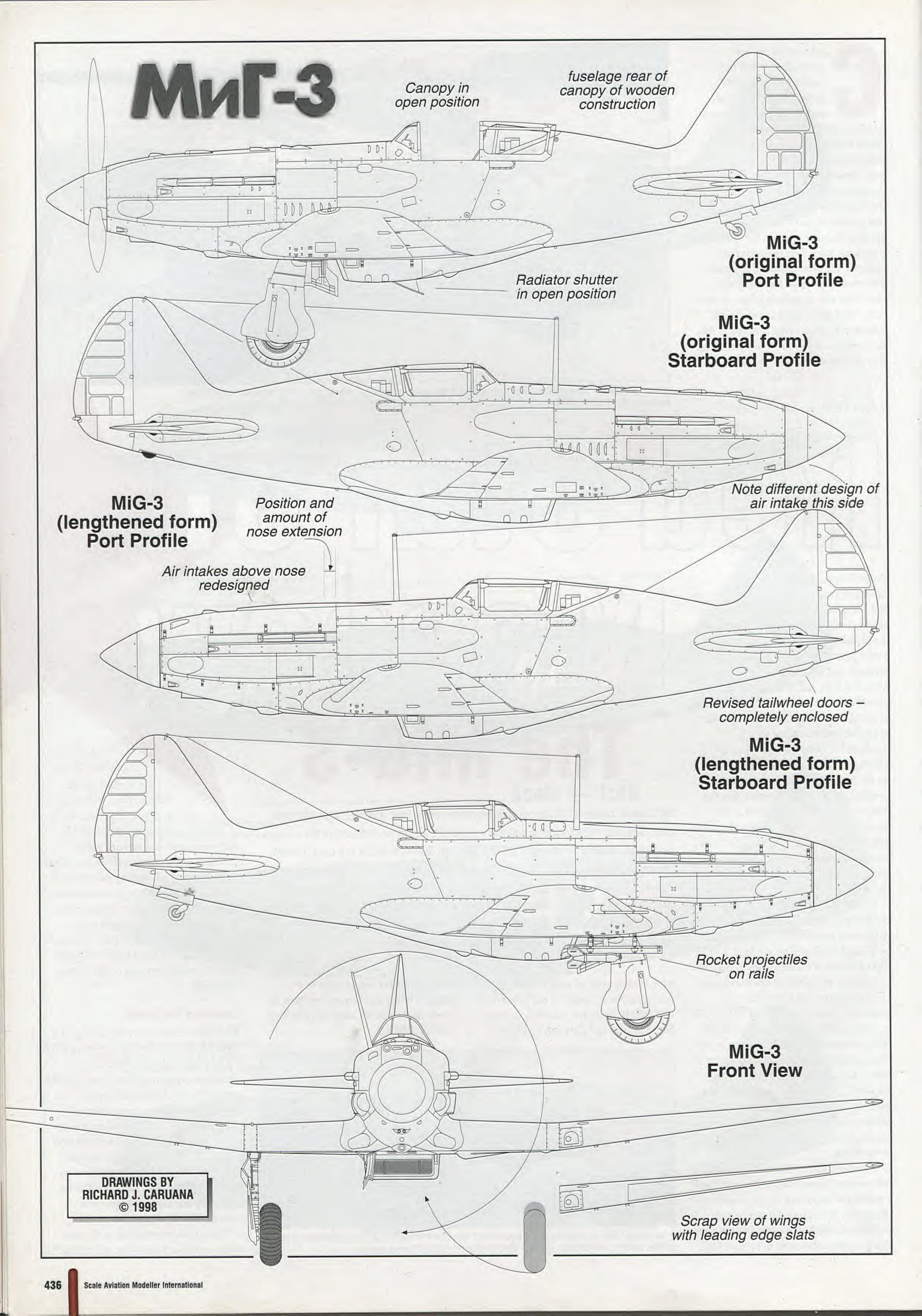
I-16 (SAMI Vol.3/4, April 1997) on which both Mikoyan and Gurevich had been

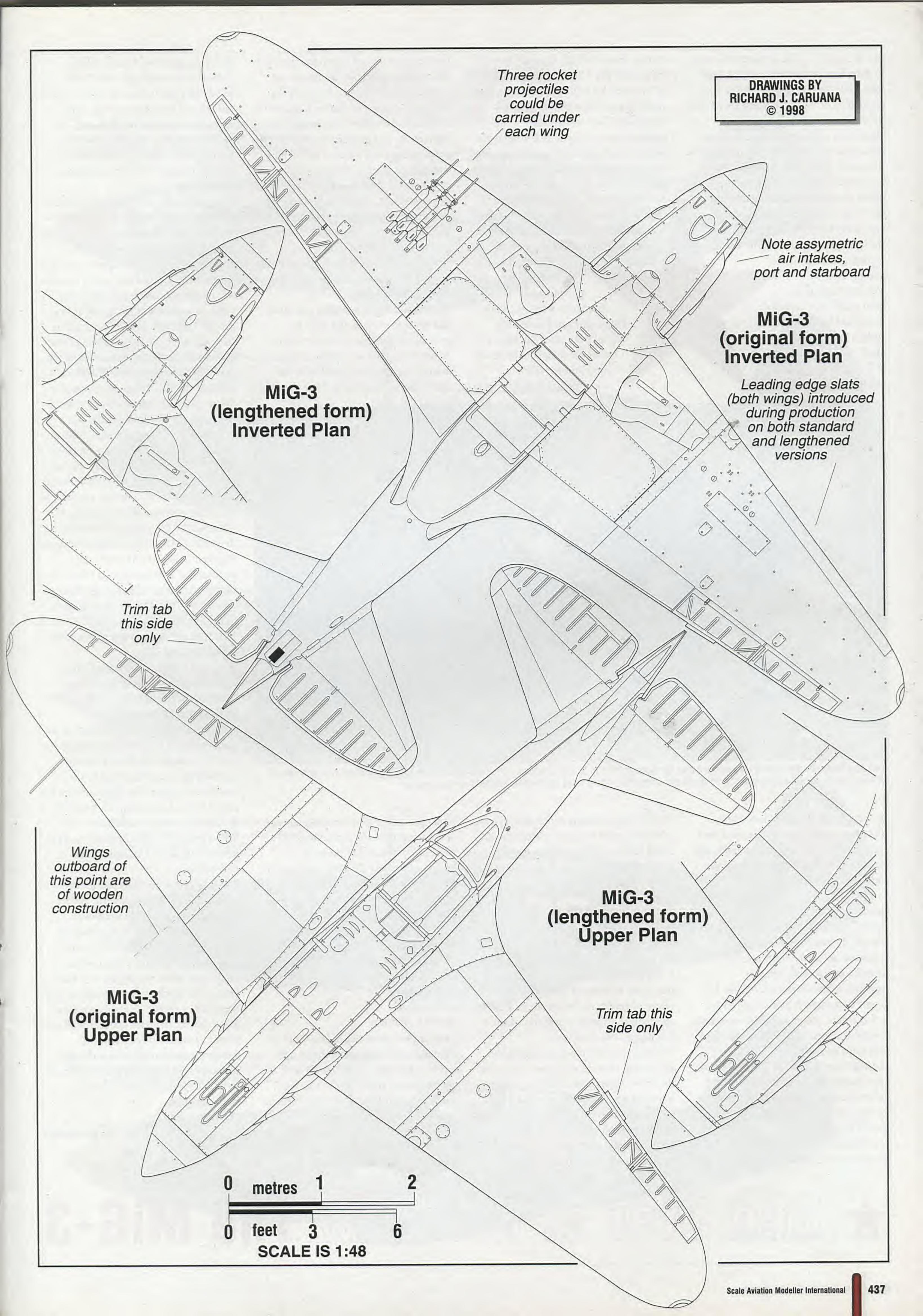


A 'lengthened' MiG-3, identified by the long fairings aft of the gun muzzles, in the green/brown upper surface scheme. The fusleage stars are thinly outlined in black (RJ Caruana Archives) While the first MiG-1s were joining VVS units, *Opytno Konstruktorskoe Byuro* (OKB – Experimental Design Bureau) was already working to improve what basically promised to be a valid interceptor. Improving handling characteristics, especially during diving attacks, was the major goal. Progressively it became clear that a new generation of fighters was going to emerge. Given the designation MiG-3, the new machine differed little externally but subtle changes were introduced.

The mixed construction of this lowwing cantilever monoplane was similar to

435





that of the MiG-1. The forward and centre fuselage was formed from welded steel tube while the rear fuselage was of wooden construction, a choice forced on the designers by the shortage of aluminium alloys in Russia at that time. Duralumin skinning was thus restricted to the closely cowled engine, and as far back as the bulkhead, just aft of the pilot's cockpit seat. Similarly clad was the wing centre-section which practically formed an integral part of the fuselage structure. Within this section were housed the two 150-litre fuel tanks, a third of 110-litre capacity was placed between the

sources quote the VISh-61) and range of the aircraft was 1,250km, an increase of 500km over that of its predecessor, while overall gross weight increased only marginally. There was also an improvement in speed which now topped 640km/hr at 7,800m. Armament remained the same though provision was now made for six RS-82 rockets under the wings, or two 100kg bombs. A trial installation of two Beresin machine-guns in gondolas under the wing was tested but not generally adopted. Rear view from the cockpit was improved by providing two triangular windows, while the canopy could slide back; initially the latter had been a

feed the guns. In fact it is in this area, just behind the engine, that the rounds are stored. My assumption is based on the fact that a number of intakes found on the original MiG-3 above the fuselage, between the gun breeches and the cockpit, were removed and replaced by two long streamlined fairings. So some form of modification could have taken place in this department. The exhaust stacks were also slightly modified. The foremost stack was now faired into the engine cowling, with just the stub end visible. Another major feature of the new MiG-

3, which Russian sources simply refer to as 'lengthened version', was the introduction of wing leading edge slats, also fitted to some earlier MiG-3s probably on the field or during major rather sluggish and difficult, raising considerable complaints from Soviet pilots. This was no fault of its own, as the aircraft had been designed for high altitude operations. Aware of this, *Luftwaffe* fighters lurked at low levels, forcing Soviet fighters down to their altitude thus forcing them to fight at a disadvantage.

Gradually, the MiG-3 was transferred to the Protivovozdushnaya Oborona (PVO -Anti Aircraft Defence) as a point defence interceptor. With the advent of the superlative Yak series of fighters, and later the powerful LAGG-3 and -5, the aircraft was relegated to secondary duties and production ceased in the spring of 1942, though 3,322 MiG-3s had been built by then, following the 100 examples of the earlier MiG-1. Another reason for this was that production of the AM-35A which powered the MiG fighter was stopped in favour of the AM-38, which was given higher priority for fitting in the Il-2. This was not the end of the MiG-3 in service, as it went to replenish units which were still fighting with the old I-16, and in some cases, the two types could be found operating within the same air regiment or squadron. Amongst others, the MiG-3 equipped the 12 Gvardeiskii Istrebitel'nyi Aviapolk (GIAP - Guards Fighter Aviation Regiment), the 16 GIAP under the command of A. Pokryshkin, 2 GIAP, 1 GIAP VVS Northern Fleet, 32 Istrebitel'nyi Aviationnyi Polk (IAP - Fighter Aviation Regiment) of the Black Sea Fleet, 27 IAP, 28 IAP, 34 IAP and two test pilot's units, the 401 and 402 IAP. Special mention of Guard's Colonel Aleksandr Pokryshkin is due, as apart from being a famous Soviet fighter ace he was instrumental in avoiding a catastrophic defeat to Soviet troops in the Rostov-on-Don area. During a routine sortie he spotted Von Kleist's Panzers amassed for a surprise attack which would have certainly wrought havoc to the Soviet Army at such a delicate phase of the conflict. Another ace who flew the MiG-3 was AV Shlopov who early in 1942 formed part of 6th IAP, Moscow Air Defence Zone. The MiG-3 is certainly one for the lover of the exotic and esoteric, and its pleasing lines will grace any model collection. It has worn some wonderful colour schemes, starting with the twotone green of the early period, which progressed into a brown/green scheme. From 1943 onwards, those aircraft which remained in service received a uniform green coat on all upper surfaces, while in winter a temporary coat of white distemper was applied, with red upper surfaces of the outboard wing sections to facilitiate identification in case of a forced landing.

pilot's cockpit while a fourth of 235 litres was placed below the cockpit floor

cockpit firewall and the

course for complaint by Soviet pilots and was often discarded, thus preferring to maintenance; this was simple to achieve through the interchangeability of the outer wing panels. Due to these slats, the



Apart from being effective fighting machines in the air, Soviet aircraft had to be able to operate from rough terrain. Here a MiG-3 is pushed into the shelter of the woods at the edge of the flying field, providing it with shelter from prying recce planes flying overhead (RJ Caruana Archives)

bringing the total to 645 litres. These tanks were made of aluminium, and were protected with layers of rubber and tough cord fabric. A plate of 9mm armour was placed behind the pilot's seat.

Outer wing panels, whose dihedral was increased over that of the MiG-1, were entirely constructed of wood covered with delta ply as were the vertical and horizontal tail units, which gave the aircraft a very smooth external appearance. The fin was offset some 1.5° to port to counteract torque. All control surfaces were, however, metal framed and covered in fabric. Split trailing edge flaps were fitted under the wing. The sturdy undercarriage, which had a wide track of 2.8m, completely retracted inwards and was enclosed by main doors attached to the legs and smaller doors hinged to the aircraft's centreline.

fly in an open, draughty cockpit. Radio fit, whenever carried, varied between the RSI-3 and RSI-4; a radio mast was usually fitted offset to starboard just ahead of the windscreen.

Further Improvements

And here we come to the improved version of the MiG-3. The exact reason for the main modification which is described below is not known, but one could guess that it was introduced to improve the centre of gravity of the aircraft, in a bid to overcome the handling qualities which had dogged this machine. While retaining the same engine, this was moved 15cm forward from the end of the firewall. This means that the tubular structure which carried the AM-35, and which was bolted to this firewall, must have been redesigned. This could also have had a secondary purpose, that is to increase space for additional rounds to

pitot tube on the starboard leading edge of the wing had to be repositioned on a short pylon attached to the wing undersurface thus allowing clearance for slat actuation. Another recognition feature of this new version was the deletion of louvers in the lower side panel aft of the engine firewall, and new doors which completely enclosed the tailwheel instead of the earlier ones which had a cut-out, leaving part of the tailwheel visible outside.

Service History

A VISh-22E three-bladed variable pitch propeller became standard fit (western Early in 1941, deliveries of MiG-3s to air force regiments began, and the aircraft was found to compete effectively with enemy aircraft above 5,000m (16,500ft) until the end of 1942 when better fighters began to appear on the Russian Front. Below 4,000m it could not hold its ground despite of its superior speed, and closer down to the ground controls became

Richard Q. Carnana

* Red Star of Moscow The Mig-3



СМЕРТЬ НЕМЕЦКИМ ОККЫЛАНТАМ

Scale — 1:48

MiG-3, of an unidentified unit, 1942. Brown/green upper surface camouflage with stars thinly outlined in white. Note the patriotic slogan on the rear fuselage in white

MiG-3, of the 6th Fighter Aviation Regiment, winter 1941-1942, in temporary white distemper paint on upper surfaces. Slogan on the fuselage side in red. Only half of the outer upper wing panels are red – no upper wing stars



News Update

Hasegawa

1/72nd

Re-issued in late May were the F-111D/F (£13.99), FB-111A (£13.99), Focke Wulf Fw 190A-6 Nightfighter (£8.99) and Hurricane Mk I in Finnish Air Force markings (£8.95).



The Bristol Beaufighter Mk VI was previewed last month (See Vol 4 Iss 5 Page 342) and will be on sale in the UK by the time this is read. Due at the same time will be the EKA-3B Skywarrior (£19.99) and Mitsubishi F-2A (FSX).

Sinifer 1/48th

This manufacturer is due to produce the lovely Latecore 298 seaplane as a resin kit in the near future. Decal options will include those of French Air Force, Vichy and Luftwaffe machines.

We have no confirmed UK price or release date as yet.

Bilek 1/72nd New injection moulded kits of the Aero

New injection moulded kits of the Aero L-29 Delfin and L-29R/RS Delfin are due soon. Each kit will retail for £6.75



Airfix

1/72nd

Back once again, and welcomed by many I am sure, is the good old H.P Hampden kit and it retails for £7.99.

Fujimi

1/72nd

A number of kits have been re-issued by this source. In this scale there are the MH-



1/72nd

Apart from the P-51 and A-10 previewed elsewhere Italeri has also released the F/A-18E Super Hornet. The kit is all-new and retails for just £7.99.



Due in August will be a new set of WWII pilot figures (£5.00) and the Focke Wulf Fw 190A-7 (£8.99)



1/48th

Due by the time this is read will be the Hurricane Mk IID (£16.00), Junkers Ju 87D-5 Stuka (£17.50), F-16A Royal Dutch Air Force '45th Anniversary' (£10.75), Messerschmitt Bf 109E-4/7 Jabo (£15.00). Also due will be a set of pilot figures. The set will retail for £9.00 and will include Japanese, Luftwaffe, USAF and RAF examples.





1/72nd

A new kit of the Aeritalia G 222 is due from this source. The kit will be resin with vacformed clear parts and etched brass details. Decals included will be for Italian and USAF machines, as well as a machine operated on behalf of the Red Cross.

Daedalus 1/72nd A new resin kit of the Swedish license built Morane Saulnier Type L in the form of the Thülin D (Early) is due from this source. 53J 'Desert Storm', A-7D Corsair (£7.99), Junkers Ju 87D-5/8 (£8.99), AH-1S Tow Cobra, AH-1J Sea Cobra and UH-1N Iroquois at £10.99 each.

1/48th

Re-issued in this scale are the F-15 'Tiger Meet' (£24.99), Bf 109G-14/AS, K-4 (£17.99 each), Bf 109G/K, A6M2 Zero, P-51D, Fw 190A-6/9, Spitfire Mk V, Fw 190D-9, Grumman F6F Hellcat, A-4E Skyhawk, Dassault Mirage IIIC, Mirage IIIR, TA-4F Skyhawk, Westland Wasp and Sud Allouette III at £10.99 each.

Hobbycraft



Tamiya 1/48th

The next release from Tamiya will be the Lockheed F-117A Stealth and this kit will indeed retail for £34.50.

Confirmed now, no matter what you see on the Net, is the De Havilland Mosquito. Examples of the FB Mk VI in completed and component form were recently on show in Japan. Along with the FB variant will be the B Mk IV Series II and the UK price should be £15.99 each. There is no hint of the UK release date as yet.

RugRatResin

1/72nd

The latest kit from this source is the Cessna Bobcat/Crane. This resin kit features metal detail parts and decals for RAF and USAF machines. The UK price for this product is





Due in August will be the

Red Hurricane

The long-awaited injection moulded kits of the Tupolev Tu-14 and Yak-25 Flashlight are due very soon. They should retail for £19.95 and £15.95 respectively.

Flashback

1/48th The MiG-3, Fiat Cr.42 in night fighter configuration and Siemens Schukert D.III are all due from this source. They are all based on Classic Airframe or Eduard toolings and will feature new resin, metal



1/48th

1/72nd


The first two new Grumman F8F Bearcats have been released in the UK. These are the 'Blue Angels' and F8F-1B French Indochina examples and they retail for £12.99.

Merlin Models

The latest limited run injection moulded kit from Merlin is the Kaman HOK-1 helicopter and it retails for £10.95.



£26.75.







1/72nd

The new P-39Q Airacobra and P-47D Thunderbolt Razorback were released in late May. Each kit is excellent and features recessed panels lines and excellent interior detail, not bad for £4.99 each!

Messerschmitt Bf 109G-6 in Finnish Air Force markings (£15.00), Aichi D3A1 Type99 Val (£16.00), P-47D Razorback (£19.00) and Hurricane Mk IIc Nightfighter (£16.00).

Copy Deadline The July for Volume 4 Issue 8 and etched brass detail parts.

Also due is the Hansa Brandenburg W.29 and this is an all-new tooling which will include the main parts in limited run injection moulded plastic and resin, metal and etched brass detail parts.

Eduard

1/72nd

The latest kit in the mind blowing 'Strip Down' series is the Piper L-4 Grasshopper. This product is based on the KP kit and features all the tubular structure as etched brass, so you can build the kit in 'skeleton' form. The UK price for this kit is £10.75.



1/48th

Two stunning new kits of Schneider racers have been released from Noix. The Macchi M.52 and M.67 are both resin kits with metal detail parts and decals and they are well up to the stunning quality that this manufacturer achieves.

Combat Models

1/32nd

New vac-formed kits of the Vickers Wellington Mk I to XIV have been produced by this firm and retail for \$64.95 plus shipping.

Due after this will be the I.A.R. 80 and Hs 123, although we have no release date or price for these.

1/72nd

A vac-formed kit of the Dornier Do-X is also due.


Southern Expo 1998 28th-29th March



Tamiya 1/48th Lancaster 'Grand Slam', Model by Wolfgang Arendt, Plastik-Modellbau-Club Lübeck



Once again, the event raised money for the local hospice, this time raising £3,000






Antonov An-71 AWAC on the stand of the Soviet SIG



Photos by Robert Day

Hurricane Mk IIc by Terry Scott (no, not that Terry Scott!) of IPMS London





Douglas D-3 by Jens Dahlmann of the Plastik-Modellbau-Club Lübeck

Revell 1/72nd Sikorsky H-34, 1er Modellbau-Club Mainz

Aeroclub FE 2b model by Rod Holland of Kestrel Models (seen on the Chiltern stand)



MiG-29 on the IPMS Soviet Aircraft SIG display




Italeri Sukhoi Su-34/32FN on the 1er Modellbau-Club Mainz stand



1/72nd scale F-104s on the IPMS South East London stand

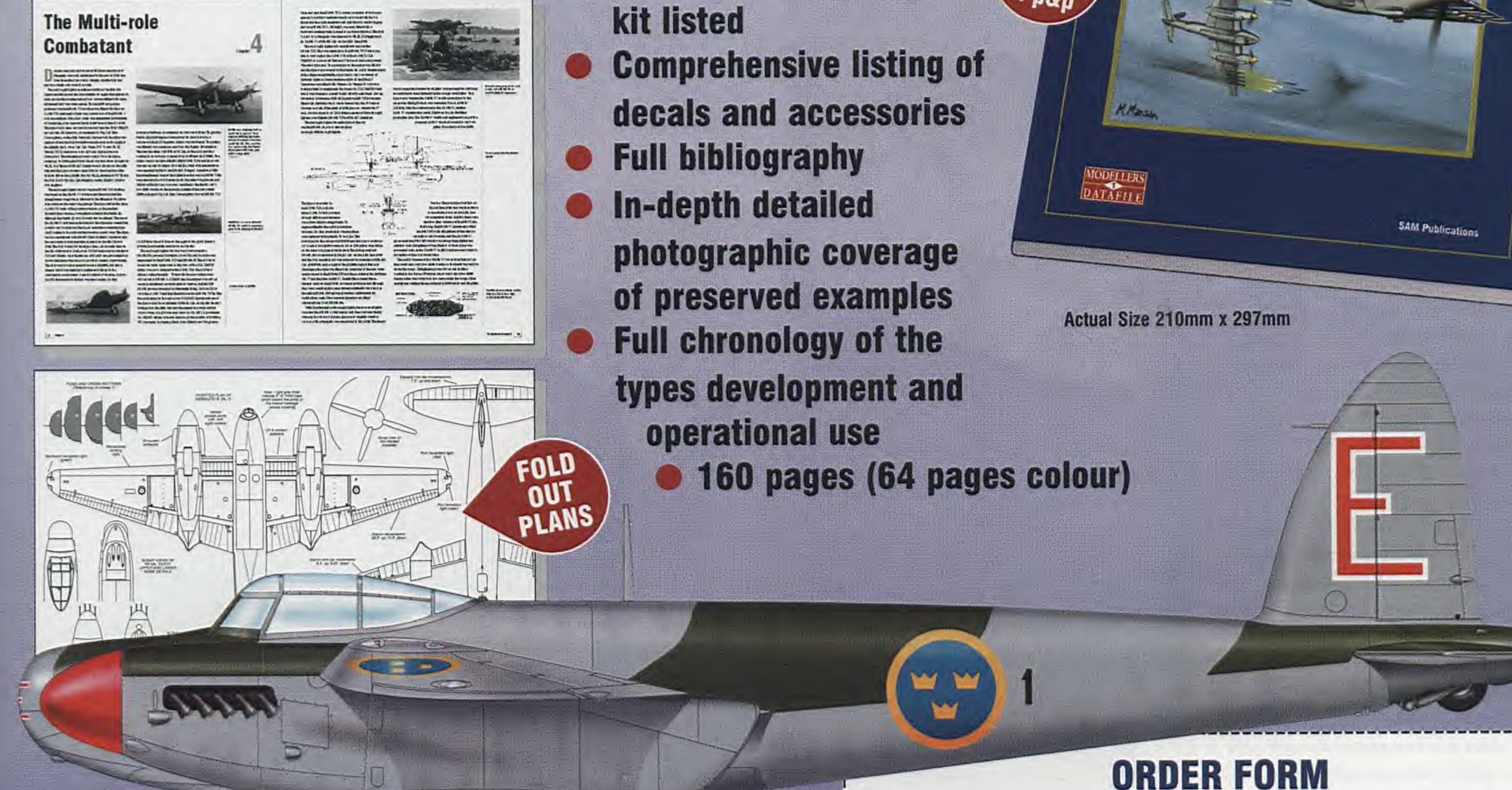


A-4 Skyhawk on the Norfolk Scale Aircraft Model Group display



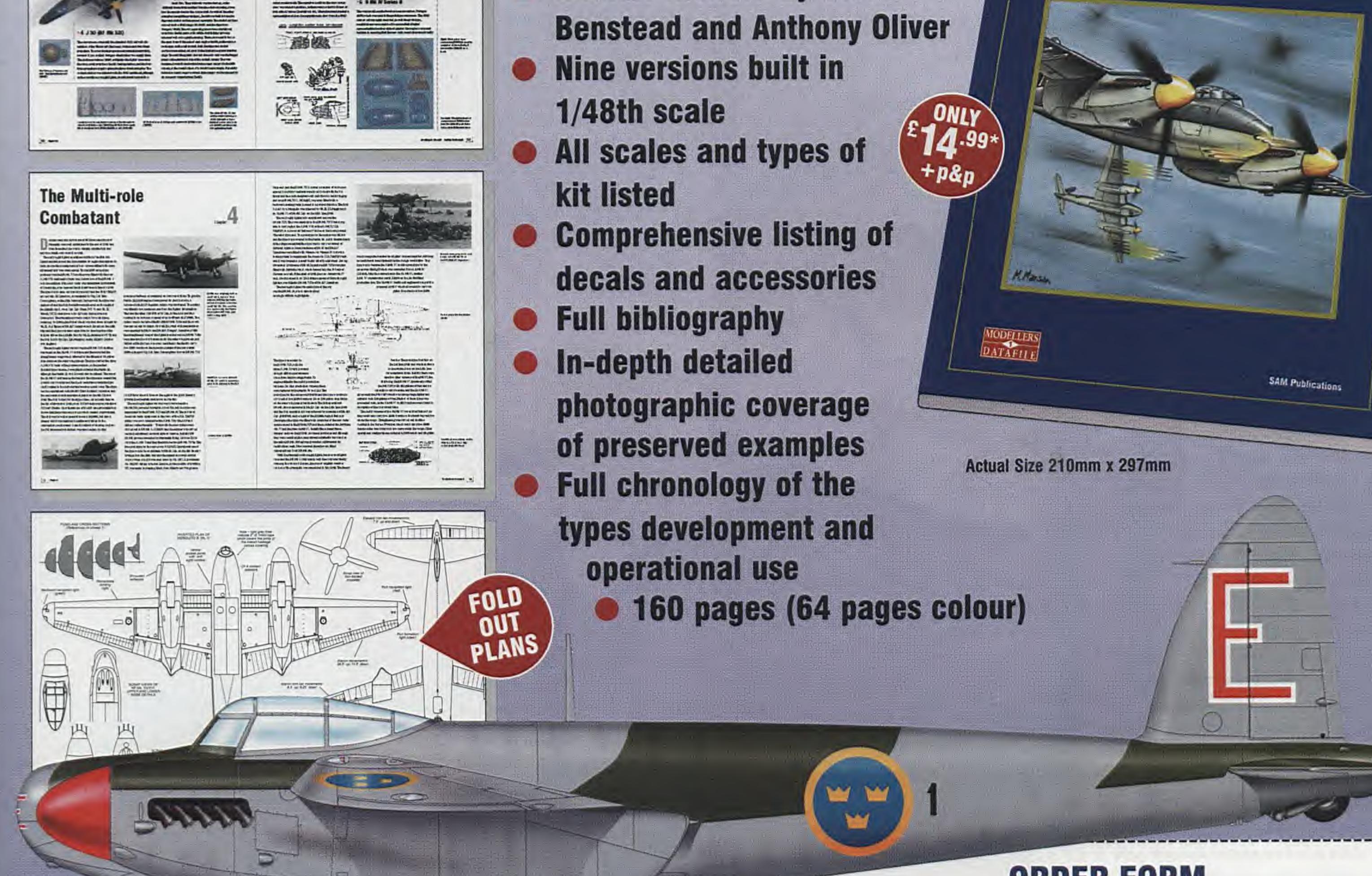
Written by **Richard A. Franks** Artwork by Richard J. Caruana, **Steve Benstead & Anthony Oliver**





1/48th scale fold out plans 24 colour side views by **Richard J. Caruana Interior artwork by Steve** Nine versions built in 1/48th scale All scales and types of

THE DE HAVILLAND MOSOUITO



The Modellers Datafile,

a new concept for the modeller. This title offers all you need to know about the Mosquito. With colour artwork and 1/48th scale plans by Richard J. Caruana, interior artwork by Steve Benstead and Anthony Oliver and a comprehensive modellers guide to each version of the Mosquito, with ten versions built in 1/48th scale by Richard A. Franks. A book designed for the modeller, but with much to offer the history and aviation enthusiast.

*Advance Orders (placed before 15th June 1998) will be supplied at £12.99+p&p (Europe £15.99/Rest of World £17.99+p&p). Published Cover price £14.99+p&p (Europe £17.99/Rest of World £19.99+p&p).

All pictures are actual book extracts.

Yes, please send me a copy of <i>The De Havilland Mosquito</i> , at the published pr £14.99* + p&p (Europe £17.99*/ Rest of the World £19.99*+p&p). I wish to pay by Cheque Credit Card Please make cheques payable to 'SAM Publications'.)).	
Name				
Address				
		Country		
Postcode		Telephone		
Please charge my	Visa	Mastercard	Expiry date	
Card no.				
Signature			Date	
Tel: (44) 0 1		re Place, Bedford, MK4 Fax: (44) 0 1234 261		SAMI-4-7




Without doubt Japans most formidable bomber of WWII was Mitsubushi's Ki-67. Known in Japan as the Hiryu 'Flying Dragon', to the allies it was the 'Peggy'. Serving with both the Army (for whom it was initially designed for) and the Naval Air Force, the design proved to be an outstanding aircraft.

irst entering service in 1943 after a long protracted development it soon began to find favour with its crews. Despite its size (approximately the size of a Wellington bomber) the 'Hiryu' was manoeuvrable, long ranged, carried an effective load, was well built and fast. Because of these many attributes the 'Hiryu' was to be found in many guises; bomber, torpedo bomber, glider tug, mother plane (for the I-GO A guided missile), heavy interceptor (Ki-109) and finally as a suicide plane. The 'Hiryu' to me had always been a most attractive aircraft with its sleek lines and large engine cowls, so to cover this aircraft in this series was indeed a joy! The only problem to me was to decide on which variation to model; should I build the bomber or the fighter, or perhaps a conversion to a suicide aircraft! After much umming and aahing my mind was finally made up by a photograph I found in the Maru-Mechanic title covering the 'Hiryu'. The aircraft was the standard bomber version, but what persuaded me to model this aircraft was the colour scheme! Most 'Hiryu' flew in a scheme consisting of a single solid upper and lower surface colour, however here was a photo of an aircraft based at the Hamamatsu Flying School with a very

the Hinomaru. There are a substantial number of parts, most of which are fine. One can tell quite easily that this is a 60s kit, it's full of gimmicks: moveable control surfaces, opening and closing bomb bay doors and the provision to put little electric motors in the nacelles to make the props go round.

Before going to the main part of this article I would like to stress that some of the work that will need to be carried out will on first impressions appear to be difficult. It is not, just take a little care, do a few dry runs and you will be amazed how simple the task really is.



different scheme! More about that later. My basis for the model is the old LS Ki-67 model that originally came out in the early 1960's, I believe 1962!


At this point I would like to say I have nothing against old kits! If it was not for this model we would not have a 'Hiryu' to build, and for a model over 35 years old it is very good.


The Kit

As stated this is an old kit, but in general it is not bad at all. LS have given the surface a scale representation of the rivets which are very acceptable, the only items I personally do not like are the engraved positions for

Stage 1 - The Interior

The first task to tackle is removal of unwanted lugs within the fuselage halves. These can be removed using a sharp new blade and some wet and dry paper, photo 1 illustrates (using arrows) the areas to be removed. Once done the task of adding the formers can be carried out (photo •2). Certain items supplied in the kit are, shall we say, 'a little on the heavy side', these being the floor structures and bulkheads. It seemed the most logical action to replace these with items fashioned from 20 thou plastic card, using





the kit items as templates. With the aid of the photos (•3 through to •9) it will be possible to build up a far more convincing interior. I would like to mention at this stage that I made a bit of an error! I attached the flooring and bulkheads to the starboard (right) side of the fuselage. This makes




were made from small pieces of Milliput formed to shape and given texture by gently pushing the back of a knife blade in a diamond pattern. These pads are then left overnight to go hard before being glued into place.

When I was fully satisfied with the interior it was given a coat of paint. For my particular model I chose to paint the interior with a mix of 50% Xtracolor (Aotake), 40% Medium Green (any will suffice) and 10% Dark Grey; this will give the original colour a more pleasing look. Using various greens and greys I picked out the details, then finally give the interior a gentle dry brush of a 50/50 mix of silver and matt black to highlight areas. When fully satisfied with the interior the two halves of the fuselage are joined together and the nose glazings become the next target for attention. When observing the photos of the glazed nose of the 'Peggy' the most obvious feature is the framework on the inside. This framework is totally missing from the kit and its addition improves the overall appearance of this area tremendously. For this task you will need the following: 20 thou plastic card, circle cutter, ruler, a 0.05 drill and patience!

> Stage 2 Adjust the circle cutter to a radius of 11 mm, place on the plastic card and gently scribe a circle; do not cut right through. Now adjust the cutter so that the radius is set to 13 mm, place on the original centre point and scribe a second circle, again do not cut through. Using the drill make holes all the way around in between the circles you have just scribed, trying to space the holes evenly.

You will need to make a total of three of these discs (see photo •11). Once the holes have been drilled, and the discs painted with the interior colour,



the addition of other features a bit hit and miss, and on hindsight it is far better to add the assemblies to the port side (left). New seats were fashioned for my 'Peggy' using push moulding (photo •10), these are then attached to the cockpit floor in the appropriate position. Next detail was added to the gunner's areas, kneeling pads cut through the remaining thickness of the plastic card.

Stage 3

When you have removed the glazed pieces from the sprue the task of adding the internal structured starts. Cut the parts you have just made in half, this allows for easier handling. Using the framework on the glazing as a guide cut the pre-painted pieces into the correct lengths; these pieces go on to the glazing at an angle (photo •12). Attach the pieces carefully so the surface of the glazing is not damaged and then add the rest of the internal detail to the nose section before gluing the two

Scale Aviation Modeller International

halves together (photo •13). The resulting assembly is far more convincing than the original offering in the kit.

All the glazings can now be added to the fuselage and we can move on to the next stage.

Stage 4

All the major sub-assemblies can now be constructed according to the instruction sheet, however great care should be taken when assembling the wings and engine nacelles. All I can recommend here is plenty of dry runs and take your time, especially with the fitting of the cowl to the nacelle. Photograph •14 illustrates the model in the final stages of building and photo •15 is the kit once the grey primer has been added. your templates. Cut out the area of the fin, next using a new knife blade remove the black photocopied areas.

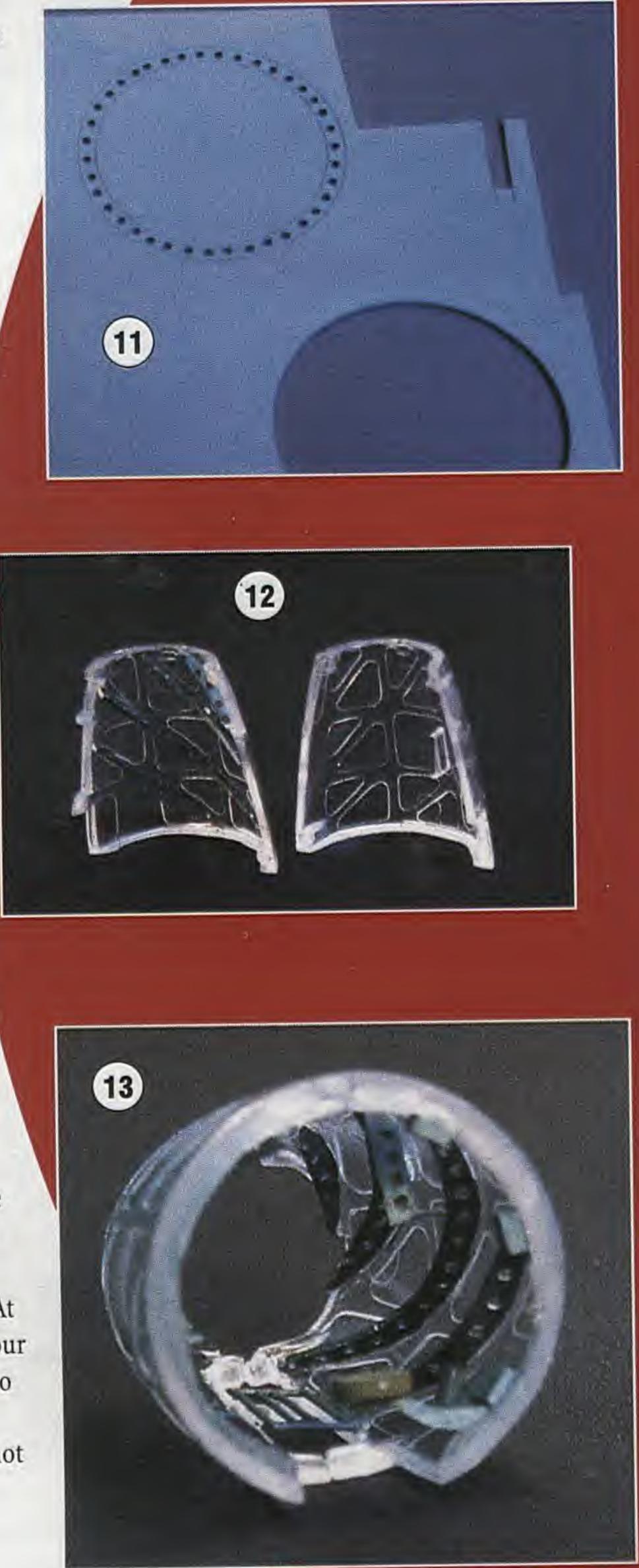
Carefully dampen the gummed side of the paper and apply the mask to the fin (photo •17), allow a little time for the mask to dry and then paint the area that has been removed with






Stage 5

This is the area that this article is really aimed at, painting the model! Everyone who builds Japanese aircraft, and has looked at the 'Peggy' will know that on the whole they are all painted in the same manner. This scheme being a solid upper surface and a grey or natural metal lower surface. When I found an aircraft in a totally different scheme from the standard I was prompted into this article. The scheme carried by this aircraft is grey-brown overall with an overall green mottle on the upper surfaces. Once the model has been primed the entire model was given a coat of Tamiya XF20, this being a good match for grey-brown. The model was then given time to dry after which Olive Green was sprayed on to the upper surfaces in a random fashion. At this junction you can use all your imagination and artistic flare to create whatever pattern you desire, just make sure you do not fill in the mottle too much (photo •16).





Stage 6

It is now time to add the markings. The Hinomaru do not pose any problem, these are supplied in the kit, the only problem is the unit marking. Readers who follow the Emperor's Wings series, will recall that the 'Petes' tail codes were produced by adding rub-down letters to the area of the fin that had been pre-painted in white. The Hamamatsu unit marking is produced in a slightly different manner. Take the supplied drawing of the unit insignia and tail code to a shop that specialises in photocopying and ask them to copy the drawing size for size onto a gummed paper. You now have

white. Give the paint at least 24 hours to dry and then gently soak off the mask. If you have carefully applied the mask a perfect painted-on unit marking should be the end result (Photo •18). This technique can be used quite successfully on most unit markings, but it can require a degree of practice.







Japan's "Flying Dragon"

Scale Aviation Modeller International

Re-Issue Reviews

Lockheed F-94C Starfire (Late Version)



Information


Manufacturer: Emhar	
Scale: 1/72nd Price: £7.99	
Type: Injection Moulded Plastic	
Panel Lines: Raised	
Parts: Plastic 65, Clear 2	

and the overall level of detail offered in this kit is very basic, leaving modellers great scope to add as much as they want. The wing tip tanks are supplied separately, as are the air brakes. The clear parts just comprise the main cockpit canopy, which is in two parts, and these are of a good quality. They are packed loose within the box with all the other sprues, so will quickly scratch.

Colour Options & Decals

Two schemes are included, and these remain


1 3004 THHAR F-94C STARFIRE (LATE)



Decal Options: 2 Distributor: Pocketbond Ltd (See Advertisers Index)

This kit was first released in 1994 and was reviewed in Scale Aviation Modeller International (Vol 1 Iss 10, November 1995) on page 547.

The main components are cleanly moulded in light grey plastic with recessed panel lines. The cockpit interior consists of a separate tub, into which are fitted the ejection seats, control columns and instrument panels. The instrument panels and side consoles are devoid of all detail, and there are no decals for these areas either. Detail within the wheel wells is missing



The excellent decal sheet offers two options

The basic, but well moulded, parts of the F-94C are illustrated here

the same as those offered in the initial issue of the kit. The first is FA-555 of the 27th FIS based at Wright Patterson AFB in 1955. The other option is FA-641 of the 84th FIS during the 1954 Air Gunnery Meet at Yuma. Both machines are bare aluminium overall with a black nose cap, inner faces of the wing tip tanks and the leading edges of the wing and tailplanes. Of the two, the 27th FIS example is the best as it has a yellow and black checked rudder.


The decals are well printed, with good colour density and limited excess carrier

film. The unique markings are included for each option, plus a complete set of stencils and national markings for one example.

Conclusion

As was said in the original review of this kit, this is easily assembled and will suit all skill levels. The detail may not be the best and the moulding may seem a bit chunky, but overall the product is very 'buildable'. Our thanks to Pocketbond Ltd for the review sample.

Bell X-1 ('Mach Buster')





Information

Manufacturer: Tamiya Scale: 1/72nd Price: £7.99 Type: Injection Moulded Plastic Parts: Plastic 53, Clear 6, Stand & Weight Panel Lines: Recessed Options: Clear fuselage halves, early and late model tail planes and windscreen UK Importer: Richard Kohnstam Ltd. 13-15a High Street, Hemel Hempstead, Herts. HP1 3AD Tel: 01442 261721

This kit is a well known one, as it was originally produced by Hobby Spot U. The kit has only just been deleted from the inclusion of a clear fuselage does mean that the installation of this weight would be too obvious. Tamiya have got around this by supplying a metal ball, which is fitted inside the liquid oxygen tank.

If you wish to pose your completed model, there is a small white plastic stand on which to secure it.

Colour Options & Decals

Three X-1s were built. Only No.1 and 2 were ever flown for any period, as No.3 blew up during ground running after only one glide flight. The kit allows you not only to make the different versions of the X-1, it also offers markings for the No.1 aircraft (6042) in its early and late varieties. The second machine (6063) can also be made in two different schemes, although the third machine (6064) is only offered in one. The first machine can be

The excellent injected components of the X-1. Note the white stand. The metal weight included with the kit is not shown here

'NACA' logo across the top of the vertical fin. The third machine is also offered in the overall white scheme.


Decals are printed by Tamiya and are of excellent quality. The images have excellent

Conclusion

This is an excellent kit and one which all skill levels can enjoy. The inclusion of the clear fuselage and stand may be considered a gimmick by most, but I can see it appealing to a number of newer modellers and that has to be a good thing. Our thanks to Richard Kohnstam Ltd for the review sample.

Tamiya range, so this re-issue will, I am sure, please a number of you who did not have a chance to buy it before. This latest example is entitled 'Mach Buster' and it has been released in the 'Warbird Collection' series.

The mouldings, although originating from another source, are excellent and you will have no problem in building this example. The inclusion of the interior equipment did lead to the use of a completely clear fuselage, to allow you to show it off. The illustrations on the box show just one fuselage half used, but both are in the kit. As the X-1 had tricycle undercarriage nose weight is required. The painted as 'Glamourous Glennis' in overall orange or as seen at a later stage in red/orange overall with the upper and lower fuselage spine and vertical fin in white. The two schemes for the second machine are white overall, each with the



The decal sheet offers markings for all three machines

colour density and they are glossy. Carrier film is not excessive and I am sure that they will cause no problems during application.

Correction Re-issue Review In the Re-issue Review of the Airfix 1/72nd scale De Havilland Vampire FB.5/J,28B (See Vol 4 Iss 5 Page 309) it was stated that the kit was in fact the SNCASE SE.535 Mistral and an accurate FB.5 could therefore not be made from it. It transpires that our information on this kit was incorrect and that in fact that

kit does correctly represent the FB.5 version. Please disregard all references to the Mistral within that review. Our thanks to a number of people who pointed this error out and our apologies to Airfix for the error.

> Richard A. Franks Editor

Re-Issue Reviews

Bereznak-Isaev BI-1



Information

Manufacturer: Modelist	
Scale: 1/72nd Price: £3.95	
Type: Injection Moulded Plastic	
Parts: Plastic 19, Clear 1	
Panel Lines: Raised	
Decal Options: 1	

example is very basic. The superb interior of the kit reviewed in Vol 2 Iss 7 is not in this kit, instead you just get a basic floor and seat unit (no control column or instrument panel). The main components are moulded in black plastic, and there are only a limited number of recessed panel lines for the aileron/elevator hinge lines. The level of detail is restricted by the very small size of the kit and assembly of

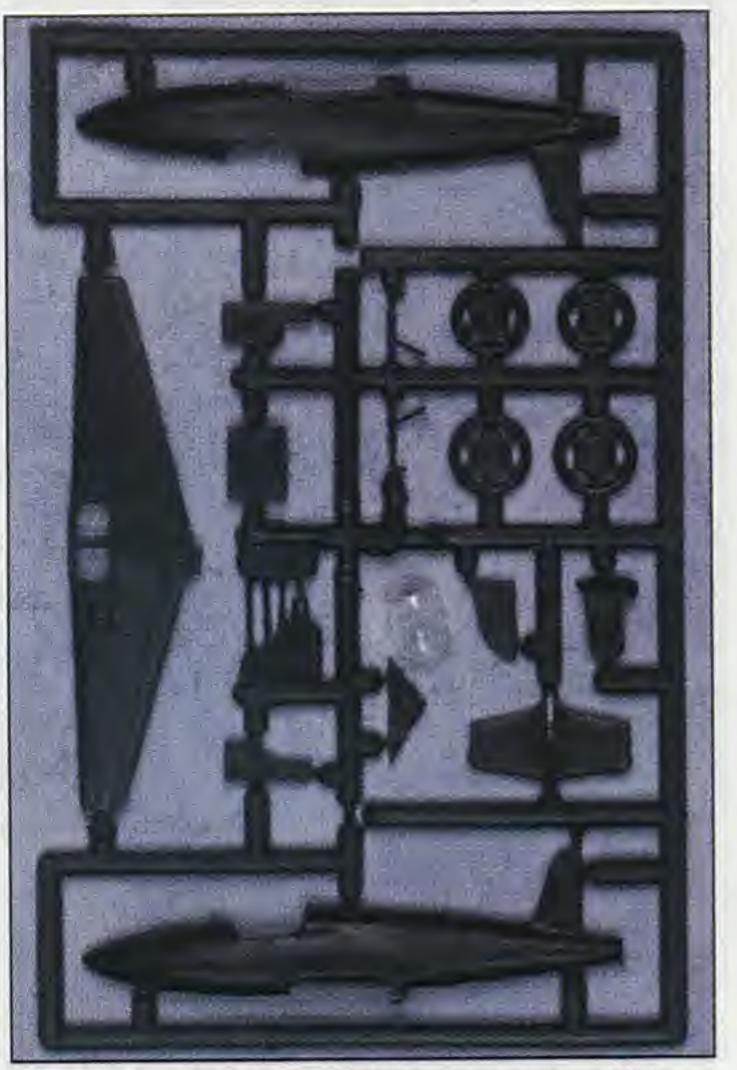


the very limited number of parts will not tax any builder. The undercarriage doors are moulded in single pieces, and if you pose the model on its undercarriage, you have to separate the two doors before installation. Another alteration required is to the ventral strake, which needs to be shortened, although this is indicated on the instruction sheet.

Colour Options & Decals

Only one scheme is included for this kit and that is for the second prototype. The airframe is dark green over light blue and the extreme top of the vertical fin and rudder is yellow. The interior should be light grey.

The decal sheet included is, as you would expect, very small. It just contains four Russian stars and two white '2s'. These are poorly produced with extremely poor colour density. The entire decal sheet is covered with carrier film, and therefore each item needs to be cut from it. I would not bother, as the quality is so poor.



UK Source: Pocketbond Ltd (See Advertisers Index)

Initially I though that this was the same kit as that reviewed in July 1996 (See Vol 2 Iss 7 Page 393/4), although after inspecting the components, I found this not to be the case. Obviously the initial identification of the kit reviewed in the July 1996 edition as being by 'Modelist' was incorrect, as this re-issued example is from that source.

This kit, in comparison with the 'other'

The tiny decal sheet offers just one scheme and its quality is poor

Conclusion


This is a basic model of a very small, yet historically significant aircraft. This Modelist example is not to the standard of the example we reviewed in July 1996, but I am The very basic (and small!) components which make up the BI-1 from Modelist. The use of black plastic is a bad idea

unsure if that kit is currently available? The quality coupled with the small size of the subject and the need to replace the decals make this a kit that is more suitable for the intermediate and advanced model maker. Our thanks to Pocketbond Ltd for the review sample.

Focke Wulf Fw 190D-9



I did note on the example we had that the injection quality was not as good as we had seen on the original and Dragon versions. The



The first is 'Black 18' based at Bad Worishofen in 1945. The other option is 'Yellow 2' of 11./JG54. Colours in the instructions are allocated Model Master and FS colour references, but not the proper RLM numbers. The overall scheme for both however would probably be RLM81/75 over 76. The cockpit interior should be RLM 66, and the undercarriage wheel wells are RLM 02. The decals are Italeri's usual product. Each image is well printed, however they are all very matt. The carrier film is quite prominent and although you can trim away the excess, the opaque nature of the carrier film will result in dull areas within each image once applied to the model. There are a massive number of alternative colour schemes for this type in this scale, so alternative markings are no real problem.



Information

Manufacturer: Italeri Scale: 1/48th Price: £9.99 Origin: Dragon (Hong Kong) Type: Injection Moulded Plastic Parts: Plastic 85, Clear 5l Panel Lines: Engraved Decal Options: 2

UK Importer: Richard Kohnstam Ltd. 13-15a High Street, Hemel Hempstead, Herts. HP1 3AD Tel: 01442 261721

This is a re-issue of the Ex-Dragon Fw 190D-9 and with the move of certain parts of Dragon to Singapore, this current example has been produced in China.

The Dragon D-9 kit is complex, and in some areas a bit of a struggle to make. The original company that made this kit was Trimaster and initially it had white metal and etched steel components. With the Dragon issue of the kit the metal parts were replaced with plastic (sprue 'M') and with this example from Italeri all of the etched steel pieces have also been replaced in plastic (sprues 'P' & 'N'). Cockpit interior detail is excellent with raised details on the side consoles and instrument panel. Careful painting and dry brushing will pay dividends here. The replacement of the etched and metal parts in this version have made this area much easier to build. The wheel wells have excellent detail with additional ribs and the cannon barrels supplied as separate pieces. Alternative cowl

gills are included to allow you to have them

open or closed and you also get the 250kg

bomb container or 300lt drop tank for the

definition of detail on small parts such as the rudder pedals is not that good and the port lower wing tip looked as if the mould was scratched at that point, which resulted in a rough texture on the kit parts. The crew step (A10) is on the outside of the main sprue and on our example it had been crushed. Sprue B was also very warped; initially I did not notice this but once I did I placed the upper port wing half onto the lower wing panel and discovered that the extreme edges of the wheel well insert (B1) were far too high above the wing panel. On closer inspection I noted that the port fuselage half was also marked. Looking at the back of the fuselage I noted scratches and poor detail definition around the tail (near the rudder hinge).

Overall I feel that the move of the moulds from Hong Kong to China and their The small decal sheet with this kit is sufficient, but the matt carrier film makes them not all that 'user friendly'. Alternative markings are readily available

production there has resulted in a slight reduction in quality and clarity of detail. This is a shame, as the basic kit is still one of the best D-9s in this scale and at just £9.99, the Italeri version is £6.00 cheaper than the Tamiya kit of the type.

Colour Options & Decals

There are two colour options offered in this kit.

Conclusion

Overall this is still a high quality kit, the reduced UK price of just £9.99 is excellent and I recommend that you buy a dozen, while you can! Our thanks to Richard Kohnstam Ltd. for the review sample.

The high quality and excellent detail offered by the Ex-Dragon toolings is evident


Re-Issue Reviews

McDonnell F3H Demon






Information Manufacturer: Emhar Scale: 1/72nd Price: £7.99 each Type: Injection Moulded Plastic



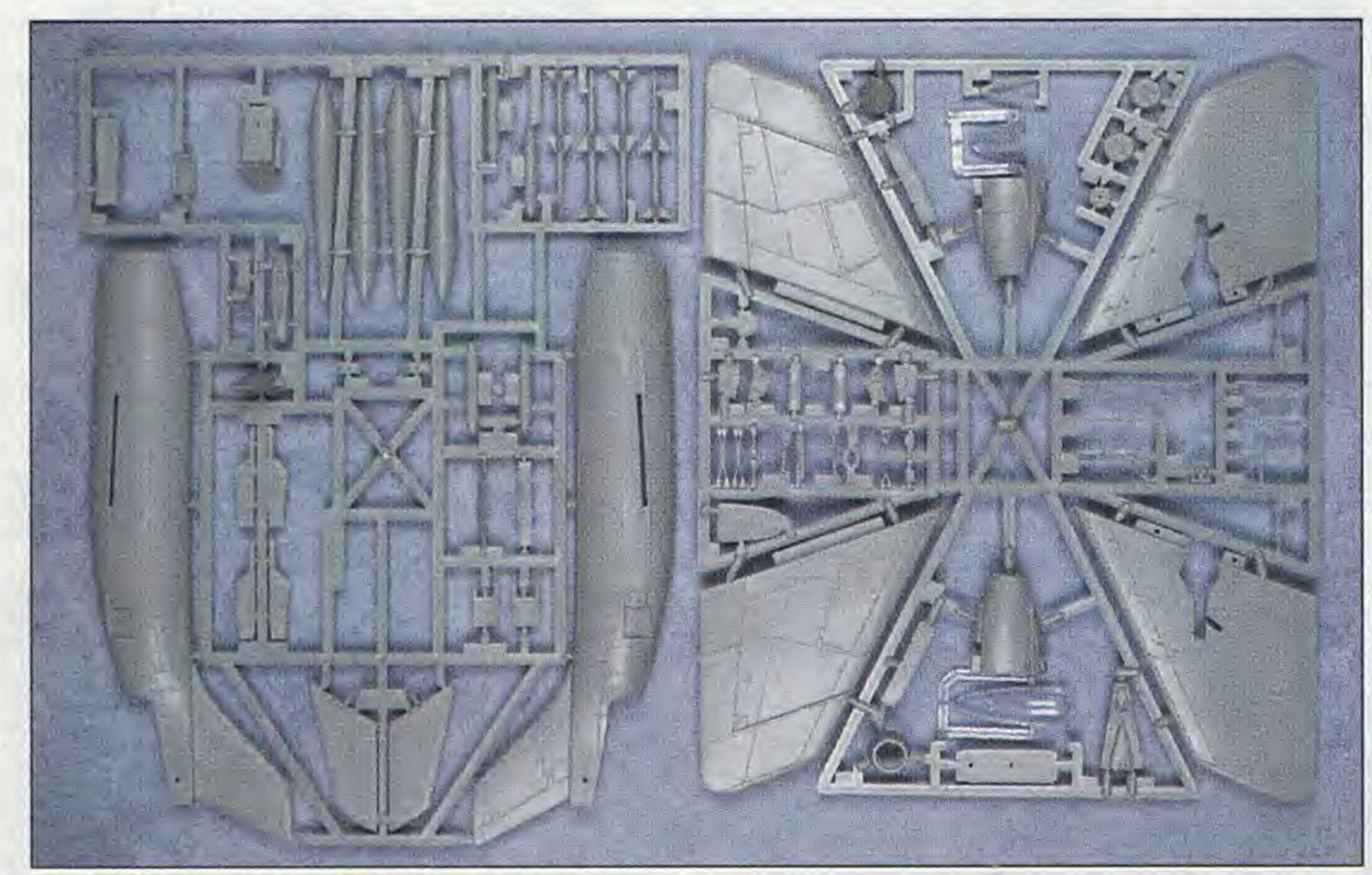
The colourful decal sheet with the F3H-2 offers two schemes

Caruana's article in the May issue (Vol 4 Iss 5). Cockpit interior detail is limited to a tub, into which goes the basic ejection seat and control column. The entire nose of this kit is moulded separately, and the cockpit tub, wheel well insert and instrument panel are all fitted. Weight of 15g is required in the nose cone to stop you getting a 'tail-sitter'. Each kit is basically identical, with just the unique parts for each version included. With the H-2/-3 version you get the missiles for the F3H-2M version, drop tanks and wing mounted pods of the F3H-2N. With the H-2



Parts: Plastic 79, Clear 2	
Panel Lines: Recessed	
Decal Options: 2 each	
UK Distributor: Pocketbond Ltd	
(See Advertisers Index)	

These two kits were originally released in 1991 and their recent re-issue will fit in well with those of you who wanted to make the type in this scale following on from Richard J.




The sprue layout for the F3H-2 is very similar to the previous kit, although additional pieces such as the wing air brakes can be made out

you get the upper wing air brakes, the different style of wing pylons and sidewinder missiles. Overall the quality of the mouldings is good, with recessed panel lines and average detail. The kits will both benefit from additional detailing, but the basics are all there and these are the only injection moulded kits of the type available.

Colour Options & Decals

Each kit offers two schemes. The H-2N and M offer markings for a machine of VF-122 in 1958 (F3H-2N) or a machine of VF-61 in 1959 (F3H-2M). Each machine is Gull Grey over White, with a black radome and antidazzle panel on the nose. The instructions include detail painting throughout construction and the colours are also listed



by Federal Standard (FS) numbers.

The F3H-2 kit also comes with two colour options. The first is a machine of VF-31 in 1960, whilst the other is from VF-64 in 1958. Each machine is Gull Grey over White with the black radome and anti-dazzle panel. The decals offered in both kits are very

good. The images are well printed, with excellent register and the carrier film is not excessive. In the first kit the tail bands of VF-122 are supplied, as are the rudder markings for the VF-61 option. In the second kit the tail bands of VF-31 and rudder bars of VF-64 are included, along with the fuselage stripe of the VF-64 machine. No stencilling is given.

Conclusion

Both of these kits are well within the skills of all model makers. Beginners and novices will find each easy to build and satisfying, while the more advanced will enjoy the additional detail they can add. The Demon is a very famous type and one which has been long neglected, so it is good to have these kits back on the market once again. Our thanks to Pocketbond Ltd for the review samples.

The sprue layout for the F3H-2N and M version

The decal sheet from the F3H-2N/M kit

Douglas C-47 Skytrain



Information Manufacturer: Revell® Scale: 1/48th Price: £TBA

The kit comes in a silver coloured plastic with raised panel lines and although there is some flash, it is limited in the number of parts it affects and will cause no real problems for anyone. Included within this issue are the nine paratrooper figures and benches from the original issue, although none of these are required in this version. There is good moulded detail inside the fuselage halves and the cockpit interior is well detailed with seats, controls and an instrument panel. All details are raised in these areas and there are a number of ejector pin marks on some of the parts. Careful preparation of all of the interior pieces and additional detail will pay dividends here, as the interior is big (and empty!). Thankfully the clear parts are sealed in a separate plastic bag within a larger one, and they are nice and clear. Modification of the rear end of the fuselage is required on this kit and the instructions show which areas have to be removed. The instructions do state that filler should be used to fill the resulting hole, however I suspect it is too big for filler and you would be better to fair

the area overall with plastic card. The detail moulded onto each engine front is excellent and will be improved with some good colour washes during the painting stages.

Colour Options and Decals

There are three new options offered in this kit, all of them relating to the Berlin Airlift. The first is a C-47K-AD of the 525th Fighter Squadron. This machine is silver overall with the legend 'Camel Caravan to Berlin' on each side of the fuselage and the engine nacelles in yellow. The second option is also a USAF machine and it depicts a C-47A-80-DL of the 60th Troop Carrier Wing (Heavy), HQ Flt, based at Fassberg in November 1948. The final option is for an RAF machine and it is a Dakota C Mk IV

of the No.77 Squadron based at Lübeck in February 1948. This machine is silver overall with black de-icing boots along the wing, tail plane and vertical fin leading edges.

The large decal sheet is of excellent quality with perfect registration. They are printed for Revell® in Italy and the images are of a semigloss finish. Carrier film is not excessive and the sheet includes all the unique markings as well as a complete set of stencilling.

Conclusion

It is good to see this kit back on the market once again, as second-hand prices have been increasing recently. The new decals make for some impressive schemes, although I am sure that there will be a number of after-market decal manufacturers who will release some additional sheets in the coming months. This is certainly a big and impressive kit. It is easy to build and I am sure that it is within the scope of all modellers. Monogram certainly made some classic kits in this scale and I have got to say that the C-47 is one of them. Our thanks to Revell® for the review sample.

Origin: Monogram (USA) Type: Injection Moulded Plastic Parts: Plastic 67, Clear 6 Panel Lines: Raised **Decal Options: 3** UK Distributor: Binney & Smith (Europe) Ltd, Ampthill Road, Bedford. MK42 9RS Tel: 01234 360201 Fax: 01234 342110 **Originally Issued: 1978** Also issued by: Monogram

To celebrate the 50th Anniversary of the Berlin Airlift, Revell® have re-issued this C-47 which is in fact the excellent Monogram tooling. The kit is a very sought- after subject in this scale, being the only one, and its re-issue will be welcomed by a great number of modellers.



The excellent new decal sheet offers markings for three machines, as well as a complete set of stencils

Ed. Due to the size of the parts of this kit we were unable to make them fit!



1/48th Aichi M6A1 Seiran prototype built from the Tamiya kit

1/72nd scale foreign Harriers on the stand of the Harrier SIG







1/48th scale MiG-23 of the Czech Air Force by Johnathan Styles, hand painted by Gill Styles of the Sapcote Tiger Club

Photos by Robert Day



1/48th Grumman TBM-3W2 Avenger AEW, Royal Canadian Navy. Converted from the Accurate Miniatures kit with the MDC conversion set 1/48th Focke-Wulf Fw 58 Weihe built from the MPM kit. It was first in the class 'Aircraft, Pre-1945" and was built by Graham Green



Martin PBM-5 Mariner, USCG Massachusetts. Conversion from the Revell kit



1/48th Gloster Javelin FAW.9 of No.25 Sqn. from the Dynavector kit

Sheffield Model Group display of aircraft of the Pacific War. Models by Brian House, Matthew Moore and others





1/48th Junkers Ju 87D-5 based at Ravenna, Italy depicted on a diorama by the Quarter Scale Group

1/48th Heinkel He 219 A7 of NJG.1 being inspected by advancing American troops at Bad Abling, Germany

YOUR FIRST CHOICE FOR SPECIALIST BOOKS



BOOKS INTERNATIONAL Aviation, Maritime, Military, Modelling & Motoring Tel. 01252-376564, 01252-375089, Fax 01252-370181 e-mail booksinter@aol.com

Web Site: http://www.militarybooks.co.uk/books_international/

101 Lynchford Road Farnborough Hampshire **GU14 6ET** ENGLAND

We accept all major credit cards



Our full catalogue listing over 6,500 titles is available FREE ON REQUEST

COCKPIT: An Illustrated History of WWII A/C Interiors (Nijboer, D) Illustrated throughout. £ 24.95 MAJOR PISTON AERO-ENGINES OF WORLD WAR II

(Bingham, V) This book takes a look at the development of the piston aero-engine over a 40-year period and includes a more detailed look at the piston engines as developed & used during WWII.Both Allies and Axis are included & all have detailed drawings. £ 24.95 SAILPLANES BY SCHWEIZER (Simons, M) Story of Schweizer Sailplanes. Includes a chapter on each of the 22 different glider types and variations that were built and flown. £ 24.95 SPECIAL OPERATIONS AVIATION (Allen, P) Insight into the wide range of specialist aviation support from units ranging from military £ 16.95 Special Forces to Air Ambulance. SUNBEAM AERO ENGINES (Brew, A.) Here is the complete history of Sunbeam, from the motor to the aero-engines. £ 40.00 BOEING AIRCRAFT CUTAWAYS (Badrocke, Gunston) Complete story with unusual artwork make this book vital to the modeller.All major types are covered from the B-52 to the 777. £ 19.99 AIR WAR OVER FLANDERS 1918 (Jackson, R) Development of air fighting in all its aspects between April and November 1918. Very detailed and comperhensive account of all the forces invloved plus a £ 19.95 historical background. BELL P-39/P-63 AIRACOBRA & KINGCOBRA (Warbird Tech) £ 9.95 (Johnsen,F.) £ 9.99 BELL X-1 VARIANTS (Aerofax Datagraph 3) COURAGE ALONE: The Italian Air Force 1940-1943 (Dunning,C.) During the Second World War, the Italian Air Force was generally considered inferior to it's Allied opposition and the Luftwaffe. This book objectively describes the Italian pilots and what handicaps they had to overcome due to their poor machinery. Very well illustrated with 16 pages of colour artwork and detailed drawings. £ 29.95 LOCKHEED U-2 DRAGON LADY (Warbird Tech) (Jenkins, D.) £ 9.95 McDONNELL DOUGLAS F-15 EAGLE (AEROFAX) (Jenkins, D.) £ 14.95 RAF TANGMERE In Old Photographs (Saunders, A.) Contains hundreds of photographs taken at this famous airbase. £ 9.99 TUPOLEV Tu-22 'BLINDER' & Tu-22M 'BACKFIRE' (AEROFAX) £ 14.95 (Gordon/Rigmant)

P-47D 'BUBBLETOP' (Pod Lupa) Polish text £ 5.99 PRODUCTION LINE TO FRONTLINE 2: B-17 FLYING FORTRESS (O'Leary, M) The ultimate reference source for the hobbyist, showing aircraft and pilots of the period.Scale drawings of all the major B-17 £ 13.99 variants featured, plus a double page cutaway.



Link fi. Manyaris and Februari 24 us in laster

Bf 109 G/H

SPITFIRE : THE HISTORY (Morgan, Shacklad) No other book has attempted the colossal task of listing every Spitfire built.Over 22,500

SUPERTAJNE BRONIE HITLERA (Witkowski, I) Hitler's most secret weapons, covering A-4/V-2 rockets, Rheinbote, V-1, V-3 guns and some other projects. Well illustrated with b/w and colour photos, drawings etc.Also features technical £ 7.99 data and specs. Text in Polish.

TOP SECRET BIRD: The Luftwaffe's Me-163

Comet (Spate, W) History of design, construction, production of the aircraft.Illustrated with 75 b/w photos.Written by Wolfgang Spate - Commander £ 16.95 Operational test Unit 16. ZERSTORERGRUPPE: A History of V.(Z)LG-11/NJG3. '39-41 (Von Eimannsberg) History of the destroyer group which like most of the Luftwaffe destroyer units equipped with the Messerschmitt Bf110 twin-engined heavy fighter, was disbanded at the end of 1940 after suffering devastating losses during the Battle of Britain. £ 49.95



WORLD AIR POWER JOURNAL VOL.31 Marham Reconnaissance Wing, B-2 'Stealth Bomber', Kaman SH-2G Seasprite, Harpoonex CPW-4, Panavia Tornado Variant Briefing Part Two, South America (Part 2): Argentina, Bolivia, Chile, Paraquay, Uruguay. £ 13.95 WORLD AIR POWER JOURNAL VOL.32 Lithuanian Air Arms, E-2 Hawkeye, Belgian Air Force, AV-8B/Gr.Mk 7 Harrier II, Irish Air Corps, Tornado Variant Briefing - Operators, US Navy Warfighters, Central America (Belize, Costa Rica, Cuba, Dominican Rep, El Salvador, Guatemala, Haiti, Honduras ...) £ 13.95

entries are assembled to provide a bank of information never before accessible at the turn of a page.1,300 b/w illus.plus 16 pages £ 39.95 of colour artwork ! SUPERMARINE SPITFIRE Part 1 (Aircraft

Monograph) (Price, A) Packed with drawings, side profiles and b/w photos. Text in Czech. £ 6.99

VICKERS-AMSTRONGS WELLINGTON (Crowood Aviation) (Delve,K)

Operational career of this remarkable aeroplane.Illustrated with many rare and previously unpublished photos £ 25.00

BF 190 G/H (Aircraft Monograph 47)

(Ledwoch, J) Thicker and better than usual Polish Aircraft Monographs, with

extra 28 colour pages. Lavishly illustrated both in b/w and colour. Packed with drawings. Text in Polish with captions in English £ 9.99

FOCKE-WULF Fw 190F,G (JaPo)(Janda, Poruba)

FOCKE-WULF Fw-190 A/F/G

(Skupiewski, A) Aircraft

Highly detailed monograph from the Czech Republic.Packed with colour & b/w illustrations. Summary in English. £ 7.99



Ken Delve

FOCKE-WULF Fw 190F, G



Vickers-Armstrongs

0.002

WELLINGTON



camouflage & markings of over 14 types of **ONLY £ 7.99** aircraft and badges.HIKOKI COLORI eSCHEMI

MIMETICI DELLA REGIA **AERONAUTICA'35-43**

(Postiglioni, U) Regia Aeronautica colours and camouflage patterns 1935-1943.Very well illustrated (with colour samples). Summary in English.Recommended for all those interested in Italian aircraft. £ 24.95



OLDELCARDER ADDRESS

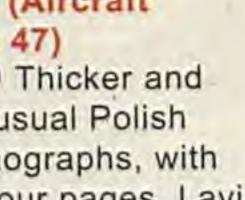
(Pod Lupa 7) (Skulski,P) Well illustrated monogram produced for modellers.Text in Polish with summary in English. £ 6.99 JETS IN ROMANIAN

SOVIETIQUES 1915-1950 (Leonard, H) Massive

pictorial history of the Russian and Soviet Air



Avioane



AGE OF ORION: Lockheed P-3 Story (Reade, D)

First book devoted solely to the development and operational use of the illustrious USN maritime patrol and anti-submarine £ 39.95 hunting aircraft, the Lockheed P-3 Orion. AIR 200: Aircraft of the U.S. Bicentennial (Mutza, W) Bicentennial aircraft schemes and markings, along with £ 16.95 many of the aircraft of that period.

AMERICA'S ARMY & AIR FORCE AIRPLANES Post-WW1 to Present (Dean,F) Covers all types including attack, pursuit or fighter, cargo, trainer, and other models via a series of type sections.Illustrated with over 700 b/w photographs. £ 39.95 B-24 NOSE ART NAME DIRECTORY (Forman, W) Includes group, squadron and aircraft serial numbers and photo availability. £ 12.95 £ 4.95 B-52H STRATOFORTRESS (Aeroguide 28) BEFORE CENTURIES: USAFE Fighters 1948-1959 (Menard, D) Truly remarkable collection of photographs of US fighter aircraft in Europe during the tense Cold War period following WWII.Virtually every fighter type and group is represented in the period before the famed F-100 Century fighters made their way. £ 19.95 BOEING C-135 SERIES: Stratotanker, Stratolifter, .. (Logan, D) Story of the Boeing C-135 series including tankers, reconnaissance,

information, detailed drawings colour schemes etc. etc. Originally published in Poland and now translated into English with **ONLY £ 4.99** additional artwork and photos. HEINKEL HE 111 (Aircraft Monograph 2) (Michulec, R) et n neu

Aircraft Monograph.English text. £ 7.99 **HORTEN BROTHERS & THEIR ALL WING** AIRCRAFT (Myhra,D) Untold, true story of


Reimar, Wolfram and Walter Horten's remarkable aeronautical achievements with the all-wing platform between 1933 and 1945. Illustrated with over 730 photos and three-view line drawings of their entire all-wing line. £ 49.95 HS 123 (Militaria 4) (Ledwoch, J)

Polish monograph.

JAGDGESCHWADER 53 History of the 'Pik As'

1942-44 Vol.2 (Prien, J)

JG 26 WAR DIARY Volume Two 1943-1945 (Caldwell,D) Fully illustrated. Lists of JG26 casualties (with Allied victors) and JG26 aerial victories (with Allied victims) are included.



£ 27.95 JV 44: The Galland Circus (Forsyth,R) The complete illustrated history of the 'Experten Squadron'. Well illustrated. Contains technical details and colour artwork. NOW OUT OF £ 39.95 **PRINT - LAST COPIES - HURRY !**

LUFTWAFFE:Illustrated History of German Air Force WW2 (Pimlott,J) Stunning pictorial record ROBERT FORSYTH illustrated with more than 200 photos recently found in European archives and most of them never published before. £ 19.95 MESSERSCHMITT Bf 110 ZERSTORER ACES OF WW2 (Osprey Aces 23) (Weal, J) Messerschmitt Bf110 Day Fighter Aces. £ 10.99 MESSERSCHMITT BF 109/K (JaPo) (Janda, Poruba) Beautifully produced book by Czech publishers 'JaPo'.Packed with drawings, colour profiles & schemes, b/w & colour photos, technical specs etc. virtually all you need to know about this aircraft. £ 9.99 Czech text with English translation. **MESSERSCHMITT Bf 109 Part 1** (Aircraft Monograph) (Michulec, R) Packed with b/w and colour photos, drawings,



MACCHI C.202

FOLGORE

SERIA "POD LEPA"

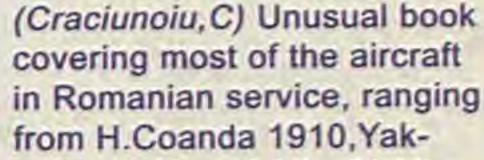
HUNGARIAN EAGLES

Request Rotal of Meanwild Longborn

Tas hangarian Ali Annon 1529 - 1541

AIRFORCE COLOURS

MACCHI C.202 FOLGORE



in Romanian service, ranging

17, Yak-23, Mig-15, Mig-17, Mig-19, Mig-21, Mig-23, Mig-29, II-28, L-29, L-39, IAR-93, IAR-99, IAR-109, IAR-95 ME and variants. Each aircraft is illustrated with a large pull-out drawing & colour side profile. Text in English £ 28.50 LES AVIONS DE CHASSE RUSSES et



ALBUM HISTORIQUE

timbert Lionard LES AVIONS DE CHASSE RUSSES SOVIÉTIQUES



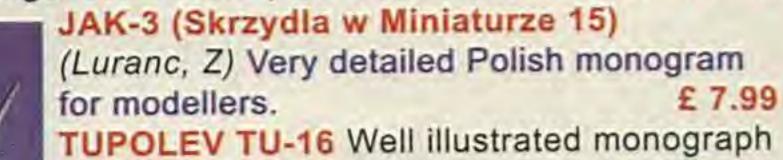
JAR

BRONIROVANNYJ STURMOVIK IL-2 (Chernikov, E) II-2 monograph published in Russia by Armada. Very well illustrated with b/w photos,



APAALAA

detailed drawings, colour side profiles etc.Russian text. £12.99



reactive

airborne command post, weather, test, and special purpose models. Features over 600 colour photographs and line drawings. £ 39.95



DOUGLAS A-20 HAVOC/BOSTON (Aircraft

Monograph) (Fleischer, Rys) Enlarged edition of Aircraft Monograph series (96 pages !), packed with info, b/w photos, colour profiles and £ 8.99

drawings. Czech text. DOUGLAS SBD DAUNTLESS

(Crowood Aviation Series) (Smith, P) Design, development, operational use, specifications, unit allocations, orders of battle and operational successes all illustrated with over 150

photographs, many of which are previously unpublished. £ 29.95 F-104 (Przglad Konstruckcji Lotniczych) Polish A/C Construction Review series F-16 A/C FIGHTING FALCON (Pod Lupa 9)

Pod Lupa series for modellers. GATEFOLD BOOKS OF AMERICAN COMBAT AIRCRAFT

(Chant, C) 36 superb pull-out gatefolds fully described & detailed, covering aircraft & helicopters ranging from Bell AH-1F Cobra, through to Vought F-8J Crusader. £ 12.99 HORNET'S NEST: Marine Air Group 31 (Jolly,R) £ 12.99 Full colour coverage.

P-47 THUNDERBOLT ACES OF THE ETO/MTO (Osprey Aces 24) (Scutts, J)



£ 7.99 side-profiles. Text in Czech. MESSERSCHMITT Me262 (Baker, D) Full story from its tortuos development through to its operational days, including details of its specifications, and an insight into the men who designed and flew it.Illustrated with over 180 wartime photos. £ 25.00

We stock all major publishers of specialists books ONLY £ 6.50 for Squadron Signal in Action series Ask for our full catalogue - we refused to be beaten on service or prices

All major publishers stocked - Massive catalogue FREE on request

£ 4.99

£ 5.99

£ 10.99



£ 5.99

£ 69.95

published in Russia.Contains 2 large format detailed drawings and is illustrated with b/w £ 8.99 photos throughout.

SAAB 17 (Widfelt, Hall) Complete history of this little known aircraft. Fully illustrated with b/w and colour photos, drawings, side profiles.

Includes statistical and technical data. Text in Swedish. £ 29.95 SPITFIRE - YUGOSLAV STORY (Kolo, Dimitrievi) History of the Sptifires in Yugoslavian service from 1937 through WW2 and postwar years. Very well illustrated with b/w photos, colour profiles, drawings, plans, camouflage schemes etc. With summary and captions to the photos in English. £ 12.99

Ordering is easy: we accept all major credit cards, cheques drawn on a UK bank, Eurocheques etc. Postage for UK orders over £ 50.00 is FREE. Orders below £ 50.00 are only £ 3.50 -Overseas orders are charged at 15% of order value. See details at our Web Site at the address above.



FOUR PLUS UK DEPT. SAM, 29 Westwood Gardens, Hadleigh, Benfleet, Essex SS7 2SH Telephone (01702) 559308



Books Zlinek: an English Language, Czech-produced series covering western and Soviet aircraft with excellent drawings, colour photographs and plates and informative text. FROM 4+ PUBLICATION PRAGUE NEW MiG-15. All variants comprehensively covered this time with both 1/72nd and 1/48th scale drawings and photographs ...£10.50 No 2 T-38/F-5; Su-11 Fishpot-C No 1 F-16 Fighting Falcon; Su-15 Flagon No 4 Siebel Si-204; Su-17 No 3 D.H. Mosquito; Su-9; P-63 Kingcobra MiG-21£5.95 No 6 Avia S-199; Su-17M (Fitter C) No 5 MiG-21PF; La-5 Su-22.....£5.95 No 7 Gotha Go-145; U-200 Moravia; Two-seat Su-25 naval; MiG-23MF Hellfighter colour scheme MiG-24£7.45 Mig-23ML£7.95 No 8 Tornado, La-15, Tatra trucks Mig-29£8.50 No 9 Soviet operations and versions of the Hurricane: Late versions of the Su-17/22 Su-25.....£9.50 No.11 Tatra Armoured Cars; Su-17/22M3 No 10 F-104 Starfighter; Su-2M Fencer 1 No 12 Bf-109G-10 variants; Mi-2 Hoplite FROM Wydawnictwo Militaria Price Nos 1-12 £2.95 each plus 40p postage and packing, 60p for 2 or more books. He-60/He-114/Ar-95£5.95 NEW! Wings and Wheels II-2 and II-10 in detail......£9.50 £3.50 Vol 4 No 1 Spitfire Mk V NEW! Avia press An-2, Polish with an English summary......£7.99 £4.50 VOL 4 NO 2 MIG-29 IN DETAIL Japo Czech with an English summary Postage and packing: Books (except Zlinek) one 75p, two 50p each, three 40p each, four 30p Bf-109K£10.00 plus £1.00 P&P each, five or more post free. Overseas one 60p, two to four £1.00, more than four £2.00. FW-190F.G£9.00 plus £1.00 P&P

NEW for JULY

Early Tempest MKV profi pack £17.95 Ni-17 Vieux Charles std £10.75 Albatros Dr.1 Triplane profi £14.50 Eduard 1:72nd kits £10.75 Piper L-4 strip down £10.75 AML 1/72 injection moulded kits AML 7201 Heinkel He-46C £9.95 Bilek 1/72nd kits (all boxed) £9.50 Su-17 Fitter G £9.95 An-2 Colt £9.95 Lagg-3 type 35 £4.95 Lagg-3 type 66 £4.95 Yak-9DD/K/T £5.95 II-2 (Single Seat) £5.95 II-2m3 37mm cannon £5.95 Sikorsky S.XV1 £4.95	Eduard 1:48th kits	£17.95
Albatros Dr.1 Triplane profi £14.50 Eduard 1:72nd kits £10.75 Piper L-4 strip down £10.75 AML 1/72 injection moulded kits AML 7201 Heinkel He-46C £9.95 Bilek 1/72nd kits (all boxed) £9.95 Su-17 Fitter G £9.95 An-2 Colt £9.95 Dako 1/72nd kits £9.95 Lagg-3 type 35 £4.95 Lagg-3 type 66 £4.95 Yak-9DD/K/T £5.95 II-2 (Single Seat) £5.95 II-2m3 37mm cannon £5.95	Early rempest wirky pron pack	£10.75
Eduard 1:72nd kits Piper L-4 strip down £10.75 AML 1/72 injection moulded kits AML 7201 Heinkel He-46C £9.95 Bilek 1/72nd kits (all boxed) Su-17 Fitter G £9.50 II-28 Beagle £9.95 An-2 Colt £9.95 Dako 1/72nd kits £4.95 Lagg-3 type 35 £4.95 Lagg-3 type 66 £4.95 Yak-9DD/K/T £5.95 II-2 (Single Seat) £5.95 II-2m3 37mm cannon £5.95	NI-17 Vieux Charles stu	C14.50
Piper L-4 strip down £10.75 AML 1/72 injection moulded kits AML 7201 Heinkel He-46C £9.95 Bilek 1/72nd kits (all boxed) £9.50 Su-17 Fitter G £9.95 An-2 Colt £9.95 Dako 1/72nd kits £4.95 Lagg-3 type 35 £4.95 Yak-9DD/K/T £5.95 II-2 (Single Seat) £5.95 II-2m3 37mm cannon £5.95	Albatros Dr.1 Triplane proti	£14.00
AML 1/72 injection moulded kits AML 7201 Heinkel He-46C £9.95 Bilek 1/72nd kits (all boxed) Su-17 Fitter G £9.50 II-28 Beagle £9.95 An-2 Colt £9.95 Dako 1/72nd kits £9.95 Lagg-3 type 35 £4.95 Lagg-3 type 66 £4.95 Yak-9DD/K/T £5.95 II-2 (Single Seat) £5.95 II-2m3 37mm cannon £5.95	Eduard 1:72nd kits	
AML 1/72 injection moulded kits AML 7201 Heinkel He-46C £9.95 Bilek 1/72nd kits (all boxed) Su-17 Fitter G £9.50 II-28 Beagle £9.95 An-2 Colt £9.95 Dako 1/72nd kits £9.95 Lagg-3 type 35 £4.95 Lagg-3 type 66 £4.95 Yak-9DD/K/T £5.95 II-2 (Single Seat) £5.95 II-2m3 37mm cannon £5.95	Piper L-4 strip down	£10.75
AML 7201 Heinkel He-46C £9.95 Bilek 1/72nd kits (all boxed) Su-17 Fitter G £9.50 II-28 Beagle £9.95 An-2 Colt £9.95 Dako 1/72nd kits £4.95 Lagg-3 type 35 £4.95 Yak-9DD/K/T £4.95 II-2m3 £5.95 II-2 (Single Seat) £5.95 II-2m3 37mm cannon £5.95	AML 1/72 injection moulded kits	
Bilek 1/72nd kits (all boxed) Su-17 Fitter G £9.50 II-28 Beagle £9.95 An-2 Colt £9.95 Dako 1/72nd kits £4.95 Lagg-3 type 35 £4.95 Lagg-3 type 66 £4.95 Yak-9DD/K/T £4.95 II-2m3 £5.95 II2M £5.95 II-2m3 37mm cannon £5.95	AMI 7201 Heinkel He-46C	£9.95
Su-17 Fitter G £9.50 II-28 Beagle £9.95 An-2 Colt £9.95 Dako 1/72nd kits £4.95 Lagg-3 type 35 £4.95 Lagg-3 type 66 £4.95 Yak-9DD/K/T £4.95 II-2m3 £5.95 II-2 (Single Seat) £5.95 II-2m3 37mm cannon £5.95	Bilek 1/72nd kits (all boxed)	
II-28 Beagle £9.95 An-2 Colt £9.95 Dako 1/72nd kits £4.95 Lagg-3 type 35 £4.95 Lagg-3 type 66 £4.95 Yak-9DD/K/T £4.95 II-2m3 £5.95 II2M £5.95 II-2m3 37mm cannon £5.95	Su 17 Eittor G	£9.50
An-2 Colt £9.95 Dako 1/72nd kits £4.95 Lagg-3 type 35 £4.95 Lagg-3 type 66 £4.95 Yak-9DD/K/T £4.95 II-2m3 £5.95 II-2 (Single Seat) £5.95 II-2m3 37mm cannon £5.95	U OD Pacala	CQ 95
Dako 1/72nd kits Lagg-3 type 35 £4.95 Lagg-3 type 66 £4.95 Yak-9DD/K/T £4.95 II-2m3 £5.95 II-2 (Single Seat) £5.95 II2M £5.95 II-2m3 37mm cannon £5.95	II-28 Beagle	CO 05
Lagg-3 type 35	An-2 Colt	L9.95
Lagg-3 type 66	Dako 1/72nd kits	
Lagg-3 type 66	Lagg-3 type 35	£4.95
Yak-9DD/K/T£4.95 II-2m3£5.95 II-2 (Single Seat)£5.95 II2M£5.95 II-2m3 37mm cannon£5.95	Lagg-3 type 66	£4.95
II-2m3 £5.95 II-2 (Single Seat) £5.95 II2M £5.95 II-2m3 37mm cannon £5.95	Yak-9DD/K/T	£4.95
II-2 (Single Seat)£5.95 II2M£5.95 II-2m3 37mm cannon£5.95	II-2m3	£5.95
II2M£5.95 II-2m3 37mm cannon£5.95	IL 2 (Cingle Seat)	£5.95
II-2m3 37mm cannon£5.95	11-2 (Single Seat)	C5 05
Sikorsky S.XV1£4.95		CE OE
Sikorsky S.XV1£4.95	II-2m3 3/mm cannon	C4 05
	Sikorsky S.XV1	£4.95

/48th		
ak-9D/B	/R	£9.95
CM / Zlin	nek 1/72nd kits	
1-2 AsS	-82FN. (£1.00 P & P)	£10.95
lashbac	k 1/48th kits	
duard ki	ts with extra resin parts to make	new
ersions I	with improved detail. New decals.	
(I H 8919	Hansa Brandenburg W.29	£19.95
Eduard 1	:72nd etched brass	
2-256	SH-3H Seaking	£8.45
2-257	SR-71A Blackbird	£6.45
2-258	AO3 Skywarrior	£6.45
2-259	Ki-48 Lily	£6.45
72-261	Ki-49 Helen	£6.45
72-263	Harrier AV-8B	£5.45
72-264	Hurricane Mk.IIc	£5.45
72-266	KV-107	£6.45
	:48th etched brass	
18-235	UH-1N	£6.45
48-236	P-47N	£6.45
48-238	MiG-21 MF	£8.45

48-239 K	-46/11 Dinah£6.45	
48-240 P	47D£6.45	
BVHP 1:72	nd resin conversions and kits	
RVHP 7237	Grumman F4F-3S Wildcatfish £13.20	
	floats metal struts tailplane parts	
RVHP 7243	Grumman E-1B Tracer£21.50	
	fuselage, radome, tailplane, metal struts	
RVHP 7244	Grumman C-1A Trader£16.49	
	fuselage, engine nacelles, decals	
RVHP 7262	Douglas AD-4W/AEW-1£15.70	
	fuselage, radome, decals for two a/c	
SK Fw-190	Fw-190D11/13£5.99	
	converts Hasegawa Fw-190D-9 kit	
	I and WWII kits.	
(E) with etc	hed brass (D) decals	
HR 7203 A	batros D.II late (D)£14.85	
HR 7208 FG	cke Achgelis FA 225£14.85	
HR 7211 F	okker E.VI (D) (E)£14.85	
HR 7221 P	alz E.1 (D) (E)£14.85	
P & P 60p	per item except RVHP 7243 & 7244	
which are £	1.00	



LIPER HOPPY HOPFIC	
AIRES HOBBY MODELS	
Resin and etched brass detailing sets	
1:72nd scale	
7026 Bf-110g control surfaces	£1.45
7027 P-38J Lightning cockpit	£3.45
7029 Hs-129B cockpit	£3.45
7030 F4U-7 flaps	
7031 F4U-7 control surfaces	
7032 F6F-3/5 Hellcat cockpit set	
7038 Wright R-2600 complete kit	£3.45
1:48th scale	
4015 MiG-15 detail set	£16.85
4019 Fw-109 D-O detail set	£15 00
4019 FW-109 D-0 detail Set	67.00
4037 Nene/RD-45 jet complete kit	£7.00
4040 Kawasaki Ki-100 cockpit set	£5.60
4041 WWII German bomb loading loading car	t£5.60

Full list of Eduard, Progateam, Tally Ho!, Koster Aero Enterprises, Missing Link, are available free of charge with an order or on receipt of an SAE.

MISCELLANEOUS

Stainless Steel Wire 5.6 thou (1/4 inch at 1:48th scale) ideal for aerials and rigging biplanes. Tube of 50 x 18 inches £2.25 plus 50p P&P for any number of tubes.

FOUR PLUS ARE THE EDUARD SPECIALISTS

48

Eduard k	its with etched brass detail	
1/72nd		2.2
07201 5	Sopwith Schneider	£7.95
07202 5	Sopwith Bay okker D.VIII	£7.50
07203 F	Fokker E.III 'strip down'£	10.75
Fokker E.	V. 'Sea Eagle'	£7.50
Sopwith C	amel 'Strip down'	10.75
Fi-156 Sto	VII strip down£	10.95
1:48th	vii strip down	10.55
Fokker E.		£9.95
Siemens	Schuckert D.III£	11.95
Sopwith E	Baby in three versions£ Baulnier 'N'£	13.95
Hannover	r CL.IIIa£	19.95
Albatros (C.III£	19.95
Morane S	Saulnier 'L'	14.95
Sopwith F	Pup£	11.95
DEW-28	Floh	£9.95
Albatros I	D.V£	11.95
Sopwith 1	riplane	10.75
PZK-2 W	W1 Helicopter£	10.75
Albatros I Sopwith	D.V. 'Red Baron'£	10.75
Pfalz D.II	1£	10.75
Albatros I	D.Va 'Mailed Gauntlet'	10.75
Pfalz D.1	11 Werner Voss	£9.95
Farly Ton	Mk.V standard kit	17.95
Bell X-1 S	Standard kit	10.75
Bell X-1	profi pack£	14.95
Classic /	Airframe 1:48th Kits	
MiG 3	42	18.95
Defiant N	1k.1£	24.95
Macchi C	2.200	18.95
Polikarpo	ov I-153	18.95
He-51A	Floatplane)	18.95
	prass detail sets	.10.55
	F-4FJ/S	£4.95
72-142	F-15D	£5.95
72-143	A6M2-N Zero	£4.95
72-144 72-145	A-6E Prowler int	£5.95
72-146	A-6E ext	£7.95
72-147	Spitfire Mk V	£4.95
72-148	F16A T6G Texan	£4.95 ¢5.95
72-149 72-150	Bf-110G-4	£6.45
72-151	EA-6B Prowler	£8.45
72-152	F-16C	.£6.45
72-153	Su-22M-4-int	£6.45
72-154 72-155	P-61 Black Widow J1N Irving	£6.45
72-156	C6N Myrt	.£5.45
72-157	Su-22M-4-ext	.£5.45
72-158	F-18A F-14A	£6.45
72-159 72-160	B-26 Marauder	£8.45
72-161	F-16B	.£6.45
72-162	A-4F Skyhawk	.£6.45
72-163	MS.406 North American F-100F	.£6.45
72-164 72-165	Kawanishi N1K1 George	£5.45
72-166	B-25B/C	£6.45
72-167	CH-47D Chinook	£8.45
72-168	S-3B Viking	£6.45
72-169 72-170	He-111 B-17 E/F/G bomb bay	£6.45
72-171	B-17 Undercarriage	£6.45
72-172	B-17 Interior	£8.45
72-173	B-17 Flaps	£6.45
72-174 72-175	Hs 129B	£3.45
72-175	He-111 bomb bay	£6.45
72-177	Polikarpov I-16 type 18	£5.45
72-178	Do-17Z interior	£6.45
72-179 72-180	Do-17Z exterior SAAB J-35 Draken	£5.45
12-100		

	JOILI FOO MILE IIIE	1
72-181	T-28 Trojan£5.45	
72-182	Arado 234C£5.45	
72-183 72-184	Kyushu J7W1 Shinden£5.45 Arado Ar-234C Blitz£5.45	
72-185	He-162£4.45	
72-186	Horten IX/Go-229£4.45	
72-187	Su-22 UM£5.45	
72-188	A-7E Corsair II£6.45	
72-189	F-117A£6.45	
72-190 72-191	A-4M Skyhawk£5.45 B-24J Liberator£8.45	
72-192	SBD-3 Dauntless£6.45	
72-193	B-24 bomb bay£8.45	
72-194	Bf-109F2/F4£5.45	
72-195	UH-1B Huey£5.45	
72-196 72-197	Ju-87D5 Stuka	
72-197	AH-64A Apache£5.45	
72-199	TBM/TBF-1c£6.45	
72-200	Do217K/N£6.45	
72-201	P-38J£5.45	
72-202	PV-1 Ventura£8.45	
72-203 72-204	Su-34£5.45 B-29A Superfortress£8.45	
72-204	Ki-45 Toryu/Nick£6.45	
72-206	Petlikarpov Pe-2£6.45	
72-207	Hurricane Mk. 1£5.45	
72-208	ACH-47£6.45	
72-209	F4F-4 Wildcat£6.45 MH-53E Ext£6.45	
72-210	MH-53E Int£6.45	
72-212	F-105G£4.45	
72-213	A5M-2 Claude£4.45	
72-214	Fiat BR-20£6.45	
72-215	F-86D Sabre Dog£5.45 F6F-5£6.45	
72-216	Hurricane Mk11£5.45	
72-218	P1Y Frances£6.45	
72-219	If-28 Beagle£6.45	
72-220	Me-410B£5.45	
72-221	F2A2 Buffalo£5.45	
72-222 72-223	Spitfire VIII£5.45 PZL-23 Karas£6.45	
72-224	H-34£6.45	
72-225	Spitfire Mk.V£5.45	
72-226	G4M Betty£6.45	
72-227	A-1J/H Skyraider£5.45	
72-228	F-86D/J Scorpion	
72-230	FW-190D-9£5.45	
72-231	F1M2 Pete£4.45	
72-232	Bf-109G-14£5.45	
72-233 72-234	Buffalo 339£5.45 Spitfire IX£5.45	
72-234	Bf109G-10£5.45	
72-236	F-14A Tomcat£4.45	
72-237	Me-210A-1£6.45	
72-238	MiG-23M1£6.45	
72-239	F-104G Starfighter£6.45 B5N Kate£5.45	
72-240	Fw-190A/R-11£5.45	
72-242	PBY-5A Catalina£5.45	
72-243	C-130 Hercules interior£6.45	
72-244	TBM-3 Avenger interior	
72-245	TBM-3 flaps and bomb bay£6.45 C-130 Hercules exterior£6.45	
72-246	J2M2 Jack£5.45	
72-248	Ne-262 Schwalbe£5.45	
72-249	A-10 Thunderbolt 11£6.45	
72-250	Aichi M6A1 Seiran£5.45	
72-251 72-252	CH-46D£5.45 C-47 Dakota£6.45	
72-252	Dewonting D-520£5.45	9
72-255	Ki-44 11 Tojo£5.45	10
48-120	F-15A/C Interior£4.95	£.
48-121	A6M5 Zero£4.95	
48-122 48-123	Zero flaps£4.95 F-4B/N£5.95	
48-123	F-15E Int£4.95	
48-125	F-15E ext£5.95	
48-126	A-20G Boston int£4.95	
48-127	A-20G Boston ext£4.95	

48-128	Mirage 11C£5.95	48-197	P-47D£6.45
48-129	Ju-87B/R Stuka£5.95	48-198	F-104 Starfighter£8.45
48-130	Buccaneer ext£6.45	48-199	P-51B Mustang£5.45
48-131	F4F 4 Wildcat£5.45	48-200	P-51D Mustang£5.45
48-132	Buccaneer int£6.45	48-201	J2M3 Raiden (Jack)£5.45
48-133	F-16C£6.45	48-202	Seafire Mk46/47£5.45
48-134	A-36/P-51B£5.45	48-203	Lysander Mk.III£6.45
48-135		48-205	Me262 Schwalbe£6.45
10100		40 200	MCLOL CONTRIDUCTION

8-135	P-40N	20.45
8-136	Jaguar GR.1	£6.45
8-137	Jaguar A	£6.45
8-138	He 111H Interior	£8.45
8-139	He 111H Exterior	£4.45
8-140	He 111H Bomb Bay	£6.45
8-141	P-38M Lightning	.£6.45
8-142	SBD-4 Dauntless	£6.45
8-143	Dauntless Flaps	.£6.45
8-144	Avenger Bomb Bay	£6.45
8-145	Avenger Exterior	.£6.45
8-146	Avenger Interior	.£6.45
8-147	Ju-188E	£6.45
8-148	Ki-61 Hein	£5.45
8-150	Su-27 Flanker	£6.45
8-151	A-20B/C	£6.45
8-152	N1K1 George	£5.45
8-153	Me-262A	.£6.45
8-154	Fw-190 A-3	£6.45
8-155	F-14A Tomcat	£6.45
8-156	S-3A Viking	£6.45
8-157	Mosquito FB.V1	£6.45
8-158	Avia S-199	.£5.45
18-159	Horten 1X	£5.45
18-160	AH-64 Apache	.£6.45
18-161	F-117A Int	£5.45
18-162	F-117A Ext	.£6.45
18-163	Macchi C 202	.£6.45
48-164	MC 202 flaps	£4.45
48-165	A-7E Corsair II	.£6.45
48-166	Hs129B	£6.45
48-167	Fw-190D-9	.£6.45
48-168	F6F-3/5 Hellcat	.£5.45
48-169	Hurricane Mk.1	.£6.45
48-170	Ki-100	.£6.45
48-171	Su-27B	£6.45
48-172	A-6E/EA-6A	£6.45
48-173	Su-22M4	£6.56
48-174	P47N Thunderbolt	£6.45
48-175	P-39 Airacobra	£6.45
48-176	A6M-3 Zero	£5.45
48-177	MiG-15 bis	£6.45
48-178	F7F-3 Tigercat	£6.45
48-179	Spitfire Mk. XIV	£6.45

48-206	TBM-3 Avenger	£6.45
48-207	B-17F/G interior	£6.45
48-208	B-17F/G exterior	£6.45
48-209	B-17 Armament	£6.45
48-210	V-1	£4.45
48-211	Meteor F.Mk.I	£5.45
48-212	Ki-44 Tojo	£5.45
48-213	, P-40K Warhawk	£8.45
48-214	BAe Sea Harrier FRS	£5.45
48-215	Beaufighter Mk.V	£6.45
48-216	Me-163B Komet	£4.45
48-217	Pfalz D.III	~
48-218	Albatros	£5.45
48-219	M6A1 Seiran	
48-220	Aichi B7A2 Grace	
48-221	F-18A Hornet	£6.45
48-222	P-40N	£5.45
48-223	P-40N flaps	£5.45
48-224	Ta-152H-1	£6.45
48-225	SBD-5 Dauntless	the second s
48-226	SB2C Helldiver	
48-227	II-2m3 Stormovik	£6.45
48-228	II-2m3 flaps bombs	£8.45
48-229	He-162A-2	£4.45
48-230	Bf-109G-6	£6.45
48-231	He-219 Uhu	£6.45
48-232	Hurricane Mk.6	£6.45
48-233	Hunter Mk.6	£6.45
48-234	P-38F/G/H	£6.45
32-015	F4F-4 Wildcat	£6.45
32-016	Bell AH-1G Cobra	£6.45
32-017	P-40E Warhawk	£8.45
32-018	A5M5 Zero	£8.45
32-019	Bf110G-4 interior	£6.45
32-020	Bf110G-4 exterior	£6.45
32-021	F4U-1D	£8.45
32-022	ME-262A interior	£8.45
32-023	ME-262A exterior	
32-024	F-4F Phantom Int	£6.45
32-025	F-4F Phantom ext	£8.45
32-026	F6F-5 Hellcat	£8.45
32-027	F-86F int	£0.45

48-179	Spittire IVIK. AIV		32-027	F-86F int	£6.45
48-180	Ka-50 Hokum	£6.45		F-86F ext	
48-181	F4U-1 Corsair	£6.45	32-029	Spitfire Mk. V. int	\$6.45
48-182	PBY-5A Catalina	£6.45	32-029	Spitfire Mk. V. ext	£6.45
48-183	F-100C/D	£6.45	,32-030	E 15E strike socie	EA 45
48-184	Ki-46 III Dinah	£6.45	32-031	F-15E strike eagle	CC 45
	E 96E	£5.45	32-032	F-4C/D Phantom	£0.45
48-185	F-86F	CE AE	32-033	Ju-B7B-2	£6.45
48-186	Typhoon		32-034	Tornado IDS	£8.45
48-187	TBM-1C Avenger	£6.45	32-035	Fw-190A/AB	F8 45
48-188	Dewotine D-520	£5.45	32-035	FW-190AVAD	CC AE
48-189	TBM-1c flaps	£6.25		Fw-190A/AB flaps	£0.45
48-190	F-82 Twin Mustang	\$6.45		RESCRIBING TEMPLATES	
	CANAL Tripe II Detty	CE AE	00-001	Circles and ovals	£2.95
48-191	G4M1 Type II Betty		00-002	Squares and oblongs	£2.95
48-192	Bf-110G	£0.45	00-002	Ovel and chlong covers	C1 05
48-193	T-33 Thunderbird	£6.45	and the second se	Oval and oblong covers	L1.95
48-194	F4U-1 Corsair	£5.45	00-004	Covers and hinges	£2.95
48-195	P-40B	\$8.45	00-005	Oblongs	£2.95
48-195	Bf-109E3/4	£5.45	00-006	Ovals	£2.95
40-190	DI-109E0/4	TATELLE TRACTORISTICS IN TO	00 000		a fair of the second se

Postage & Packing for Eduard etched brass, decals and Koster accessories: To UK addresses 1-3 pieces 30p. 4-6 pieces 50p, 7 pieces or more post free. EU by Credit Card at cost otherwise any quantity 75p. Other Countries by Credit Card at cost, otherwise any quantity £1.50. Kits 1:72nd UK:- one 60p, two £1.20,three or more, post free. Kits 1:48th UK:- one £1.00, two £2.00, three kits or more, post free. EU: all Credit Card orders at cost, otherwise 10% of order. Other countries: all Credit Card orders at cost, otherwise 15% of order. Etched brass, decals and accessories are sent post free when ordered with kits. Access/Mastercard/Eurocard, for Delta Card minimum order £15.00

The Aviation Hobby Shop

Dept SAM20 4 Horton Parade, Horton Road, West Drayton, Middlesex UB7 8EA Tel: (01895) 442123 Fax: (01895) 421412

NEW AND RECENT ITEMS THIRD GROUP DECALS 1/72nd & 1/48th

72-018:- Messerschmitt BF-109:- JG 5 Eismeer F-4/G-6:-Hptm. Horst Carganico - II Gruppenkommander BF-109G-6 Late 1943. This aircraft carries a rather large Mickey Mouse emblem on one side of the aircraft. Colour scheme is standard RLM 74/75/76 FW. Rudolf "Rudi" Muller - 6th Staffel BF-109F-4 late 1942 - Pestamo, Finland:- Yellow 3, carries emblem of a cat forward of the front cockpit glass.Colour scheme is RLM 70/74/75/02/76.Lt Henrich Ehrler 6th Staffel - BF-109F-4 - July 1942-Petasamo, Finland:- Yellow 12, this aircraft carries a scheme ofRLM70/74/75/76.Oblt. Hans Schneider, 10th Staffel -BF-109G-6-October, 1944 -Kaamanen, Finland:- Black 4, this aircraft carries a scheme of RLM74/75/76.FW. Henrich Bartels, 8th Staffel - BF-109F-4:- Black 13, this aircraft carries a scheme of RLM70/74/75/76. £4.95

72-019:-Messerschmitt BF-109:- Stab/JG 3 "Udet"- F-2/4/G-2:-Hptm.Hans von Hahn - I Gruppenkommander BF-109F-2, Wnr 5458 - July, 1941-Eastern front. Colour scheme is RLM74, 71, 75 and RLM76. Hptm. Kurt Brandle - I Gruppenkommadeur BF-109F-4, Wnr 13387 - August, 1942, Frovlov (Stalingrad)-Eastern Front. Colour scheme of RLM02/70/74/75/76, unknown style of spinner, Yellow fuselage band and probable lower engine cowling and lower wingtips.Obst. Wolf-Deitrich Wilcke - Kommodore BF-109G-2/E6 - Late 1942- Eastern Front:-Colour scheme is RLM74/75/76 with RLM 02/70/74 Motling, RLM780 spinner, yellow lower engine cowling, lower wingtips, and fuselage band. Heavey exhaust stains were present along the wingroot.III Gruppe Technical Officer BF-109F-4 - Eastern Front:-Colour scheme is RLM 70/74/75/79/78 with RLM 02/70/74 motling, RLM70 spinner and swatch on theupper cowling, RLM79 canopy framework, RLM74 supplementray windscreen armour, yellow fuselage band and possible yellow lower engine cowling and wingtips. I Gruppe Technical Officer BF-109F-4/R-1, unkown Wnr, Summeer, 1942- Southern Russia:- Colour Scheme is RLM70/74/79/78, yellow or RLM76 tipped white/black spinner, yellow lower engine cowling, RLM74 supplementry windscreen armour and windscreen frame.RLM79 canopy frame, probale yellowfuselage band and lower wingtips £4.95 72-020:-Messerschmitt BF-109F-2/4/G-2 JG-52 :-Oblt.Herman Graf-(.Staffelkapitan BF-109G-2, WNr 13531-September, 1942-Russia:- Yellow 1:- Colour Scheme is RLM74/75/76 with heavy RLM74/75 from mid fuselageto the tail. Yellow or RLM70/Yellow halved spinner with RLM70 backplate. Forward panel of two panel yelow fuselage band overapnited with fresh(darker)RLM74,Probale yellow lower engine cowling and lower wingtips.Hptm. Karl-Heinz Leesmann- I Gruppenkommandeur BF-109F-2, Wnr 8155 - July,1941- Holland. Colour scheme is RLM74/75/76 with RLM02/74 or 74/75 mottling, yellow engine cowling and rudder. Hptm. Helmut Bennemann - I Gruppenkammandeur BF-109G-2/R6 - Russia:-Colour scheme is RLM74/75/76 with white/balcked halve or guarterd spinner with RLM70 backplate, Yellow fuselage band and probable lower wingtips.O.Oblt.Guntehr Rall- 8.Staffelkapitan BF-109G-2 - Russia,Black 13:-Colour scheme is RLM74/75/76 with RLM70 or 1/3 white-RLM70 spinner, RLM76 wingroots, yellow fselage band and probable lower wingtips.Oblt.Johannes Steinhoff - 4.Staffelkapitn BF-109F-4- Russia:-Black 1:-Colour Scheme is RLM74/75/76 with probable RLM70 spinner, yellow engine cowling and lower wingtips, yellow double fuselage band, red rudder trim tab. £4.95

metal sand filter screen. Lt Helmut Fenzel - 7th Staffel BF-109F-4/Trop -Wnr 13136 October 26,1942, Balck 7:-Colour scheme is Factory applied RLM78/79 with white spinner, nose band, Fuselage band and wingtips, white taped nose cannon blast tube, sand filter screen is shiny natural metal, rudder touched up with either yellow, Italian sand, or field mixed tan, probably to mask the kill markings of a previous pilot. £4.95

48-036 - JG26 Focke Wulf FW-190D-9:- Unkown pilot - Geschwaderstab Wnr 401392 Germany 1942, Balck 5:-Colour scheme is RLM81/83/76.RLM70 or RLM24(green) spinner.RLM84 oversprayed vertical tail with RLM81/82 mottling.Unkown pilot - 10th Staffel Wnr 500613 -Celle,Germany -1945, Balck 10:-Colour is RLM75/81/76 with heavy RLM75/81/83 mottling on the vertical tail.Unkown pilot - 7th Staffel Wnr 500968 Schleswig, Germany Summer 1945. Brown 18:-Colour Scheme RLM81/83/76. Yellow or natural lower engine cowling. The left main gear door, and the right was oversprayed with RLM81. Unkown pilot - 15th Staffel Wnr 60014 - Wilhelmshaven, Germany - 1945, Yellow 14:-Colour scheme is RLM82/76, RLM82 windsreen framing, RLM83 densly oversprayed gun cowling, fuselage spine, and probably upper wings as well £4.95

48-049 -Messerschmitt BF-109:- Stab/JG 3 "Udet"- F-2/4/G-2:-Hptm. Hans von Hahn - I Gruppenkommander BF-109F-2, Wnr 5458 -July,1941- Eastern front. Colour scheme is RLM74,71,75 and RLM76. Hptm. Kurt Brandle - I Gruppenkommadeur BF-109F-4, Wnr 13387 - August, 1942, Frovlov (Stalingrad)-Eastern Front. Colour scheme of

ALL MAIL ORDER WITHIN THE UK SENT POST FREE TELEPHONE ORDERS WELCOME, QUOTING VISA / ACCESS / AMEX / DINERS CARD No. AND EXPIRY DATE.

Can't get into the shop? Give us a call on our 24 hour answering machine for a copy of our FREE catalogue. Orders are usually despatched within a few days if in stock. However, due to postal delays, please allow 28 days before enquiring about outstanding items

PZW 1/72 Scale	
SZD-41 Janstar Satndard	£1.99
IS-1 Sep	£1.99
SZD-9 Bocain	£1.99
SZD-22 Mucha	01.00
SZD-19 Zefir	£1.99
SZD-16 Gil	£1.99

PARAGON DESIGNS 1/72 Scale

72048 Lancaster Hercules Radial engines and Nacelles	£15.99
72049 Lancaster Bulged Bomb doors (for 8000 lb Bomb	
72053 F/A 18 Bulged Wheels	£2.75

PARAGON DESIGNS 1/48 Scale

48084 Mikoyan Mig-21 Recce Pod Type "D"	£5.75
48085 Mikoyan Mig-21 Recce Pod Type "R"	
48109 P-47 Thunderbolt Open Gun Bays (Haseagawa)	£5.50
48119 Lincoln Saddle Type radome with scanner	
48120 Lancaster Hercules Radial Engines and Nacelles	
48121 Lancaster Narrow Blade props x 4	
48122 Lancaster Unshroouded Exhaust x 8	£4.99
48123 Lancaster Tallboy Conversion	£21.99
48125 Lancaster Bulged Bornb door with Ventral Turret	£12.99
48126 Lancaster Bulged Bomb doors (for 8,000lb bomb)	
48128 F/A 18 Bulged Wheels	£3.30

7236 Mosquito Bulged Carnera Bay	£2.75
7237 Mosquito 'Twin Highball ' Conversion (Matchbox)	£6.50
7238 F-4 Phantom Flaps	£2.50
7239 Israeli RF-4ES 'Peace Jack Nose (Fujimi F-4E)	£3.60
7240* A.S.V. MKII Radar Aerials (Sunderland, Catalina etc)	£5.50
7241" RAF 100 Group Lancaster, Stirling, Halifax (Airfix)	£7.25
7242* RAF 100 Group B-17G and B-24M/J Conversion	£7.25
7243 B-17 Flaps	£5.99
7244 B-17H/SB-17G Conversion	£11.99
7248 Lancaster Hercules Radial engines and Nacelles	£15.99
7249 Lancaster Bulged Bornb doors (for 8000Is Bornbs)	£6.99
7253 F-18 Bulged Wheels	£2.75

PARAGON DESIGNS 1/48 Scale

* Indicates Etched Brass Parts are Included	
	£6.60
4802 2 x RAF Tornado Hindenburg Tanks	
1000 Q DAF Tamadaa (D000)'a	£8.75
4804 RAF Tornado Wing and Fuselage Pylons .	£5.50
4805 F-15E Strike Eagle Update (Hasegawa)	
4806 F-111F Afterburners	
4807 Tornado Flaps and Slats (Italeri)	£12.99
4808 Tornado Afterburners	
4809.2 x Tomado MR MK 10 Seats	\$4.75

72-021:-I & IVJG-1 "Oesau" 1944 - Focke Wulf FW-190A-6/7:-Oblt.Rudiger von Kirchmayer - 6th Staffel FW-190A-6, Wnr unkown, Stormede, Germany - May 1944:- Red 13:-Colour scheme is RLM75/75/76, white spiraled RLM70 spinner, yellow lower engine cowling, balck exhasut panels, and probable red trim tabs. Hptm.Al; fred Grislawski - 1/Staffelkapitan - FW-190A-7, WNr 430965 Dortmund, Germany - January 1944:-White 9:-Colour Scheme is RLM74/75/76 with white spinner, balck exhaust panels, yellow or (red) lower engine cowling and sotf edged lower wingtips, RLM76 wingroots, and probably red trim tabs, RLM76 wrap onto upper wing leading edge.Maj.Heinz Bar - II Gruppenkommadeur FW-190 7, Wnr 431007 Stormede, Germany - April 1944:- Red 13:- Colour schem is RLM74/75/76 with RLM75 upper engine cowling and forward area of gun cowling, white spiraled RLM70 spinner, yellow lower engine cowing, balck exhaust oanel matting(probable), red fuselage band. Unkown pilot - 2nd Staffel FW-190A-7, WNr 430352 Dortmund, Germany - April 1944:- Black 3:-Colour scheme is RLM74/75/76 with red or RLM70 spinner, black cowline ring,black/white striped nose,balck exhaust panels,RLM76 wingroots,and re trim tabs. 48-024- Focke Wulf FW-190A-4/6 VJG 1:-Lt.Eberhard Burath - I Gerupp Adjutant FW-190A-4, Wnr 581 Holland, Spring 1943:-Balck < I:- Colour Scheme is RLM74/75/76 with light RLM74 mottling on the fuselage and vertical tail, Red or RLM70 spinner. Balck and white stripped engine cowling with yellow lower engine cowling, Balck exhaust panel matting with white edge on the upper flash.Lt.Heinz-Gunther Luck - 1st Staffel - FW-190A-6,WNr unkown Deelen,Holland - September 1943, White 9:-Colour scheme is RLM74/75/76 with black spiraled white spinner, black cowling ring, black and white checkered engine cowling, yellow engine cowling, and wavey wing leading edge demarcation. Unkown pilot - 1st Staffel FW-190. 4, WNr unknown Deelen, Holland - April 1943:- White 8:- Colour scheme RLM74/75/76 with RLM02 speckling along the sides of the upper fuselage, White spinner and engine cowling with yellow lower engine cowling, Balck exhaust panels, possible dirty white or yellow rudder with heav mottling. Fw.Fritz Husser - 1st Staffel FW-190A-4, WNBr 583 Deelen, Holland - April/May 1943:- White 10:- Colour scheme is RLM74/75/76.white spinner and engine cowling with yellow lower engine cowling, balck exhaust panels.RLM76 trailing wingroots. 48-025 - Focke Wulf FW-190A-4/5 in Holand:- Lt.Rudgiger von Kirchmayer -Tcehnical Officer FW-190A-5, Wnr Unkown Holland -Spring 1943:-Black <0:-Colour is RLM74/75/76 with RLM02/70/74 mottlin on fuselage and vertical tail. Green-Tipped RLM70 spinner, Red or Yellow lower engine cowling.Black Exhaust panel matting and possibly the wingroo as wells, White outline upper wing and fuselage wing wing crosses. Unkown pilot - 4th Staffel FW-190A-4, Wnr 526 Holland 1942; White 10:-RLM74/75/76 with extened yellow engine cowling, black exhaust oanels, and RLM02 fuselage mottling, The RLM70 spinner may have and white tip.Carnoflage on the cowling extends downwwards to enhance the vizual contrast of the Tatzelworm. Unkown pilot - 6th staffel FW-190A-4, WNr unkown Leeuwarden, Holland - March 1943:- Yellow 10:-Colour scheem RLM74/75/76 with RLM74 fuselage spine.Balck exhaust panels, yellow rudder, and red trim tabs. Probable yellow tipped RLM70 spinner and yellow lower engine cowling.Fw.Kormer - 5th Staffel FW-190A-4,WNr 7032 Woensdrecht, Holland - January 1943:- Balck 10:- Colour scheme is RLM74/75/76 with red tipped RLM70 spinner, extended yellow lower engine cowling, and red trim tabs. Right side of fuselage of fuselage apparently sprayed with RLM75. 48-027:-I & II/JG-1 "Oesau" 1944 - Focke Wulf FW-190A-6/7:-Oblt.Rudiger von Kirchmayer - 6th Staffel FW-190A-6, Wnr unkown, Stormede, Germany - May 1944:- Red 13:-Colour scheme is RLM75/75/76, white spiraled RLM70 spinner, yellow lower engine cowling, black exhaust panels, and probable red trim tabs. Hptm.Al; fred Grislawski - 1./Staffelkapitan - FW-190A-7.WNr 430965 Dortmund, Germany - January 1944:-White 9:-Colour Scheme is RLM74/75/76 with white spinner, balck exhaust panels, yellow or (red) lower engine cowling and sotf edged lower wingtips,RLM76 wingroots,and probabl red trim tabs,RLM76 wrap onto upper wing leading edge.Maj.Heinz Bar - II Gruppenkommadeur FW-190A-7, Wnr 431007 Stormede,Germany - Apr 1944:- Red 13:- Colour scheme is RLM74/75/76 with RLM75 upper engine cowling and forward area of gun cowling, white spiraled RLM70 spinner, yello lower engine cowing, balck exhaust oanel matting(probable), red fuselage band.Unkown pilot - 2nd Staffel FW-190A-7,WNr 430352 Dortmund, Germany - April 1944:- Balck 3:-Colour scheme is RLM74/75/ with red or RLM70 spinner, black cowling ring, black/white striped nose, balck exhaust panels, RLM76 wingroots, and red trim tabs. £4.9

RLM02/70/74/75/76, unknown style of spinner, Yellow fuselage band and probable lower engine cowling and lower wingtips. Obst. Wolf-Deitrich Wilcke - Kommodore BF-109G-2/E6 - Late 1942- Eastern Front:-Colour scheme is RLM74/75/76 with RLM 02/70/74 Motling, RLM780 spinner, yellow lower engine cowling, lower wingtips, and fuselage band. Heavey exhaust stains were present along the wingroot.III Gruppe Technical Officer BF-109F-4 - Eastern Front:-Colour scheme is RLM70/74/75/79/78 with RLM 02/70/74 motling, RLM70 spinner and swatch on the upper cowling, RLM79 canopy framework, RLM74 supplementray windscreen armour, yellow fuselage band and possible yellow lower engine cowling and wingtips. Gruppe Technical Officer BF-109F-4/R-1, unkown Wnr, Summeer, 1942-Southern Russia:-Colour Scheme is RLM70/74/79/78, yellow or RLM76 tipped white/black spinner, yellow lower engine cowling, RLM74 supplementry windscreen armour and windscreen frame.RLM79 canopy frame, probale yellow fuselage band and lower wingtips £4.95 48-052 - JG 52 - Messerschmitt BF-109F-2/4/G-2:- Oblt.HermannGraf -9th Staffel Kapitan BF-109G-2, Wnr 13531 - September, 1942 - Russia:-Colour Scheme is RLM74/75/76 with Heavy RLM74/75 from mid fuselage to the tail. Yellow or RLM70/Yellow halved spinner with RLM70 backplate. Forward panel of two panel yellow fuselage band overpanuited with fresh(darker) RLM74.Probable Yellow lower engine cowling and wingtips.Hptm.Karl-Heinz Lessmann - I Gruppenkommandeur BF-109F-2,WNr 8155 - July,1941 - Holland, Colour scheme is RLM74/75/76 with RLM02/74 or 74/75 mottling, yellow engine cowling and rudder. Hptm. Helmut Bennemann - I Gruppenkommandeur BF-109G-2/R6 - Russia:-Colour scheme is RLM74/75/76 with white/black halved or guarterd spinner with RLM70 backplate, yellow fuselage band and probable lower wingtips.Oblt.Gunther Rall - 8th Staffelkapitan BF-109G-2 - Russia, Balck 13:-Colour scheme is RLM74/75/76with RLM70 or 1/3 white RLM70 spinner, RLM76 wingroots, yellow fuselage band and probable wingtips. Oblt. Johannes Steinhoff - 4th Staffelkapitan BF-109F-4 - Russia, Black 1:-Colour Scheme is RLM74/75/76 with probable RLM70 spinner, Yellowengine cowling and lower wingtips, yellow double panel fuselage band.Red ruder trim tab. £4.95 ACADEMY 1/72 Scale P-39Q/N Airacobra

	P-39Q/N Airacobra P-47 Razorback		Ilyushin II-2M with Sk Dougals SBD-1 Daur
	ACADEMY 1/48 Scale MiG-21PF Fishbed	£13.99	DYNAVECRTOR 1/4 Douglas A2D-1 Skys
	TANKA AND DUIL		
OA-	TAMIYA 1/48 Scale	015 00	REVELL 1/144 Scale
n	Douglas A-1H Skyraider Douglas F4D-1 Skyray	£15.99	Avro RJ-85 Satic A-300-600ST "E
d.	REVELL 1/72 Scale	00.05	ISRA DECALS 1/72
k	Fw-190F-8/A-8 & BV246 "Hagelhorn"	£2.95	Israeli Air Force Squa
ng red	Messerschmitt P.1011 Nightfighter		aircraft including som
.95	Arado Ar-234C3 & E.381 Julia Domier Do.217K1		Mosquito, Meteor, Our , A-4, Vatour, Magister, /
	Messerschmitt Me-262B-1a/U-1	£2.95	,A-4, valoui, iviagister,/
pe			ACADEMY 1/48 Sca
	REVELL 1/144 Scale		Hawker Hunter FGA.
	SA-330 Puma	£5.95	Hakwer Hunetr F.6
1	REVELL 1/48 Scale		P-47D Thunderbolt
	Junkers Ju 88A-4	622.05	MATCHBOX 1/72 Sc
	Douglas C-47 Skytrain Berlin Airlift	£22.95	NA F-86A Sabre
		LEE.00	Domier Do-28D Skys
	PEGASUS 1/72 Scale		Douglas A-20 Boston
DA-	Albatross D.I/D.II Fighter	£11.99	Bae Lighning F.MK 2
eis	Arsenal VG.33	£12.99	AIRFIX 1/48th Scale
	DRAGON 1/48 Scale	and the	Bae Sea Harrier F/A.
avy	Focke Wulf Fw-190D-12 Torpedo Flugzeug	£23.50	
			RED STAR 1/72 Sca
	STARR MINATURES 1/144 Scale Resin Me-163 Kornet with Tractor	00 33	Yakovlev Yak -3
.95	We-105 Komet with mactor	£0.00	Anatra Anasal DS
	MONOGRAM / REVELL 1/32 Scale		M+E MODELS 1/72 S
	MONOGRAM / REVELL 1/32 Scale Hawker Typhoon	£17.95	Spitfire T. Mk9 Conve
ng			
oto	MONOGRAM / REVELL 1/48 Scale P-47D Thunderbolt Razorback	00.05	FROG MODELS 1/72
n	Messerschmitt Me 410B.	£21 05	Grumman Hellcat F N
	Spitfire Mk.II	£9.95	AEROFAX BOOKS
nd	B-17F Flying Fortress		Eurofigther 2000
	UH-1 Huey Hog	£8.99	Grumman F-14 Tomc
	P-40B Tiger Shark	£9.95	Mig 25 Foxbat and M
	P-38J Lightning	£10.95	Tupolev Tu-95/Tu-142
n is	B-17G Flying Fortress	£22.95	Convair B-58 Hustler
	A-10 Thunderbolt II	£15.95	Boeing KC-135 Strate
	B-29 Superfortress	132.95	
	B-36 Peacemaker P-61 Black Widow	£13.05	* Indicates Etched B
ie			7201 A-26A Counter I
	MONOGRAM 1/72 Scale		7202 A-26 Invader Fla
.95	MONOGRAM 1/72 Scale B-52 Stratofortress	£32.95	7203 A-26 Invader Sit
			7204 PB-1W Convers
	SQUADRON SIGANL BOOKS T-6 Texan in Action		7205 YB-40 Gunship
	I-b Texan In Action	£6.99	7206 B-17 BTO 'Mick
	Allison Engine Mustang Walkround B-25 Mitchell Walkround	£12.99	7208 B-29 Flaps 7209 Lancaster Tallbo
	Finish Air Force 1939/45	£10.95	7210 Lancaster Gran
			7211 Lancaster bulge
	P-47 Thunderbolt		7212 Lancaster Padd
bly	P-47 Thunderbolt	£10.95	7213 Six stub unshro
bly			7215 Mercedes 160H
ll	HALL PARK PUBLICATIONS BAC Lightning	011 50	7216 Mercedes 180H
pril	DAO LIGHTING	£11.50	7217 4 x Differmt WW 7218 4 x 9.5mm WW
low	WAPJ SPECIALS		7219 4 x 11.5mm WV
	Grumman F-14 Tomcat	£24.95	7220 8 x Spandau Ma
			7221 3 x 10'6" WWI F
/76	Schiffer Books Air 200. Aircraft of the US Bicentenial		7222 3 x Different WW
K	Air 200. Aircraft of the US Bicentenial	010.05	7223 2 x Differrent W
.95	(over 190 colour and B/W photos) North American XB-70 in Colour	£16.95	7225 Mosquito early s 7226 Mosquito Bomb
		E 10.95	7227 Mosquito Borrib 7227 Mosquito 100 G
2:-	AIRFIX 1/48 Scale		7228 Mosquito prototy
	AIRFIX 1/48 Scale EE Lightning F-2A/F-6 EE Lightning F-1/1A/F-2/F-3	£21.99	7229 Mosquito P.R Ca
	EE Lightning F-1/1A/F-2/F-3	£21.99	(Matchbox)
	A SELECTION EDOM OUD WAST STOOK		7230* Mosquito .303
n n	A SELECTION FROM OUR VAST STOCK CHEMATIC 1/72 Scale		7231 Mosquito Flaps
wn	D.H Sea Vixen	60.00	7232 Mosquito Bulger 7233 Mosquito NF XV
			7234* Sea Mosquito
ral			7235 Mosquito Bulger
-		A REAL PROPERTY AND ADDRESS OF	

PARAGON DESIGNS 1/32 Scale

3211 Mosquito 2 stage Merlin	IS	£16.99
3212 Mosquito Fighter Nose Con	version with full cockpit interior	£24.99
	Conversion with full cockpit interior	
	py Teardrop Sides	
3215 Mosquito Bomber Cano	py Bulged sides	£3.99
3216 Mosquito P.R. Canopy		£3.99
3217 Mosquito Bulged Bomb	Bay	£8.50
3218 Mosquito Bulged Came	ra bay	£8.75
3219 Mosquito Flaps		£11.99
3220 Mosquito Paddle Blade	Props	£5.99
3221 Mosquito 50 Gal drop ta	anks x 2	£6.99
	s tanks x 2	
3223 8 x RAF 60lb Rockets a	and Rails	£12.99
	nge Seeker	
	Wheels	
3230 Spitfire Prototype Conve	ersion (Hasegawa MK.V)	£12.99
	sion (Hasegawa MK.V)	
3232 Typhoon MK.Ib Convers		
8 x underwing rockets		£21.99
	ed bulged wheels	
	ded bulged wheels	
	seagwa MK.V)	
	A CONTRACTOR OF	

AMT 1/48 Scale Douglas P-70 Nightfighter

OCIDENATAL 1/48 Scale ..£13. NA T-6G Teaxan **REVELL 1/72 Scale**

DeHavilland Sea Vixen .£8.

ACCUARTE MINRATURES 1/48 Scale .£24. Ilyushin II-2 Stormivik £4.99 Ilvushin II-2M with Ski's .£24. .£24. intless 48 Scale £29. shark

	4810 Tornado BOZ107 and Skyshadow Pods	£5.50
	4811 Tornado Bulged Wheels	
.99	4812* F-111A/D/E/F/G/EF Flaps and Slats	
.99	4814 B-17F/G Prop Govenors and Wing Intakes	
.99	4815 Ju-88 FuG240 Berlin Nose and Rudder Extension (Dragon)	
.99	4816 Ju-88 Fug350 Covered Morgenstern and Rudder Extension (Dragon)	
.99	4817 Ju-88G-10 Fuselage and Rudder Extension (Dragon)	
99	4818 Ju-88 Mistel S-3C Conversion (Dragon)	
50 75	4819 P-51D/K Flaps (Hasegawa)	
99	4820 Tornado Front Fin Correction (Italeri)	
99	4821 Tornado F3 Wing Pylon, AIM-9 Rails, Chaff Dispensers	
99	4822 6 x 0.50" Brownings (Fixed Type)	
99	4823 6 x 0.50" Brownings (Flexible Type)	
99	4824 F-4-1 Conversion P-38E Airframe (Hasegawa)	
99	4825 F-4A Conversion P-38E/F Airframe (Hasegawa)	
30	4826 F-5A Conversion P-38G/H Airframe (Hasegawa	
99	F-5B Conversion P-38J Airframe (Hasegawa)	
99	4827 F-5C Conversion P-38J Airframe (Hasegawa)	
	F-5E Conversion P-38J/L Airframe (Hasegawa)	
99	4828 F-5G Conversion P-38L Airframe (Hasegawa)	
99	4829 P-38 Droopsnoot Conversion P-38 Airframe(Hasegawa)	
99	4830 P-38 Pathfinder B.T.O Conversion P-38 Airframe (Hasegawa)	£4.75
99	4831 P-38M Nightfighter Conversion P-38L Airframe (Hasegawa)	
	4832 P-38 Flaps	00.00
50	4833 P-38 Open Gun Bay (Hasegawa)	£5.75
00	4834 2 x Jaguar MB MK.9 Seats	
	4835 Jaguar Afterburners, Chaff Dispenser, Cannon Bulges	
95	4836 Jaguar Flaps and Slats	£5.50
00	4837 Jaguar Bulged Wheels	£3.30
	4838 Jaguar Vinten Recce Pod	£4.40
95	4839" Mosquito .303 and 20mm open Gun Bays (Airfix)	£8.99
	4840 Mosquito Flaps (Airfix)	£4.40
	4841 Mosquito Molins Conversion Tse-Tse (Airfix)	£3.30
99	4842" Mosquito Two Stage Merlins (Airfix)	
99	4843 Mosquito ' Universal' Radmoe	£3.99
99	4844 Mosquito 'Thimble' Radome	£2.99
	4845 Bf-110C/G Open Gun Bay	£5.50
-	4846 Fw-190S5/S8 Two Seat Conversion (Dragon)	£6.75
00	4847 Ju 88 Fuhrungsmachine (Dragon)	
	4848 PB-1W Conversion (B-17G)	
00	4849 YB-40 Gunship Conversion (B-17F)	£14.99
95	4850 B-17 BTO 'Mickey' Radome	

£13.99

.£3.50

.£3.30

.£4.75

£4.40

.£4.75

£49.99

£65.99

£17.99

£8.99

£12.99

£13.99

£13.99

£14.99

£3.99

.£6.50

£7.99

£2.20

£3.75

£3.99

£10.99

£2.25

.£2.50

£6.25

.£3.60

.£14.99

.£2.75

£3.30

£5.75

£5.75

£2.99

.£5.25

£22.99

£25.99

..£5.50

.£8.75

£12.25

.£16.99

D105	010.05	4049 1D-40 Gunship Conversion (D-177)
ro RJ-85	£12.95	4850 B-17 BTO 'Mickey' Radome
tic A-300-600ST "Beluga"	£14.95	4851 B-17E Conversion
A DECALE 1/20 8 1/40 Casta		4852 B-17 Crew Access Doors
RA DECALS 1/72 & 1/48 Scale		4853 S-3 Viking Bulged Wheels
aeli Air Force Squadron Badges, 1948-1997. Over 40 Differe	ant	4854 2 x Buccaneer MK.6 Seats
craft including some of the following:- Spitfire,S-199,P-51D,		4855 8 x RAF 60lb Rockets
squito, Meteor, Ouragan, Mystere, Mirage III, Nesher, Kfir, F-16	00.50	4856 2 x 270 Ltr Fw-190 Overwing Tanks
4, Vatour, Magister, AH-1S, AH-64 and MD-500	£0.50	4857 Avro Lincoln Conversion
ADENIX 1/49 Coole		4858 B-50A/D Conversion [Monogram B-29]
ADEMY 1/48 Scale	010.00	4859 SB-29 Conversion [Monogram B-29]
wker Hunter FGA.9		4861 B-29 Hamilton Standard Props
kwer Hunetr F.6	£13.99	4863 Dornier Do-335B2 Zerstorer conversion
Thunderbolt	£13.99	
TOUDOV 100 Casta		4864 Domier Do-335B4 with Heinkel wing tips plus canopy,
F-86A Sabre	00.75	undercarriage etc
mine De 20D Clauser ant	22./5	4865 Dornier Do-335B6 Nightfighter conversion
mier Do-28D Skyservent		4868 Mosquito prototype conversion
uglas A-20 Boston/Havoc	£4.50	4869 Mosquito Narrow Blade Props and Spinners
e Lighning F.MK 2A/6	£4.50	4870 Mosquito Bomber Nose Conversion (Airfix)
TIN Alanth Carla		4871 Mosquito NF XV Conversion (Airfix)
RFIX 1/48th Scale	011 00	4872" Sea Mosquito TR33 Conversion (Airfx)
e Sea Harrier F/A.2	£11.99	4873 Mosquito P.R. Canopy
D CTAD 1/72 Coole		4874 Mosquito Bulged Bornb Bay
D STAR 1/72 Scale kovlev Yak -3	00.05	4875 Mosquito Bulged Camera Bay
Append DC	£2.35	4876 Mosquito 'Twin Highball ' Conversion (Airfix)
atra Anasal DS		4877 Mosquito 50 Gal. Tanks
E MODELS 1/72 Scale		4878 Mosquito 100 Gal. Tanks
tfire T. Mk9 Conversion	C2 05	4879 F-105 Thundercheif Flaps and Slats
ulle 1. Wkg Conversion		4880 F-105 Thundercheif Open Gun Bay
OC MODELS 1/72 Scale (Regard with Decale)		4881 Junkers Ju-88H2 conversion
OG MODELS 1/72 Scale (Bagged with Decals)	C1 50	4882 Buccaneer Flaps
		4883 Buccaneer Bulged Wheels
ROFAX BOOKS		4884 Mikoyan Mig-21 Recce Pod Type "D"
rofigther 2000	68.05	4885 Mikoyan Mig-21 Recce Pod Type "R"
umman F-14 Tomcat	£12.05	4886 F-4 Phantom Flaps
25 Foxbat and Mig-31 Foxhound	£12.05	
polev Tu-95/Tu-142 "Bear"	£14 05	4887 RF-4B/C/E Conversion Early Profile (Hasegawa F-4B/C/E)
nvair B-58 Hustler	£16.05	4888 RF-4B/C/E Conversion Late Profile (Hasegawa F-4B/C/E) £
eing KC-135 Stratotanker	£24 05	4889 Isralei RF-4ES 'Peace Jack' Nose (Hasegawa F-4E)
	LE4.00	4890* OV-10A Bronco Update (Testors)
RAGON DESIGNS 1/72 Scale		4891* OV-10D Bronco Conversion (Tetstors)
dicates Etched Brass Parts are Included		4892* RAF 100 Group Lancaster, Stirling, Halifax (Airfix)
01 A-26A Counter Invader Conversion	£11 00	4893* RAF 100 Group B-17G and B-24M/J Conversion
12 A-26 Invader Flanc	CA 50	4894 A-6 Intruder/EA-6 Prowler Laps, Slats and Wing Tips

.£15.

48-028:-III/JG 27 Messerschmitt BF-109F-4/Trop, Balck 7:- Unkown Staffelfuhrer - 8th Staffel BF-109F-4/Trop - Unkown WNr Summer 1942: Balck 7:- Colour scheme is RLM78/79 with white spinner, nose band, and wingtips.RLM79 overspray on natural metal sand filter screen.Lt.Werner Schroer - 8 Staffelkapitan BF-109F-4/trop Wnr 8567 July/September 1942, Balck 1:-Colour scheme is RLM78/79 (or possibly field appied Itailian colors) with probable white spinner Nose band, and wingtips, Red rudder trim tab. Lt Ernst von Johannodes - 9th Staffel BF-109F-4/Trop - Wnr unkow Summer 1942, Yellow 5:- Colour Scheme is RLM78/79 with white spinner, nose band, Fuselage band and wingtips, RLM79 overspray on natural

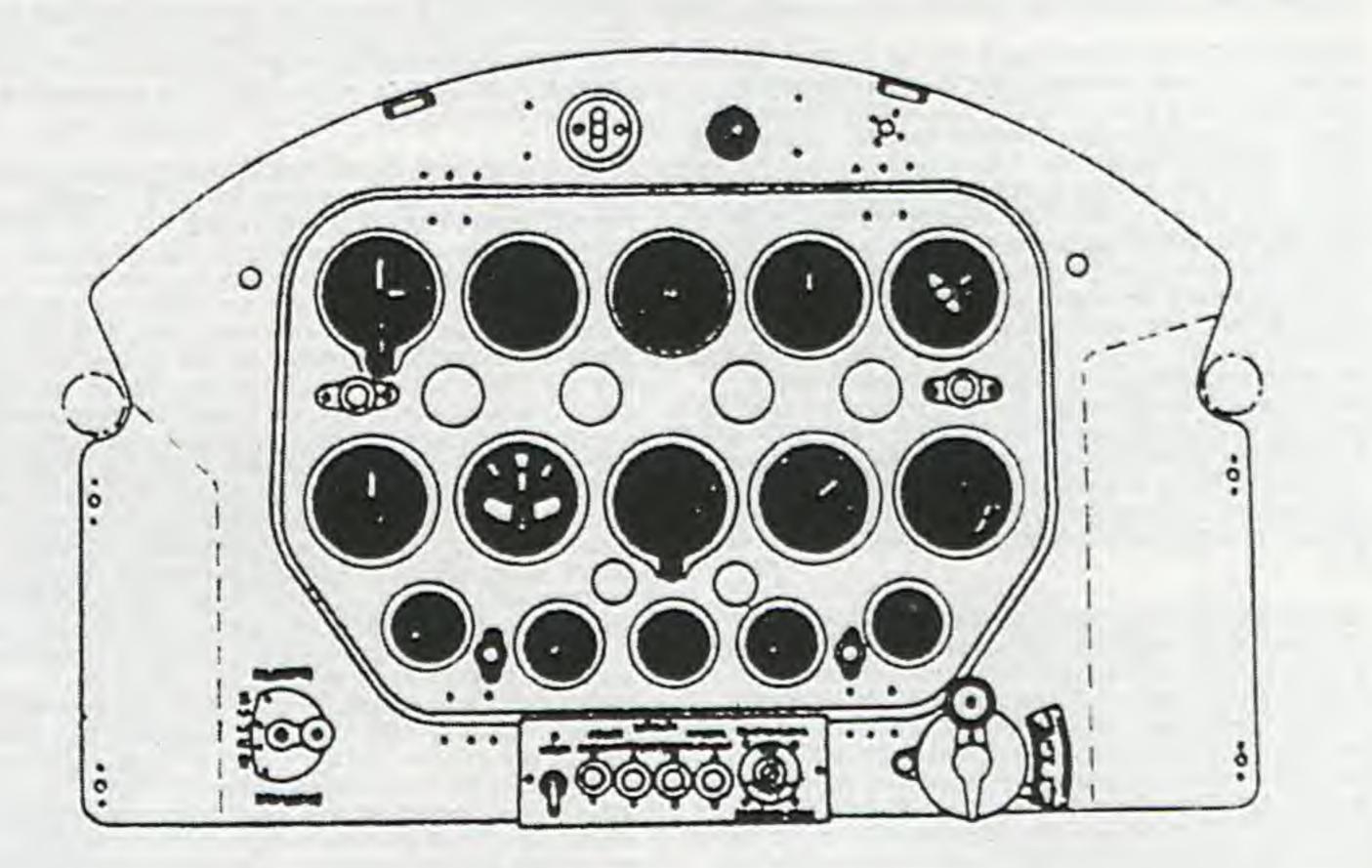
	7202 A-26 Invader Flaps	£4.50	tout in a made inter of tomor caps, black and thing tips	
32.95	7203 A-26 Invader Six Gun Nose	£3.30	Air-Brakes (Monogram/Revell)	£14.3
	7204 PB-1W Conversion (B-17G)	£7.99	4895* RAF Jaguar T.2 Conversion (Airfix)	£18.9
	7205 YB-40 Gunship Conversion (Minicraft B-17F Kit)	£5.99	4896 A-26 Invader Six Gun Nose	
£6.99	7206 B-17 BTO 'Mickey' Radome	£2.50	4897 A-26 Invader Eight Gun Nose	£4.7
12.99	7208 B-29 Flaps	TBA	4898 A-26 Invader Open Gun Bay (Eight Gun Nose)	£7.7
12.99	7209 Lancaster Tallboy conversion	£12.99	4899 A-26 Invader 'Pathfinder' Nose	
10.95	7210 Lancaster Grand Slam conversion	£12.99	48100 A-26 Invader Flaps	
	7211 Lancaster bulged bornb bay doors & ventral turret		48101* A-26A Counter Invader Conversion	
	7212 Lancaster Paddle Blade Propellers	£3.50	48102 A-26 Invader Lower Turret	
10.95	7213 Six stub unshrouded Merlin exhauts x 8	£2.50	48103 B-17 Flaps	
	7215 Mercedes 160HP Inline	£1.99	48104 B-17 Open Bomb Bay	
	7216 Mercedes 180HP Inline		48105 B-17G Cheyenne Tail Turret (Monogram)	
11.50	7217 4 x Differmt WWI German Exhasut	£1.99	48106 B-17H/SB-17G Conversion (Monogram)	
on the s	7218 4 x 9.5mm WWI Wheels	£1.99	48107 S-3 Viking Falps and Slats	
	7219 4 x 11.5mm WWI Wheels		48108 Lancaster Merlin 85's and nacelles	
24.95	7220 8 x Spandau Machine Guns	£1.99	48109 P-47 Thunderbolt Open Gun Bays (Haseagawa)	
	7221 3 x 10'6" WWI Props without Spinners	£1.99	48110 P-51B/C Mustang III Conversion (Acc Miniatures)	
	7222 3 x Different WWI German Props with Spinners	£1.99	48111 Domier Do-335A series bulged wheels	
	7223 2 x Differrent WWI Radiator	£1.20	48112 Mosquito early style bulged 5 spoke wheels with tread	
16.95	7225 Mosquito early style bulged spoke wheels with tread	£2.75		
16.95	7226 Mosquito Bomber nose conversion	£4.25	48113 Mosquito plain hub bulged wheels	
	7227 Mosquito 100 Gallons tanks x 2	£2.25	48114 Spitfire Prototype conversion	
	7228 Mosquito prototype conversion	£7.99	48118 R.A.A.F. Lincoln MK.31 nose extension	
21.99	7229 Mosquito P.R Canopy and 2 Differrent Bomber Canopies		48119 Lincoln Saddle Type radome with scanner	
21.99	(Matchbox) 7230* Mosquito .303 and 20mm open Gun Bays (Airfix)	£1.90	48120 Lancaster Hercules Radial Engines and Navelles	
	7230* Mosquito .303 and 20mm open Gun Bays (Airfix)	£5.50	48121 Lancaster Narrow Blade props x 4	£6.9
	7231 Wosquito Flaps		48122 Lancaster Unshroouded Exhaust x 8	£4.9
	7232 Mosquito Bulged Wheels		48123 Lancaster Tallboy Conversion	£21.9
29.99	7233 Mosquito NF XV Conversion (Matchbox)		48125 Lancaster Bulged Bomb door with Ventral Turret	
	7234* Sea Mosquito TR33 Conversion (Airfx)	£5.99	48126 Lancaster Bulged Bornb doors (for 8,000lb bornb)	
	7235 Mosquito Bulged Bomb Bay	£2.50	48128 FA/18 Bulged Wheels	£3.3

BUSES 222, U3, 727 pass the top of Horton Road. Only 2 minutes walk from West Drayton (BR) Station. Ten minutes drive from Heathrow Airport.

Aeroplanatony $\phi \circ \phi \circ \circ$ \frown ----



MiG-3s of the 7th IAP (7th Fighter Aviation Regiment) of the VVS-ChF (Black Sea Fleet) photographed in 1944



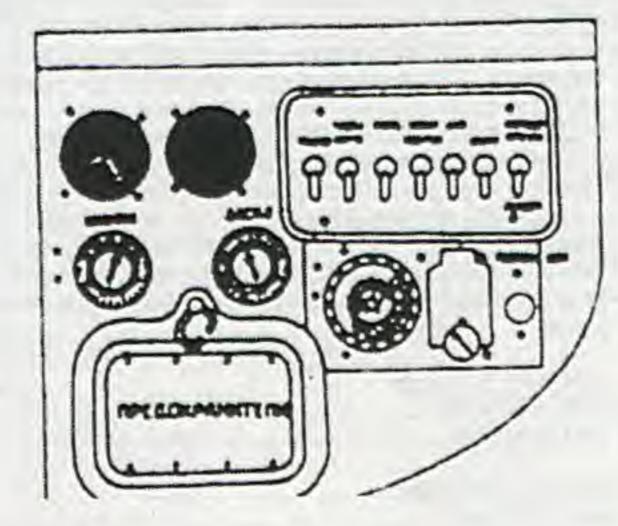
6

by Harry Woodman


....

To tie-in with Richard J. Caruana's feature on the MiG-3 in this issue, Harry Woodman brings you some details and period photographs on the type to help those of you modelling this aircraft.





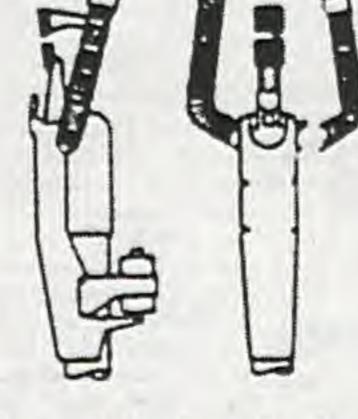
The main instrument panel (above) and the electrical distribution panel (left) from the late production examples



Taken by the German propaganda section, this shot shows a captured MiG-3 being inspected by German troops. Points of interest are the instrument panel, which is painted aluminium and the overall airframe colour. This appears to be what was known as 'smoke grey' and as you can see this machine has the Russian stars outlined in black, which is quite unusual.

An unknown pilot who is thought to be a member of a Black Sea Aviation unit. Note the summer flying kit of black leather coat and boots and the parachute harness and pistol holster. Date probably 1943. (N.B. This aircraft has no wireless mast)

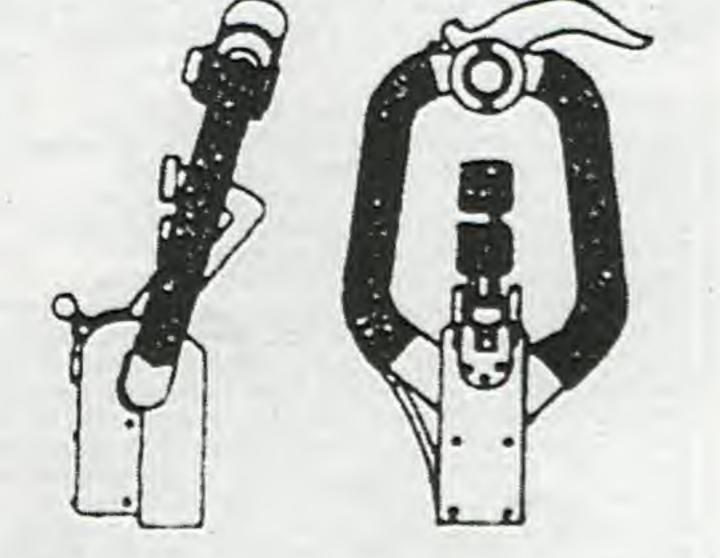
(All photos Woodman/Petrov)



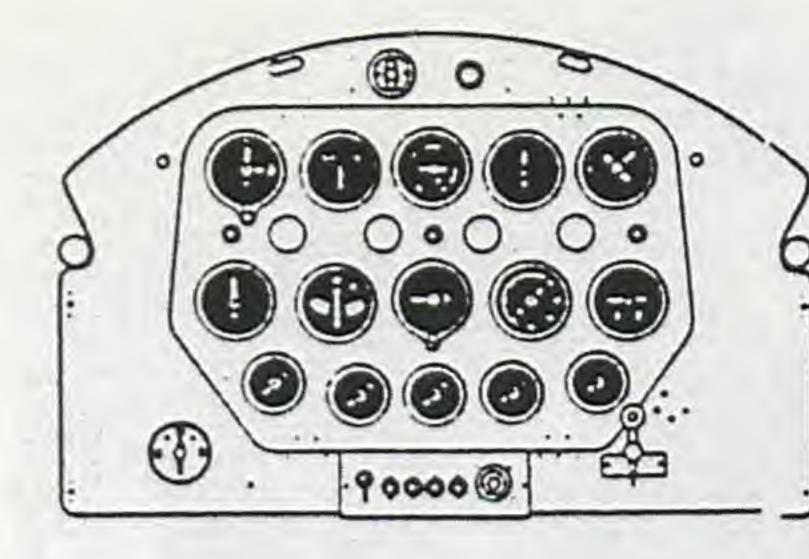
The control column top from the early production MiG-3

Thanks

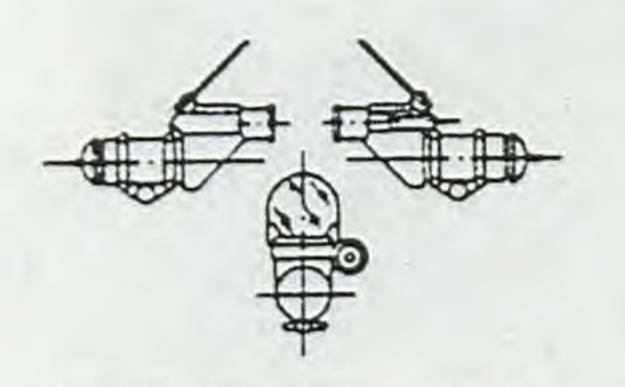
Additional details were supplied by the Russian Aviation Group of Air Britain.



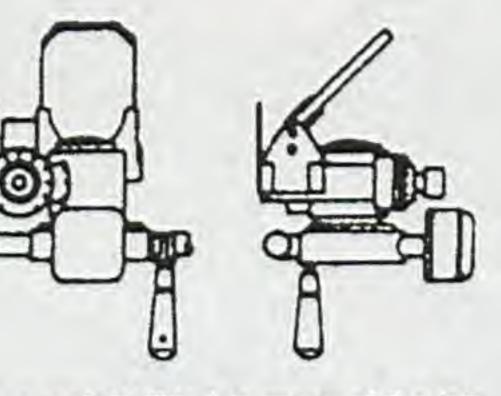
The control column top from the later production MiG-3



The main instrument panel (early production)

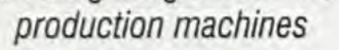


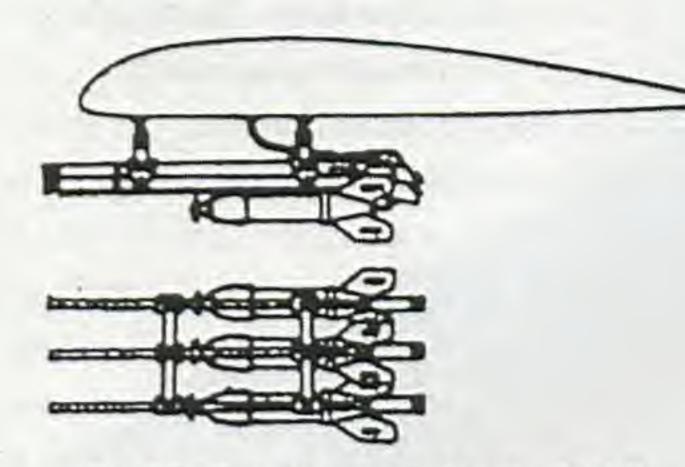
The NAH-23 gunsight from the early



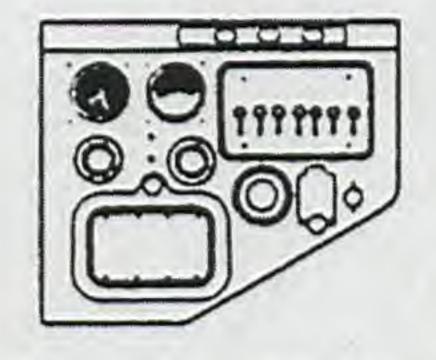
The gunsight fitted to many of the late series machines





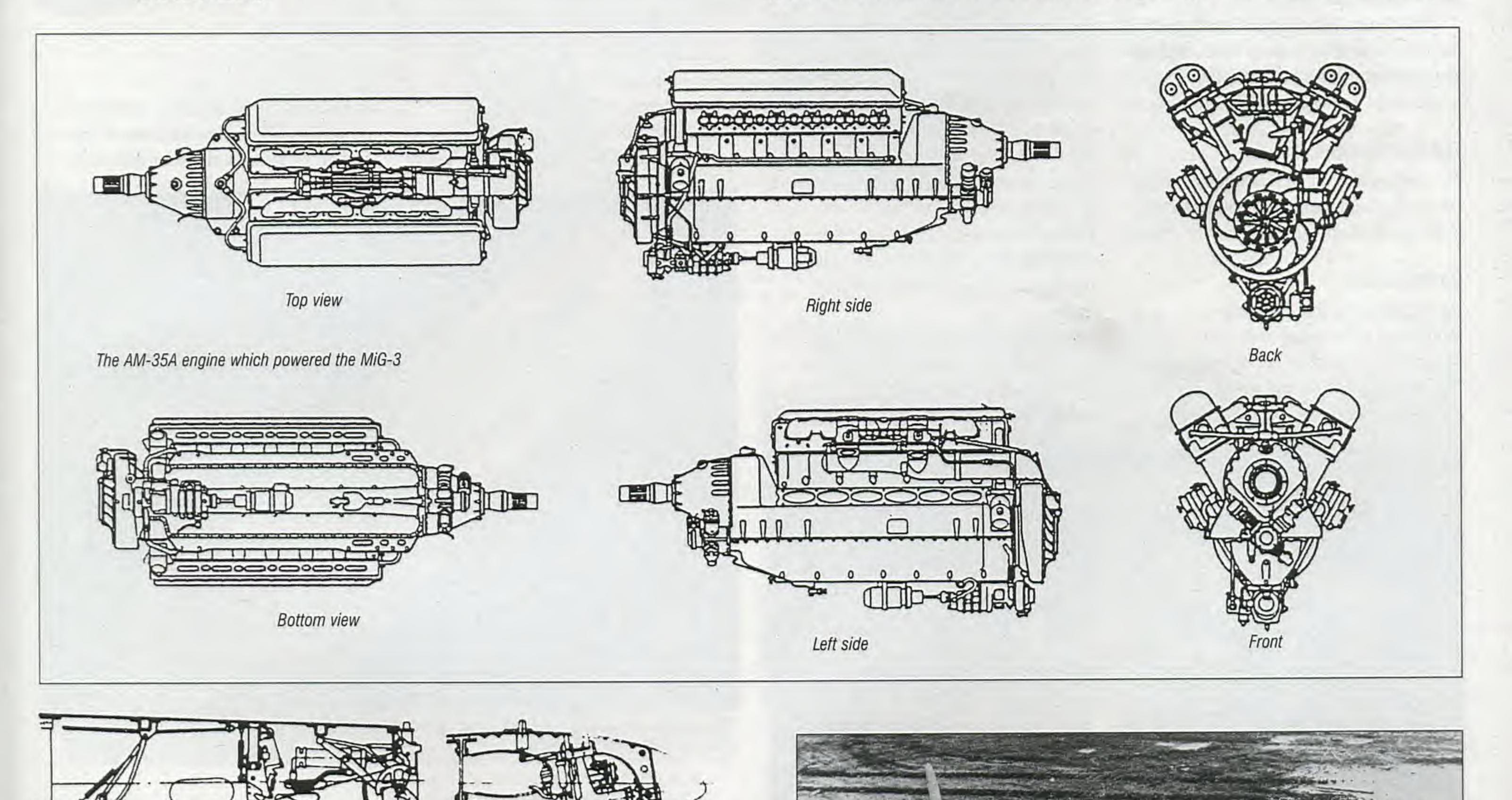


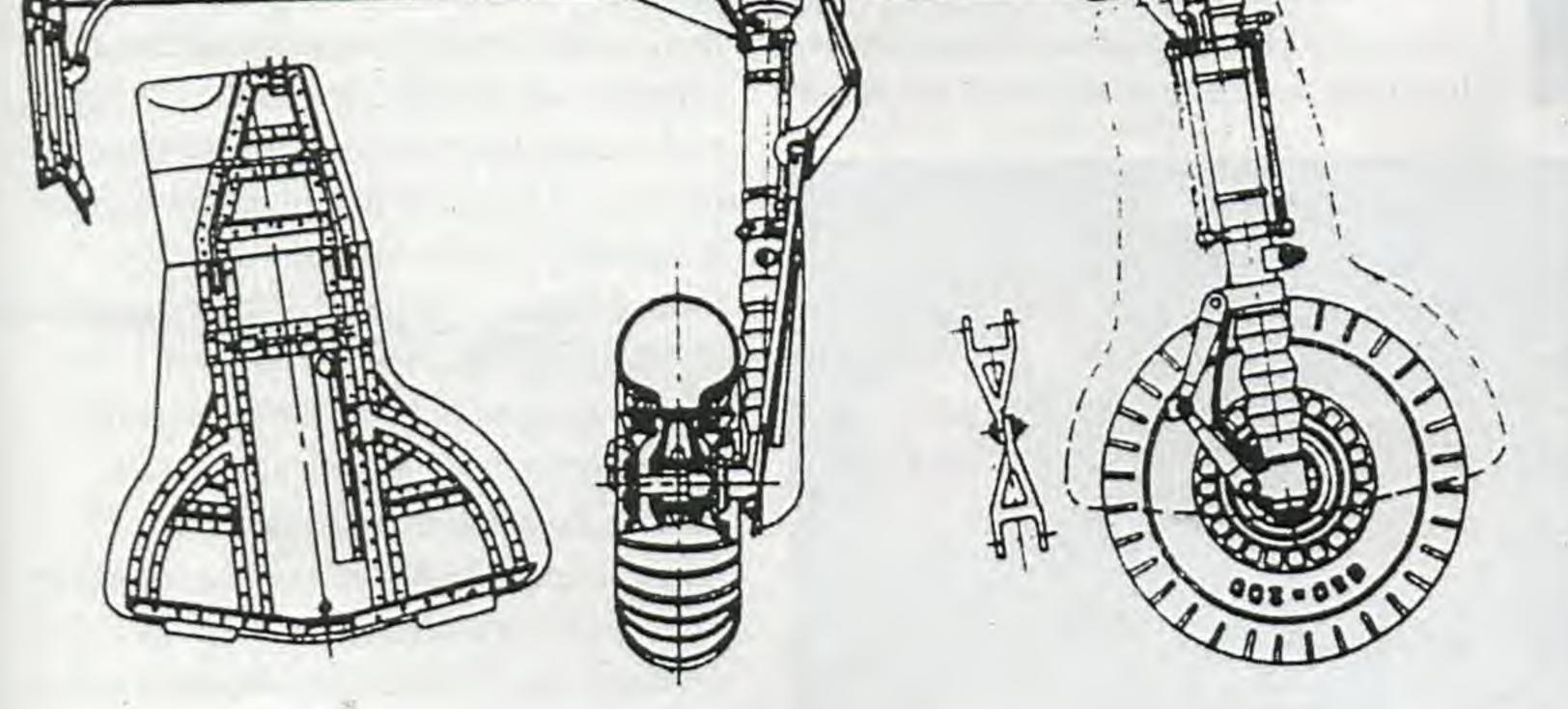
The RS-82 rockets carried by the MiG-3 (6 could be carried)



The electrical distribution panel on the starboard sidewall, alongside the instrument panel

Here we see a pilot of what must be the Baltic Fleet in full winter gear. The MiG-3 in the background appears to have the whitewash scheme over a basic dark green upper surface, and has no wireless mast)





The main undercarriage units



An unusual view of a MiG-3 thought to be of the Baltic Fleet circa 1943. Note the three gun troughs for the single 12.7mm UBS gun and the two 7.62mm ShKas machine guns. The basket on the reindeer-powered sledge contains a bomb

Quick Build Arba's Gekko



Technical Data

Kit: Nakajima J1N1 'Gekko' Manufacturer: Arba Productions Scale: 1/48th Price: £42.50 Type: Resin, White Metal & Vac-Formed Clear Parts: Resin 26, Metal 10, Clear 8

by Richard A. Franks

was only a problem at the rear of this part, where a step resulted. I overcame this by filling and sanding the area and then covering the step on the port side of the decking with a new access panel made of thin plastic card.

> them in with epoxy and left them to set for a few days. The weight of the subject in resin does mean that the undercarriage is

Decal Options: N/A Manufacturer: Arba Productions (See Advertisers Index)

The Kit

When Arba announced this kit I for one was very pleased to at last be able to make the stunning Gekko in my preferred scale. The example we obtained was an early production version and Arba did advise me that there were some imperfections with some of the casting.

The kit comes in the stout cardboard box that is common to most Arba products and inside you get a number of high quality resin and white metal parts.

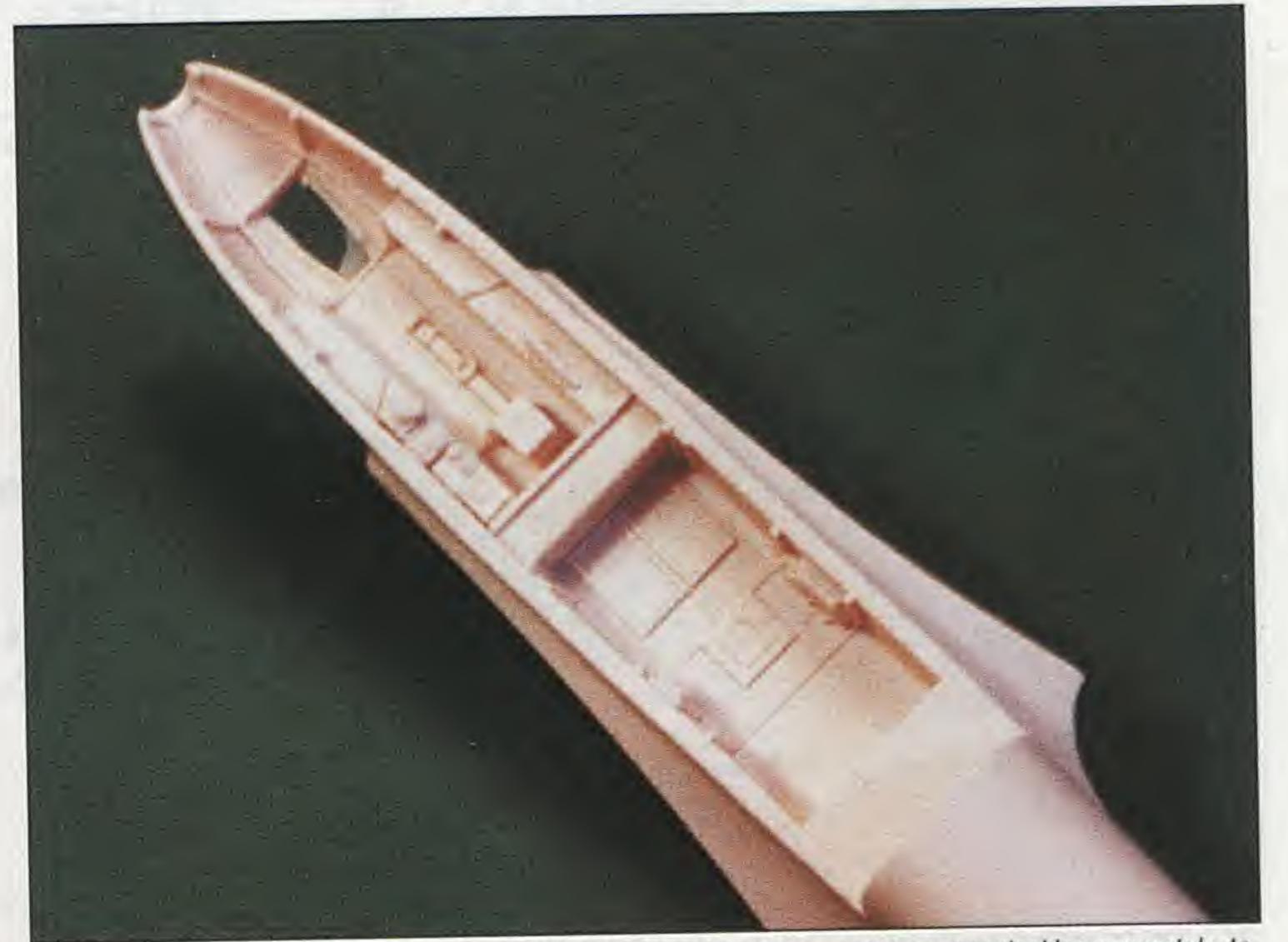
The Instructions

The instructions are in the form of two A4 sheets and these include narrative text to guide you through assembly.

details within this area are excellent and there are a number of detail parts to be fitted within the cockpit as well. Details for this area include an instrument panel, pilot and observer's seats, radio equipment and shelf and the oxygen bottles inside the nose. The seats include moulded-on seat belts and the interior is completed with a metal control column. I decided to add a bit more detail within the interior and as I had the excellent NASM title on the Gekko, I used this as a source to add the details to the side consoles and the rear compartment. Really there is little you can

The main metal components include the undercarriage, tailwheel, propellers, cannon barrels, control column and radio antennas. All of these were of high quality


in for a pounding, so be sure that you secure the oleos very well indeed! The rest of the kit went together with little



Construction

Having been told that this earlyproduction version may have some imperfections I inspected the resin parts. The only problem I found was the main horizontal mould line of the fuselage, add to the interior of the kit, but careful painting and colour washes will give results.

The main components fit together well and the only areas I needed to work on were the vertical fin and the upper decking. The joint of the upper decking



The excellent cockpit interior offered in the kit. Note how Arba have cast the upper decking separately, to allow for a better cockpit interior

and I found that little cleaning was necessary. The main undercarriage units fuss and because of the large size of the main components I was soon holding a

The components of the kit

which was slightly stepped. This proved to be of little concern, as I was able to sand it smooth and then rescribe any of the engraved panel lines etc.

The first thing that struck me about the kit's resin parts was the quality. Arba have made a real quantum leap with this kit as the interior and surface finish is excellent. The problems with moulding details within a fuselage in a resin kit have been overcome by Arba by casting the upper decking around the cockpit area. The



Some of the detail parts. Here you can see the crew seats, instrument panel, oxygen bottles and radio equipment rack

had to be secured strongly, so I cemented

complete Gekko. I did not fix the canopy at this early stage, as I wanted to prime the kit and then add it. Adding the canopy is simplified by the fact that two vacformed ones are included. If I got it wrong I had a spare to fall back on. I had already decided to build the kit with the canopy open, having spent some extra time on the interior, and I therefore referred to the NASM title on the type to discover the portions of the glazings which opened. These were identified and then cut out. Once this was done the rest of the unit was test fitted, trimmed as necessary and then secured to the model.





lacquer and a greeny/brown colour called 'bamboo'. For these colours I used Xtracolor X355 for the metallic blue and Revell 86 for the green/brown. The engine nacelles on the Gekko were a strange blueblack colour, so I mixed one part dark blue with matt black and applied this to the nacelles. The engines themselves are painted aluminium overall, with a light grey reduction casing and chrome pushrod tubes. The entire unit was then given a wash of black to highlight the excellent cylinder cooling fins.



The engine nacelles include excellent renditions of the powerplants and you will have to drill the

Once assembled careful painting will pay dividends with the cockpit interior

I again fitted a metal wire bead around the lip of the canopy to act as a lip onto which the vac-formed canopy could join and this resulted in a far stronger joint than just simply butting the pieces together. Once dry the gaps around the canopy were filled with putty and sanded smooth (the glazed areas being protected with masking tape during this operation).

Accuracy

The Gekko had a span of 16.98m (55' 85/8") and a length of 12.177m (39' 111/2"). In 1/48th scale this would give a span of 356mm and a length of 255mm. The model, even taking into account the fact that I may have oversanded the major joint, was literally a few mm short of each dimension and is therefore very accurate. Once completed the model certainly looks

Acrylic Metallic Silver and, once everything was finished, areas of this upper paint were scraped off to expose the undersurface silver paint. The interior of many Japanese types was a combination of a metallic blue

Decals

The machine I chose to make was a J1N1 of 332nd Kokutai based at Itami Army Air Field in Central Japan from late December 1944. This machine was in the overall


centres to accept the shafts of the metal propellers. Because the engine nacelles are separate parts, do not try the usual method of handling models during painting, namely by placing a loop of wire into each nacelle. This will result in the engine snapping off just at the wrong time!


green scheme mentioned above. Obtaining decals for this seemed a problem and did delay my completion of the kit. In the end AeroMaster came to my aid with the release of the Hinomaru Collection Part 1 (48-353). Obtaining the white tail codes in the correct style and size was also a problem until I came across AeroMaster sheet 48-287. This sheet is for the Mitsubishi Raiden, but it did have the correct style, colour and size of tail codes, as well as being of the correct numbers, e.g. 32-218. This sheet also allowed me to use the data placard for the aft fuselage and a number of the stencils from the Raiden on the Gekko.

Decal Rating = N/A

like a Gekko!

The pilot and navigator's seats have moulded-on seat belts and are best highlighted with a black colour wash. The other item shown here is the radio rack which mounts between the pilot and rear compartment. This area had a few more boxes added, as per the photographs in the excellent NASM title





The cockpit canopy was cut to allow the hinged sections to be posed open. Here you can see the canopy installed. The mid section between the two opening sections is a real trouble spot, as it can easily break during filling and sanding, so be warned!

Conclusion and Recommendation Well Arba, you have certainly made a stunning model and I for one am very

Colour Options

Fitting of the metal undercarriage to this kit is an important task. I secured the legs with epoxy cement and left the units to dry for two

There are no options offered in this kit, although I used the excellent information in the NASM title to identify a scheme which I wanted.

days before even considering standing the model on them! Note the metallic blue colour of the wheel wells

pleased with the end result. Their recent generation of kits are all to the standard of the Gekko and that certainly bodes well for their Bv 155 and Bristol Blenheim

kits in this scale. If you like 1/48th scale, can deal with resin and metal, and like Japanese subjects, then I can recommend this kit from Arba My thanks to Arba Productions for the review sample.


Scale Aviation Modeller International

455

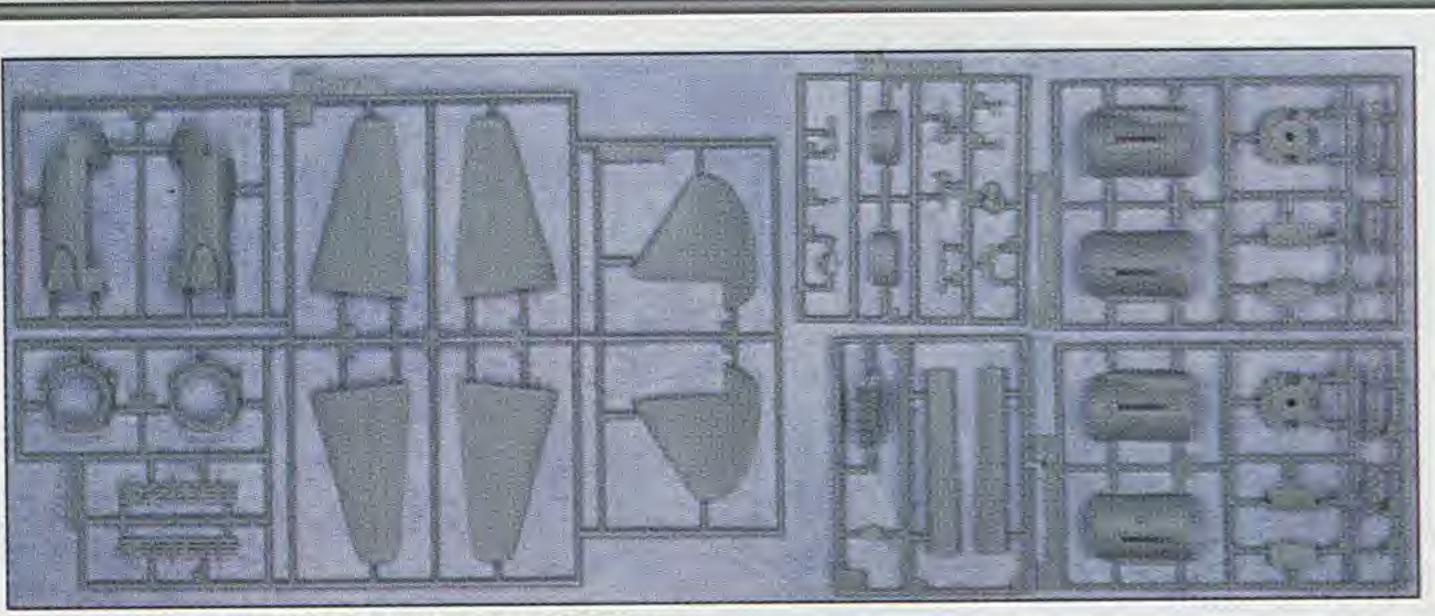
The Gekko was a Japanese Naval machine and therefore was painted Nakajima IJN Green overall. I opted to utilise Xtracolor paints to achieve this and used X353 overall. Because of the wear involved with all Japanese types I had preprimed the entire model with Halfords

Advance Preview










The new components for the A series airframe




Colour Options



The Kit


As many of you may already be aware, this kit is based on the G series Ju 88 from Dragon. For many years that source listed an A and C series Ju 88 within their catalogue, although nothing came of it. What appears to have happened is that Revell® have taken over the marketing of the A-4 version, whilst Dragon modified their plans and changed their version into an A-14. The




These pieces have been retooled and produced in plastic for this kit. Originally they were etched stainless steel

C version listed by Dragon is still 'due'

separate nose section can be a real problem area with the kit and until we construct this one we cannot comment on whether this has been overcome. The cockpit interior now includes the correct style of seat for the early series Ju 88,



The kit still includes the original G series clear parts, most of which are not used

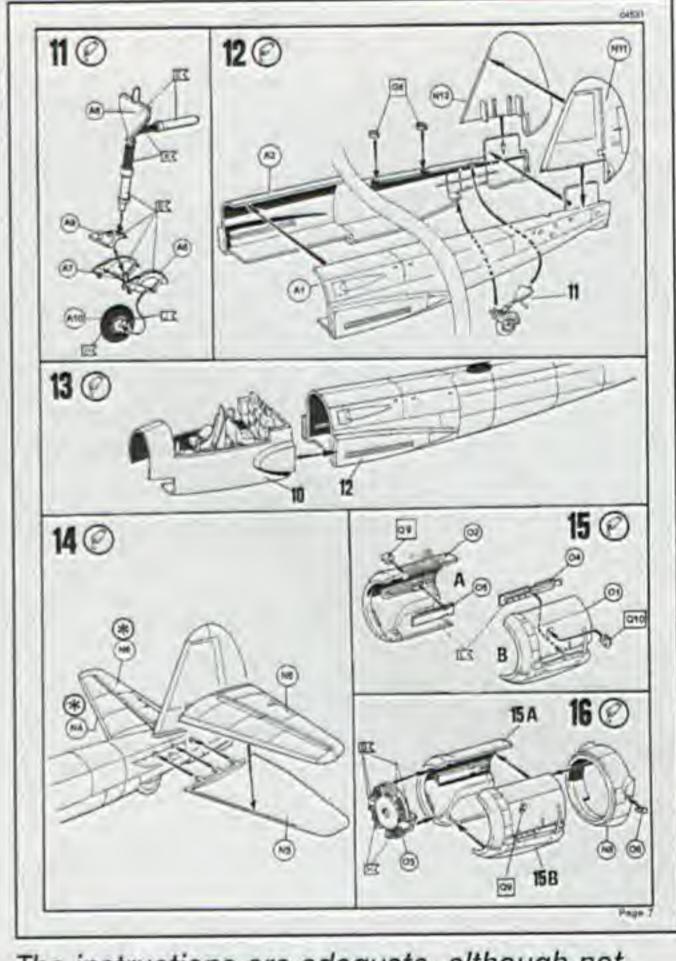


There are two options offered in this kit. The first is 3Z+DH of 1./KG 7 in 1942/43, the other is 5K+RT of 7./KG 3 in 1942. Each machine is in a splinter pattern of RLM 70/71 over 65 and it is interesting to note that each machine has mottles of RLM 71 on the lower engine cowls. Decals

These are Revell's own product, being printed in Germany. The sheet is big, being 225mm x

from that source.

This kit from Revell® has been modified with the addition of new parts



The instructions are adequate, although not

This is the new clear sprue with the A series canopy and gondola

although on inspection it is obvious that the Lofte bombsight, which is prominent in the glazed nose, is missing. All of the other areas of the kit look good and it will not be until we assemble the kit that any problems will become apparent. The only obvious errors I can see are the propeller blades, which are still those from the G-6 series kit and are therefore not applicable to this A series example. However because they are too wide it should not be too difficult to reprofile them.

160mm, and it offers

all the markings for each option, plus a complete set of stencils. Each image is well printed, but the carrier film is matt and does extend outside of each image quite a lot. Settling these onto the model may prove a problem, as may silvering, but only actual application will clarify this.

Conclusion

Well, all Luftwaffe modellers have waited a long time for a 1/48th scale Ju 88A and I am sure this kit will be a



The original Dragon Ju 88G-6 components

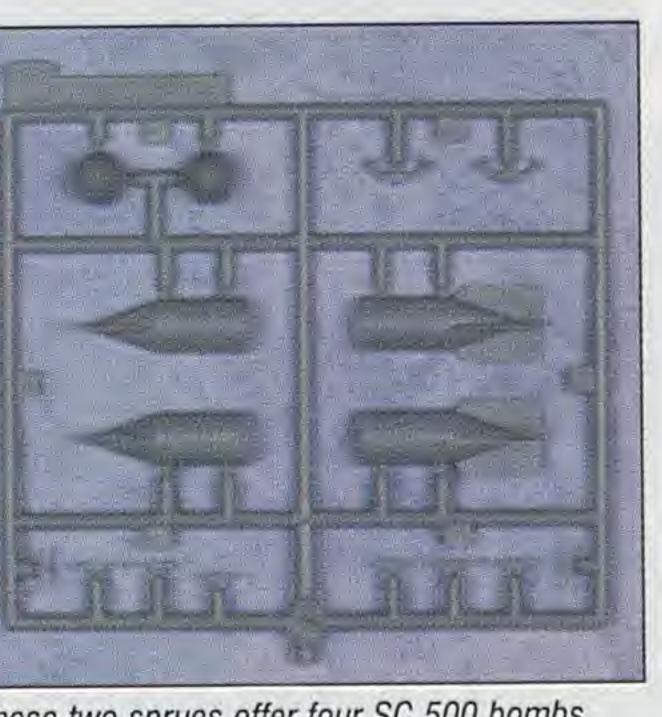
Our thanks to Revell® for the review sample.

Richard A. Franks

N.B. We will bring a full feature on the construction of this kit, with a mass of detail photographs and colour artwork in

among the best drawn!

and it has been produced in China, where Dragon is now basing its production. Revell, or Dragon, have also taken the opportunity to tool all the parts which were originally produced as etched stainless steel, in plastic, which is a good point. The other new parts included in this kit are the engine nacelles, SC500 bombs, tailplanes and vertical fin, air brakes, ailerons and the entire cockpit/forward fuselage section. As anyone who has built the Dragon Ju 88 or Ju 188 series will know, the



These two sprues offer four SC 500 bombs

The large decal sheet offers two options, plus a complete set of stencilling

good seller. Many may be a little perturbed by the fact that it is based on the Dragon kit, as that could be a little difficult to make. However on initial inspection I found this kit to be of good quality and the new pieces look equally as good, so I am very hopeful. If you want the subject in this scale, then I do not think you will go wrong with this one.

a future edition.

Technical Data Manufacturer: Revell Scale: 1/48th Price: £22.95 Origin: Dragon (See Text) Type: Injection Moulded Plastic Parts: Plastic 157, Clear 21 Decal Options: 2 Distributor: Revell®, Binney & Smith (Europe) Ltd, Ampthill Road, Bedford. Mk402 9RS Fax: 01234 342110 Tel: 01234 360201



a 30-gallon fuel tank. The finish was most probably 'Camotint Pink', an elusive tone, slightly mauve, but effective for concealment at most altitudes. Note the deep forward 'chin' where there was an enlarged oil tank, the clear, rounded windscreen and the blisters on the hood for added pilot visibility.

Photo 2

Photos 2, 3 and 4 were taken at the HMS Heron Air Day (Yeovilton) in 1959. Douglas Skyraider AEW.I was one of fifty of the type from the USA provided to serve until the

Gannet was available. WT950/417 flew with No 849 Sqn, a unit whose flights were continuously detached to fly from the carriers and return ashore between deployments. Some aircraft had Flight letters

Seafire F Mk XVII SX 137 is now in the Museum. When I last saw it, it was displayed with one wing folded. Painted in the post-war scheme of Dark Sea Grey over Sky, this one had a red spinner with white back-plate. Although Griffon powered the Mark 17 used a 4-bladed propeller, standard fin and wide chord rudder embodying a 'sting' type arrestor hook. Note the deflector bar for the retractable tailwheel. Some Mk 17s had upper roundels at the extreme wing tips. Others had Type A markings instead of Type D. Many of this mark (with Mk 15s) served with RNVR Squadrons during the 1950s with side numbers and the airfield letters on their fins. The array of dots on cowling panels are the Dzus fasteners which held the panels in place.



Photo 4

Hiding behind a helicopter rotor blade was Sea Fury FB.II WE728/027, again in standard Dark Sea Grey and Sky with black lettering etc. The spinner was grey and the roundels normal Type D. Side panels aft of exhaust stubs were always dull, steel grey with scorch discolouration. Note the two styles of numeral'2'.

Small (12 inch) fin flashes were a feature of PR machines which, at this time (1940-41) carried very pale grey code letters LY, usually without individual letters. Serials (4 inch) when carried, were the same colour and undersurfaces were devoid of markings. Some of these early pale coloured Spitfires carried upper surface roundels, Type A, inboard of the half span point, presenting a most unusual appearance. The Hudson (background) has a Type A fuselage roundel and was in 'Camotint Blue' later termed PR Blue. It probably lacked a turret. Sidney Cotton, the pioneer PR expert used Lockheed 14 G-AGAR for his clandestine aerial survey work in 1940. The photo on page 146 of Mike Bowyer's 'Aircraft for the Few' (1991) suggests that it was the same 'Camotint Pink' with pale grey registrations, over which Type A roundels had been added. (Wojtek Matusiak)



Bookshelf

Walk Around Hurricane

Hawker Hurricane Walk Around by Don MacKay Price: £12.99 ISBN: 0-89747-388-4 Publisher: Squadron/Signal Publications Inc. 1115 Crowley Drive, Carrollton, Texas 75011-5010, USA.

UK Importer: Pocketbond Ltd (See Advertisers Index) This is the latest in the popular 'Walk Around' series and it is in the usual A4 landscape format with 80 pages and a laminated card cover. The title's contents are all pictorial and it is split 50/50 to colour and black and white.

As with all the other books in the series, this latest edition takes a step-by-step look around the type and utilises preserved







The Huericane canopy trame consists of two angled metal strips, four inverted U-shaped trames, and two interim supports acting as additional stiffaners. The canopy slides to the rear on U-shaped tracks and can be jettisored in flight. The interiors of the windscreen and canopy frames were usually painted meta black.



The pilot's feed is prefected by error plate secured to the top of the cockpit buildhead. The pilot's shoulder targets step bracket is fixed in its slot. The red fire extregulation is modesn equipment required for flying under Civil Axiation Authority (CAA) regulations. Land-based rivericanes sere not usually littled with a beadvest as provided on this Sea Hurricane.

CORSAIR

squadron/signal put

examples as well as period photographs. The preserved examples covered include the fabric-winged Mk I in the Science Museum, the Shuttleworth's Sea Hurricane and the Fighter Collection's Mk XIIB. Photographic coverage of these types is very good, although the Science Museum example is hung from the ceiling and therefore no interior pictures are available of that one. There are also a number of colour diagrams showing the differences in camouflage patterns applied to the type and the different kinds of wings and propellers fitted. Towards the back you get four pages of colour side views for twelve machines. Overall this is another good title in the Walk Around series and I am sure the subject matter will make it very appealing to a number of modellers. Our thanks to Squadron/Signal

Publications for the review sample

F4U Corsair - in detail & scale

F4U Corsair- Part 1 (XF4U through F2G)

Colours of the German Luftwaffe


Colours of the German Luftwaffe

Colours of the German Luftwaffe

by Bert Kinzey Price: £10.95

ISBN: 1-888974-08-7 Publisher: Squadron/Signal Publications Inc UK Importer: Pocketbond Ltd (See Advertisers Index)

This is the latest Detail and Scale title and it is in the usual format of 80 pages in an A4 format with a laminated card cover. The content is all in black and white bar a sixteen page colour section in the middle. The narrative section deals with each version from the XF4U through to the F2G and each section is well illustrated with period photographs. There are also a number of scale plans included, among them the XF4U-1, F4U-1, F4U-1A, F4U-1C, F4U-1D, F4U-2 and F2G-1. A mass of period photographs of all areas of the type are included in each R-2800 ENGINE DETAILS & COLORS section and these are



There are also a number of exterior colour pictures of preserved examples and these include the wing fold etc and a couple of nice shots of an R-2800 engine. by Michael Ullman

Price: AUD\$55

ISBN: N/A

Publisher: Precision Replicas, 60 Deviation Road, Penguin TAS, Australia 7316. Tel/Fax: +(61)+(03) 6437 1697

This is a new title which has recently been translated from the original German by Precision Replicas.

This title is produced as a case-bound A4 format with 72 pages. The narrative text deals with all elements of this complex subject matter and it is illustrated with colour photographs and period painting diagrams etc. The subjects covered include desert operations, naval aircraft, winter camouflage, night camouflage, night fighters and national markings. This is followed with a detailed look at the colours themselves and this is created in accordance with L.Dv 521/1 of 1938. The next section deals with the application of these colours, again in accordance with L.Dv 521/1 and this is followed with a discussion about the late war series of colours (RLM 81, 82 and 83), which is always a contentious area! Throughout this title you get detailed coverage of the types and use of colours by the Luftwaffe. The depth of the information in each chapter has to be seen to be fully appreciated and I am sure that this title, used with the other titles on the

1935 - 1945

By Michael Ullman

metion on the polours of the former Lofswalls and they availability for the modellar



 A reserved the 111 is so ereast talkands of the second family a colorer #2107%%, (Downer Coldel inching)
 G Author Michael Ullman, Friedsrchehalten, Germany
 English Tast/Translation by Knote Clayton-Greene form the Author's original
 Translation
 Translation
 Translation
 Ander A substantial part of this book a directly translated from original
 German documents dating from the 1930s and 1940s. Wherever possible the borns
 and language used have been retained or order to convery the context and lealing of
 such documents. The result is that some terminology and English may applier stitled
 undov obsolets. Words or explanations used in translating are in talks.

Advigns reserved. No part of this some may be elemented to be served at the ony factors to be and means, and much in methods and along photocopying, resulting at by any bit mathematical manage and values and as and as from the public to only an article of the served in orders.

subject, will give a very detailed understanding of this complex subject. To back up all of this information this title also includes a mass of colour chips. There are no fewer than forty-three chips included at the back of the title and that alone makes this title a real must for all Luftwaffe fans. The final section offers a crossreference chart for all RLM colours by FS reference and Humbrol, Tamiya, AeroMaster, Xtracolor and JPS paint ranges. Overall, as I have already said, this is a real 'must' for all Luftwaffe fans. The title is not cheap, but the colour chips, and the sheer volume of information contained within it, will make it an invaluable reference source to you. Our thanks to Precision Replicas for the review sample.

of great interest to the modeller. Most of these detail pictures are by the factory and therefore they are very clear.

The colour section in the title offers some colour artwork of the prototypė, F4U-1, F4U-1D and a Royal Navy Corsair II. These are followed by a collection of war time colour pictures of the type and a good selection of colour interior photographs of preserved examples.



The final section of the title, as with all others in the series, offers a detailed look at all kits of the Corsair and it is nice to see SAMI Review Team member Paul Gold helping out with the 1/144th scale offerings. Overall this is another excellent title from Squadron and I am sure that no US Navy fans will want to be without it.

Bert Kinzey


Our thanks to Squadron/Signal Publications Inc. for the review sample.



Dewoitine D.520

Dewoitine D.520 by W. Baczkowski Price: £8.99 ISBN: 83-906942-3-9 Publisher: Books International, ul. Lubelska 30/32, 03-802 Warszawa, Poland. Tel: (0-22) 6196057 UK Source: Books International. (See Advertisers Index)

This new title from Books International is in an A4 format with 64 pages and a laminated card cover.



Macchi MC 205 'Veltro'

Macchi MC 205 'Veltro' by Maurizio Di Terlizzi Price: £7.00 ISBN: 88-86815-55-7 Publisher: Istituto Bibliografico Napoleone, via Mingazzini 7, 00161 Roma, Italy. Tel: 06/44 69 828 Worldwide Distributor: Mister Kit (See Advertisers Index)


This is a brand new series from Italian source IBN. The first title is in an A5 format with 64 pages and a laminated colour card cover.



The main text is in Polish but the entire title is well illustrated with period photographs and diagrams, as well as a good selection of colour artwork. The first sections of the title look at the development and production of the D.520 and include the float equipped HD 780. Operational use by the French Air Force, as well as Vichy use of the type are all covered in the next couple of chapters. All of these early chapters are well illustrated with period black and white photographs.

The next section of the title looks at the technical side of the design and here you have photos of the

Hispano-Suize HS 12Y-45 powered example (an interesting conversion project?). It is at this stage that you come across a number of scale plans of the D.513, D,514, D.520.01, D.513, D.520.02, D.520.03, D.521, D.550, D.551, D.520Z, D.790 and D.520DC. These are all 1/72nd scale side views of the type and are followed by a three view 1/72nd scale set of plans for the float-plane HD 780 version and a sixview set for the production D.520. Sketches of the tail skid, motor cannon, wing machine-guns, flap movement and engine bearers are also included along with details of the pilot's seat frame, undercarriage, fuselage frames, engine cowlings and the



instrument panel of the production D.520. The next section covers the colour and markings applied to the D.520 and in this section you get details of the size and locations of French national insignia etc. There is also a chart listing the colours applied by their proper name and cross reference to the Federal

Standard code. The final six pages and back cover are in colour and these offer five side views per page. The forty side views include French Air Force machines, as well as Vichy machines, Free French, Italian, Luftwaffe and Bulgarian operated machines and there is also a nice view of the post-war twoseat version (D.520DC). Overall this is an excellent title and although all the text is in Polish,

The narrative text is in both Italian and English, which is good. The first chapter deals with the development of the Macchi C.205 design and is illustrated with a number of period black and white photographs. The next section deals with the technical description of the type and here you get extracts from the official manual as well as clear pictures of details from the examples preserved



The appendices at the end of the title include a colour cross-reference table with details of FS numbers, and paints within the Gunze Sangyo, Testors, Xtracolor and

> AeroMaster paint ranges. This is followed with a list of accessories for the C 202 and C 205, a complete listing of decals for the type. These latter two charts are offered for both 1/72nd and 1/48th scale products. A nice touch is the inclusion of a detailed look at the decals supplied in each kit and here the author highlights

chapter will be of interest to a number of people, as it deals with modelling the type. Here the author has looked at all of the Hasegawa 1/48th scale kits and offers a great deal of detail dealing with the errors within each. These are confined to panels and access panels etc, but it is of great use to anyone modelling

cannons, guided

missiles, torpedoes

turboprop engines,

which is a neat touch.

The coverage of

the Ar 234C series is

fourteen pages being

and unguided

and jet and

in Italy. This part

includes a set of

for the type and

diagrams of the

cockpit interior,

legs and control

column. The next

the type. Each area of the type, e.g. fuselage, wings etc, is covered in detail and this includes some colour photographs inside preserved examples. The final chapter deals with the camouflage and markings applied to the type.

any inaccuracy. Overall this is an excellent title. The photographs and diagrams coupled with the Italian and English text make it very attractive and usable and it is one I recommend to all. Future titles from this source will include the Hughes H 500, Boulton Paul Defiant and Fiat G.55. Our thanks to Mister Kit for the review sample.


Reichdreams Dossier No.17

examples are offered in 1/144th scale so that they will fit on an A4 page. There is also a complete page of 1/72nd scale plans for all the bombs, machine guns and

'Startwagen'. A mass of weapon combinations on the C series are also covered and this is backed up with scale plans of a number of guided and unguided weapons (Hs 293 etc), glide bombs and glide torpedoes (L.10 etc). Nov+1944 Overall, if you are a 'Luftwaffe 46' fan, then the entire **Reichdreams** series is a real must and this latest edition will be very useful considering the reissue of the Dragon Ar 234 by Revell® and the projected P-1 version due from Dragon. Our thanks to Reichdreams Research Services for the review sample.

Reichdreams Dossier No.17 - Arado Jet Bombers by J.Miranda & P.Mercado Price: \$25.00 ISBN: N/A Publisher: The Reichdreams Research Services (See Advertisers Index)

This is the latest title from this source and it is in the standard format of 54 pages in A4. The booklet offers a mass of scale plans and colour schemes for the chosen subject and in this latest dossier, it is Arado jet bombers. The types covered include the E530, E-370, Ar 234C series, Ar 234PTL, Ar 234R (a) and (b), Ar 234C-5 with Berlin



the technical details, scale plans and

(1/72nd) kits in the 'pending' pile!

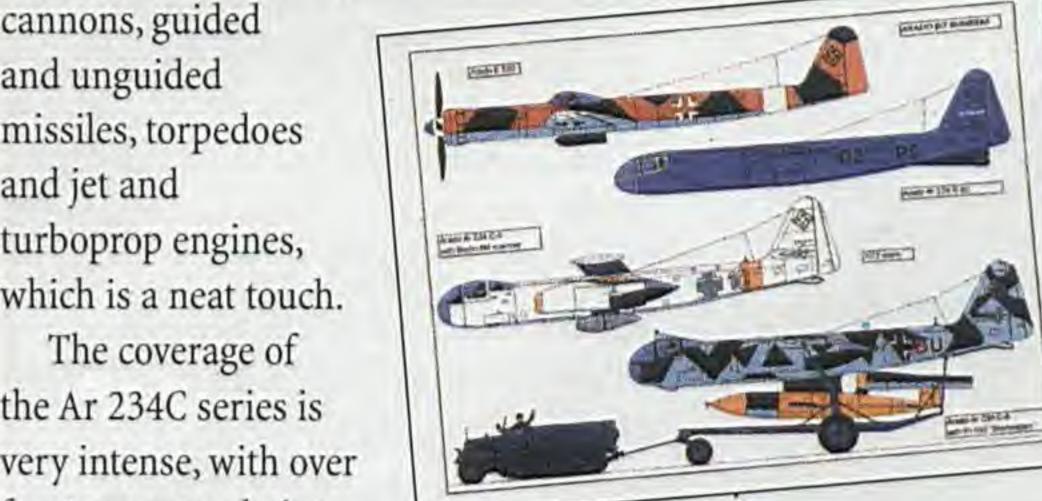
review sample.

artwork make the title of great use to all of

you with a few Tamiya (1/48th) or Hasegawa

Our thanks to Books International for the

N4 scanner, Ar 234D-1, D-2, Ar 234 V1, V2, V3, V4, E395 (Ar 234F), E560, TEW 16/43-19, E555,-2, E555-7, E555-9, E555-14, Ar.I, Ar.II. Most of these are covered with 1/72nd scale plans but some of the really big



used! Types covered include the C-3, C-4, C-5, C-6, C-7, C-8, C-5 and E 377 Mistel combination, C-5 with L.11 guide bomb, C with 'Huckepack' V-1 and C with ventral mounted V-1 and

News Update

Revell



1/144th

The AH-64D Longbow Apache has just been released by this source and it retails for £2.95. This product is in fact the Dragon tooling.

J.D.Shapiro





Eastern Express

1/72nd

This source from Russia has produced an injection moulded kit of the Morane Saulnier Type I/N. As far as I am aware there is no UK source for this kit, although it has been noted in the USA at \$9.95.

1/48th

In this scale, this firm has produced the Morane Saulnier Type H (\$15.95).

1	
	Advertiser's Index
	Aeroclub
	Aeromaster
	La Bancarella Aeronautica
	Airlife Publishing
1	Avia Imports
0	Aviation Hobby Shop
8	Beaneys
	Book International
	Collect-Aire Models
	Czech Six
	Dutch Decal
	Eduard
	Four Plus
	Jamieson's
ļ	King Kit
1	Koster Aero
	Misterkit
	MPM
	Mushroom Monthly 462



1/32nd

This American source have produced two styles of kit of the RAF SE.5a. Each is made of brass and features stunning levels of detail. The 'standard' version is not as complex as the 'Deluxe' version, although each is restricted to 115 of each marking option and the complexity of them is illustrated by the price. Currently the 'standard' version is \$395.00 and the 'Deluxe' version is \$755.00. On top of this is \$90.00 for shipping to the UK, so I doubt if you will be buying a couple!



1/72nd

Many of you will recall the Su-25 which was listed by Italeri last year, well the kit, which originates from this source, has been released. It certainly looks better than the KP offering and it comprises ninety-six parts plus decals for three machines. We are unsure if this kit will now be released by Italeri or if it will be available in the UK.

Accurate Miniatures



1/48th

The stunning Douglas SBD-1 Dauntless has arrived in the UK and retails for £24.99.

MPM

1/48th

In the HML (Hand Made Limited) resin kit series, the Messerschmitt Me 209 V6 has been released and retails for £30.00.



In the standard limited run injection moulded range this firm have released the Ki-86 Cypress (£8.25), Bell P-63F (£18.00) and the Fw 189 in its 'Hi-Tech' form. This kit features two resin engines and cowlings and the canopies in both


wushroom wonthly	
Parabellum	
Pocket Bond	.427/431
Pol Models	
RAF Benevelant Fund	
Reed Publishing	
Reich Dreams	
SAM Publications	.422/441
Swan Models	
Tauro Models	
The Turntable	

injection and vac-formed plastic. The UK price for this is £24.00.

Supermodel

1/72nd

The new injection moulded kits of the AerMacchi MB.339 series have now been confirmed for release in the UK in September.



Corrections

Due to the short time scale required to produce the last edition (due to bank holidays etc), a number of errors slipped into the last edition. Corrections of these are listed below.

New Bristol Beaufighter from Hasegawa

The 'Quality' section of the technical data panel about this excellent new kit on page 342 last month was incorrect. It should have been '1' and not '6' as stated. Apologies to all concerned for this oversight.

Previews


The 'Quality' section of the technical data panel about the Sky Model AerMacchi MB 339 on page 347 last month was incorrect. It should have been '1' and not '6' as stated. Apologies to Sky Models for this oversight.

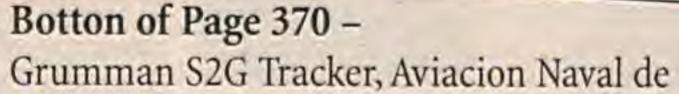
Aero Feature

The captions for this feature were accidentally transposed. The captions should have been allocated as follows: **Top of Page 370** – Grumman S2F-1 Tracker, Aeronautica Militaira Italiana, 410 Stormo antisom, Catania-Fontanarossa, June 1966. The colours are, Bianco Neve Opaco (Matt Snow









Top of Page 372 – Grumman S2F-1 Tracker of VS-20, US Navy attached to USS Princeton at Ford Island, Hawaii, during 1956 in overall Gloss Sea Blue (FS 15042) Bottom of Page 372 –



Grumman S2F-1 Tracker with Naval Reserve markings in Gloss White (FS 17875) and Red Dayglo (FS 28913), based at NAS Oakland during September 1957. Apologies to our readership and Michele Marsan for this mix-up.

Prototypes in Plastic

The captions for the black and white sketches on page 384 and 5 were



If you would like more details of this product please write to:

J.D. Shapiro, 13378 S.W. 128th Street, Miami, Florida 33186, USA. Tel: 305 385 3909 Fax: 305 255 9143

Accessories

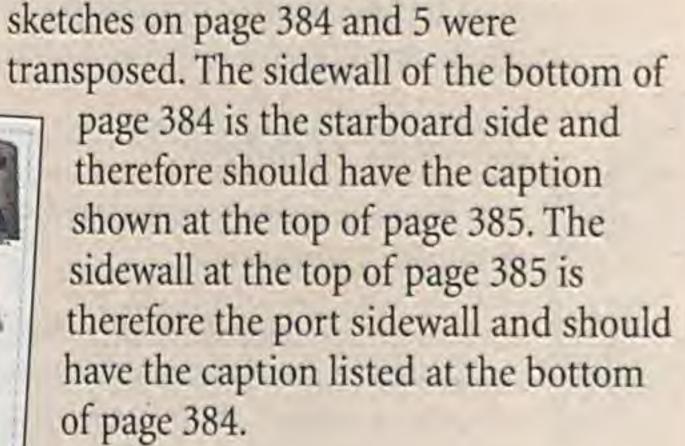
Aires

Aires accessory No.7027 was not identified on page 356. This set was for the Lockheed P-38J Lightning. Accessory No.7031 was incorrectly listed as 'control surfaces' for the F4U Corsair. This set in fact offers separate flaps for the type. **Paragon**

Paragon set 32028 was not identified on page 357. This set is an 'access ladder and platform' for the Panavia Tornado. Eduard

Eduard etched set 48-234 shown on page 359 was not identified. This set is for the Hasegawa P-38F/G/H. I'Uruguay, 1996, in standard US Navy scheme of NS Light Gull Grey and White. Bottom of Page 371 Grumman S2E Tracker, CS-816 "Tigers" of Royal Australian Navy, HMAS Melbourne, 1978 in NS Light Gull Grey (FS 36440) and White (FS 17875). Top of Page 371 –

Grumman S2F-2 Tracker, Royal Canadian Navy, HMCS Bonaventure during 1966. The colours are Gull Grey (FS 16270) and Dark Gull Grey (FS 16118).



Special Preview

The price listed against the excellent new P-40B/C kit from CraftWork shown on page 390 was incorrect. The kit retails for £95.00 in the UK from Swan Model Engineering Ltd. Apologies to CraftWork Inc.

Clubs & Societies

Model Clubs!

If you would like to attract more members to your club, why not let people know where and when you hold your meetings via this page. Just write or fax the details to the editorial address, there are no charges!

As a result of the demand for space in this section we regret that we have had to simplify each entry down to simple location and contact details.

IPMS(UK) WEB SITE at

http://www.users.globalnet.co.uk/~ipmsuk.

AAM/IPMS PORTUGAL. Please contact Antonio Neves Santos - R. Prof. Camilo Oliverira, 86A -4420 GONDOMAR or Tel: 02 4540525.

THE ABERDEEN MODELLERS Society. Contact David Robertson, 27 Howes Drive, Aberdeen. Tel: 01224 690895.

THE CLACTON BRANCH of the IPMS. For details contact Peter Terry on 01255 428653.

 IPMS CLEVELAND MEET at Acklam Library, MIddleborough. Contact: Mike Borns on 01642 592357 or GaryStevenson on 01642 490589.

COVENTRY AND WARWICKS IPMS meet at Midland Air Museum Baginton Contact: Dave Eales for more info on 01926313330 (phone and fax) or eales mob@aol.com.

DERBY AND DISTRICT MODEL Club. For information please contact Graham Price, 52 Bank Road, Matlock, Derbyshire. DE4 3GL.

EAST MIDLANDS MODEL Club. Contact Gordon Upton on 01455 230952 (day) or 01455 878722 (evenings).

IPMS EAST NEUK MODELLING Club (in North) East Fife). Contact Brian Murray, Tel. 01334 655131 for details.

"FAMAS" (pronounced "Famous') bi-monthly journal of the Frog & Airfix Model Aircraft Society. For details please write to; FAMAS, 35 Rosebery Road, Suffield Park, Cromer, Norfolk. NR27 0BX.

ISCA SCALE PLASTIC Model Club - East Devon. Contact Mr K.Sweeting 10, Old Barn Close, Stokecanon, Exeter, Devon. EX5 4AD.

KEIGHLEY PLASTIC MODEL Society. Contact John on (01535) 665722 or Eddie on (01535) 671192.

 IPMS KENT. For details contact Jim Chapman, 77 Sutherland Avenue, Petts Wood, Kent. BR5 1QY. Tel: 01689 822669.

 LINCOLN MODEL CLUB (IPMS Lincoln). For more information, contact lan Crawford on 01522 533380.

IPMS (CANADA) LONDON. Contact Kerry Traynor on 1-519-453-4818.

LORDSWOOD (JUNIOR) Model Club is meeting ever Saturday between 4.15 and 6.15pm at the Lordswood Public Library, Kestrel Road, Lordswood, Chatham, Kent. ME5 8TH. The club supplies basic modelling materials and equipment and is sponsored by REVELL (GB), so why not go along and have a look. For more details contact Mr D. Jadoul on 01634 841504.

GREATER PETERBOROUGH Model Club. For details ring Jim Sylvester on 01733 571728.

PLYMOUTH SCALE MODEL Association. Contact Andy Hoodless on 01752 695363 after 3pm.

POOLE VIKING CLUB (Inc Dorset IPMS) meets on the 1st Wednesday of the month from 7.30pm to 10.30pm at the Poole Civic Centre Club.

ROBERTSBRIDGE AVIATION Society Model Club. Please contact David Morrice, 27 Derwent Drive, Tunbridge Wells, Kent. TN4 9TB Tel: 01892 520856

 SALISBURY IPMS. Please contact the secretary, Peter James, 'Lithlorien', 18 llyton Avenue, Firsdown, Salisbury, Wilts, SP5 1SH. Tel 01980 862403.

 SHROPSHIRE SCALE Modellers (IPMS Telford). Contact Gary Stevens, 8 Whitemere Road, Shrewsbury. SY1 3BT.

IPMS SOUTH EAST London please ring Paul Brack on 0181 650 6504 or Alan Partington on 0181 697 6929. For a map please send an SAE to Alan Partington at 100, Culverley Road, Catford, London. SE6 2JY.

 ABINGDON IPMS. For information contact Tony Clements on 01235 522893.

AERO SPACE & VEHICLE Club Wombourne, Nr Wolverhampton. For details contact J. Van-Leerzem on 01384 278600.

AVON IPMS. Contact Sean on 0117 969909 or Andy on 0117 9856469.

BANBURY AREA. Interested in joining a proposed scale modelling club based in Banbury? Contact Reg on 01295 264875 or Stewart on 01295 269963.

 BARNET IPMS. Contact Pete Stern (Secretary) on 0181 449 7854.

BRADFORD IPMS. For details contact Martin Fisher on 01274 676127 or John on 01274 502295.

BRAMPTON SCALE MODEL Club (incorporating) IPMS Brampton). Contact, Sam Bratby, 39 Ermine Way, Sawtry, Huntingdon, Cambs. PE17 5UQ. Tel: 01487 830689.

CHELMSFORD MODEL Club. For information contact Stuart Shakespeare on 01245 609098.

GLASGOW IPMS. Non-IPMS members welcome. Contact Bruce Smith on 0141 563 2098.

GLOUCESTER IPMS. Contact; Jeff Brown, 123 Pleasant Way, Beeches Park, Cirencester. GL7 1BJ. Tel: 01285 659254.

GRANTHAM MODEL CLUB. Contact John Tinkler on 01476 870816 or Craig Gardiner on 01476 401483.

GUERNSEY PLASTIC Modellers Group. Please contact Dave Nash, 7 Pierre Percee Villa, Prince Albert Road, St Peter Port, Guernsey. GY1 1EZ. Tel: 01481 728186.

THE HARROW MODELLING Society. Contact Stewart on 0181 427 6858 or Roger on 0181 997 6051 for details.

THE HORNCHURCH BRANCH of the IPMS. Contact K. Sparks, 8 Brockdish Ave, Barking, Essex. TG11 9DS.

LOTHIAN MODELLERS Club and Edinburgh IPMS. For details contact Ian Hanratty on 0131 665 4087.

MEDWAY MODELLING Club, Gillingham, Kent. Contact the secretary on 01634 373282.

MILDENHALL PLASTIC Model Club. For information contact Peter on 01638 742354.

MILTON KEYNES MODEL Club. Contact Phil Smith on 01908 505988.

NORFOLK SCALE AIRCRAFT Model Group. For information call John Turner on 01603 890595.

NORTH ESSEX MODELLERS. Ring Jerry Baker on 01206 855080 or Mark Harris on 01206 842694 for details.

NORTH SOMERSET Modellers Society. For more information ring Fred Tooke on (01934) 416798.

NORTH STAFFS MODEL Club. Contact Stefan on 01782 618181 or Phil on 01782 544612 for details.

NORTH WALES MODELLING Club. Those wishing to form a scale modelling club in North Wales please contact Justin Gorka on 01492 532101 (day) or 01492 543590 (evenings).

SOUTHEND-ON-SEA MODEL Club (South East) Essex IPMS). Contact Dean on 01702 603031.

SOUTH LONDON SCALE Model Club. For details please ring Eric on 0181 685 9110.

STAFFORD IPMS MODEL Club. For information contact; John Tapsell, 29 Sidmouth Avenue, Weeping Cross, Stafford. ST17 OHG.

STIRLING & DISTRICT Modellers Society SAE for programme to W.Wood, 37 Woodlands, Sauchie, Clacks. FK10 3PJ. Tel: 01259 722428.

SUSSEX MODEL GROUP. For information please contact 01403 792638.

SUTTON COLDFIELD Model Makers' Society For more information contact Robert Day, 'Ashgrove', Didgley Lane, Fillongley, Coventry. CV7 8DQ. Tel: 01676 540469.

 TAYSIDE MODELLING Society. Details from Keith Herd, 38 Ashgrove, Perth. Tel 01738 629555 (Sorry no under 16's).

THURROCK SCALE MODEL Club. For more information please contact John Davies on 01375 406895 or Steve Moore on 0708 853139.



Competition Winners

In the Accurate Miniatures competition in the May edition (Vol 4 Iss 5 pg. 322), we posed five questions. The answers we were looking for are;

Question 1. The final production figure of the Il-2 series was? Answer: C (36,163) Question 2. The TBF and TBM were named the Avenger. Why? Answer: The name 'Avenger' was given to the plane after the Japanese attack on Pearl Harbour. Question 3. How long did it take North American to develop the Mustang after the British Purchasing Commission requested the airplane?

Answer: One hundred and seventeen days (117) Question 4. What was the most-





We received a massive number of entries for this competition, but only a small number of you got it right. Thanks to the generosity of Accurate Miniatures we are able to offer a prize to all of the 13 correct entries. The winners therefore are:

Mike Davey, Uttoxeter 2. P.J.Knight, Shrewsbury NORWICH SCALE MODEL Group. For more information please contact John Turner on 01603 890595.

NOTTINGHAM AND DISTRICT IPMS. Contact Martin Regnard, 11/25 Victoria Centre Flats, Nottingham. NG1 3PJ Tel: 0115 9558584.



Copy Deadline 7th July for Volume 4 Issue 8 IPMS TORONTO (CANADA). Contact IPMS Toronto, 3219 Yonge St., Suite 334, Toronto, Ontario, M4N 2L3, Canada.

 WALLINGFORD (IPMS). If you would like to know more contact Paul Dean on 01844 215360, or Geoff Wakenham on 01491 833471.

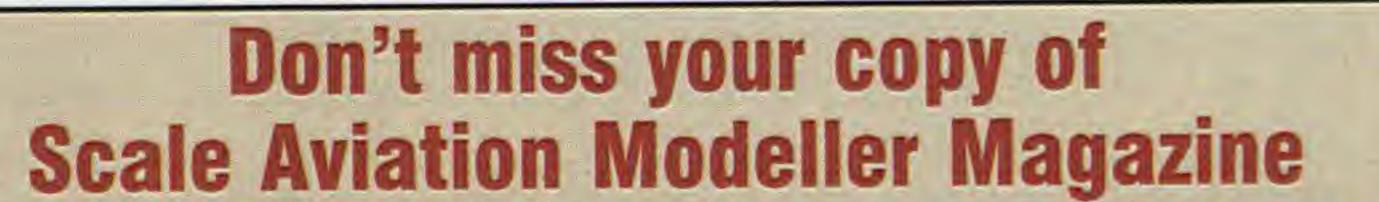
WATFORD SCALE MODEL Club. For more information call Nigel Foster on 01582 667210.

WEST MIDDLESEX IPMS. Contact Les Clancy on 01784 465191 or Tony Horten on 0181 384 3840 for details.

YORK & DISTRICT Plastic Models Society. Contact Chris on 01430 873408 or Joel on 01904 766895.

IPMS WORLD WAR I Aircraft Special Interest Group. Contact Alan Crow, 55 Morven Lea, Blaydon, Tyne & Wear. NE21 4EY.

HELICOPTER MODELLERS - interested in a quarterly newsletter produced by like minded enthusiasts? For more details contact; Pete Tasker, 22 Brookfield, Haslington, Crewe. CW1 5WE.



produced WWII fighter series? Answer: C (Yakolev 1-9 series = 36,000+)

Question 5. What was the single most important 'claim-to-fame' for the SBD Dauntless?

Answer: There are two answers that we would accept for this question; a. The first being that the Dauntless sank more enemy shipping than any other aircraft in WWII.

b. That the Dauntless sank three Japanese carriers (Akagi, Kaga and Soryu), and seriously damaged a fourth (Hiryu) at the Battle of Midway in 1942.

- 3. R.W.Plumridge, Romford
- Ian Wallace, Christchurch (NZ)
- 5. J.Dawson, Norhtumberland
- 6. R.Fisher, Bracknell
- 7. J.F.Harvey, Argus
- 8. J.Kennedy, Liverpool
- 9. K.Poynter, Bedfordshire.
- 10. Robert Hepple, Cheltenham
- 11. M.Eknefelt, Sweden
- 12. Chris Hall, Weymouth
- 13. G. Prettyman, Harlington

Thank you to everyone who entered this competition and our congratulations to the winners.

Get your Newsagent to save you one every month It doesn't cost any extra to reserve your own copy. Most newsagents are only too pleased to help, so complete the coupon (or make a copy if you prefer not to cut your magazine), and take it to your local shop. If he doesn't normally stock Scale Aviation Modeller, remind him that his wholesaler definitely does!

Dear Newsagent

Please reserve me a copy of Scale Aviation Modeller Magazine every month.


Name

Address .



Events

Scale Aviation Modeller International will advertise forthcoming events in this column free of charge for event organisers who wish to give advance notice of their shows. We will continue to run your notice until the event is held, space permitting.



AMAY MODÉLES CLUB 11th Model Show will be held at the Ecole Communale, rue de Waremme 5 at B-4530 Villers-le-Bouillet on the 20th June 1998. Doors open at 9am to 6pm, admission free. For more information contact Daniel Collette, 78 rue du Tambour, B-4540 Amay, Belgium. Tel: 085 315849.
 THE PLYMOUTH SCALE Model Association will be staging their annual exhibition on the 27th June 1998 in the main hall of the University of Plymouth, Tavistock Road (opposite library). For more information contact Andy Hodless on 01752 695363 after 3pm.
 MID-SUSSEX IPMS PRESENT their Annual Model Show on Sunday 5th July 1998 from 10.30am to 5.30pm at Newhaven Fort, Newhaven,

East Sussex. For more information contact IPMS (Mid-Sussex) on 01273 596370 or Newhaven Fort

on 01273 517622.

 WORLD EXPO 98 will be hosted by the Canadian Modelling Exposition Association at the Inn on the Park, Toronto, Canada from the 9th to the 16th July 1998. For more information contact World Expo 98, PO Box 312, Brampton, Ontario, Canada L6V 2L3, Canada. Fax (905) 838 2434. e-mail dwc@idirect.com THE BRAMPTON MODEL Club Show will be held at St Ives Corn Exchange, St. Ives, Cambs on Saturday 5th September. For more information contact Sam Bratby on 01487 830689 or Email Phil Carter on umch@globalnet.co.uk.

 IPMS LEICESTERSHIRE PRESENTS the 1998
 Model Show on Sunday 13th September 1998 from 12-5pm at the Broughton Astley Village Hall.
 Admission £1.50 for adults and juniors free if accompanied by an adult (16 and under). For more information contact Martin Connolly on 01455 284
 600 or write 40 Richardson Close, Broughton Astley, Leicestershire. LE9 6NU.

 NEWARK EXPO '98 will take place at the Grandstand, Southwell Racecourse, Notts on 4th October 1998, from 10am to 5pm. Admission free.
 For more information contact Ian Crawford on 01522 533380.

 SUNDERLAND SCALE MODEL Club will be holding its annual model show at a new venue. The event will take place on Sunday 13th September 1998 from 10am to 4pm at the Nissan Social Club and Sports Hall, Washington, Nr Sunderland. For further information please contact Dennis Walton on 0919 548 0744. September 6th 1998. For more information contact J Van-Leerzem, 163 Bells Lane, Stourbridge, West Midlands. DY8 5DS or J. Turner, 340 Stourbridge Road, Brierley Hill, West Midlands.DY6 1JA.

Show Cancellation

THERE WILL BE NO CHILTERN SHOW this year. The Shuttleworth Collection have declined to make space available this year and alternative space at the IWM site at Duxford was only available for an unsuitable date. The Chiltern Club has therefore reluctantly decided to cancel this year's event, Hopefully we will be back in 1998 with a new venue (sponsorship eagerly sought!) and we all look forward to welcoming back all our many friends for that event.Roger Wallsgrove, Chairman, Chiltern Scale Model Club/IPMS Chiltern, 36 Ver Road, Redbourn, Herts. AL3 7PE. Tel: 01582 792126

Important News

THE IPMS(UK) NATIONALS will be held at a new venue, the Telford International Centre, St. Quentin Gate, Telford, Shorpshire. TF3 4JH on the 24th/25th October 1998. We will publish a more detailed report on the new venue and facilities in a fourthcoming edition. All individuals and groups wishing to arrange accomodation should contact the bed bureau on 01952 202772. Have to hand details of when you are intending to arrive, along with your budget and the bed bureau staff will try to locate suitable accomodation for you.

June 20th. Amay Modeles Club 11th Model Show, Belgium June 27th. Plymouth Scale Model Association Annual Show. July 5th. Mid-Sussex IPMS Annual Show, Newhaven Fort July 9th-16th. World Expo 98, Toronto, Canada July 18th. RNAS Yeovilton International Air Day July 18th/19th. IPMS Venezuela 1st Annual Convention & Contest 1998 August 9th. . IPMS Avon Annual Show, Bath August 14-16th. Red Devil Modelling Society 4th Annual Model Competition and Exhibition August 31st. . Guernsey Plastic Modellers Group Exhibition September 5th. . Brampton Model Club Show, Cambs September 6th. Aero Space & Vehicle Club, Wombourne September 13th. Leicestershire IPMS Model Show, Broughton Astley. September 13th. Sunderland Scale Model Club Anual Show September 20. Sutton Coldfield Model

 SUTTON COLDFIELD MODEL Makers' Society, Model Spectacular 3 will be held at Sutton Coldfield Town Hall on Sunday, September 20th 1998. For more information contact Robert Day, Hon.
 Secretary, 'Ashgrove' Didgley Lane, Fillongley, Coventry. CV7 8DQ. Tel: 01676 540469.

IPMS/VENEZUELA WILL BE staging their

inaugural Annual Convention and Contest on the 18th & 19th July 1998, Caracas, Venezuela. Everyone is welcome to the event, for more details contact; The Executive Board. IPMS/Venezuela, PO Box #89879, El Hatillo 1083-A, Caracas,

Venezuela. Tl/fax: +582 963 2803 Email

marcelo@canty.net

 IPMS AVON WILL be holding their annual model show at The Pavilion, Bath on Sunday the 9th August 1998. The event will be open from 10am to 4.30pm. PLEASE NOTE CHANGE FROM SATURDAY TO SUNDAY. For more information contact Stephen Lucas, 33 Lyndale Road, Yate, South Gloucestershire. BS37 4DB.

RED DEVIL MODELLING Society will be presenting its 4th Annual Model Competition and Exhibition on Aug. 14, 15 and 16th in Kolyokvar, Nyiregyhaza Dûzsa Gy. u. 25 Hungary. Contact: Gabor Ordogh, Nyiregyhaza Selyem ut 18. Hungary 4400. e-mail: grafit@elender.hu. THE GUERNSEY PLASTIC Modellers Group will be holding an exhibition and model competition on the 31st August 1998, at the Forest Methodist Church Hall. Entries will be accepted from 10am to 11.45 am and viewing will be from 12.00 to 5.30pm. Visitors to Guernsey are welcome to enter but please note we have no facilities for returning any items posted, all entries must be delivered and collected in person. For further information please contact Dave Nash on 01481 724001.

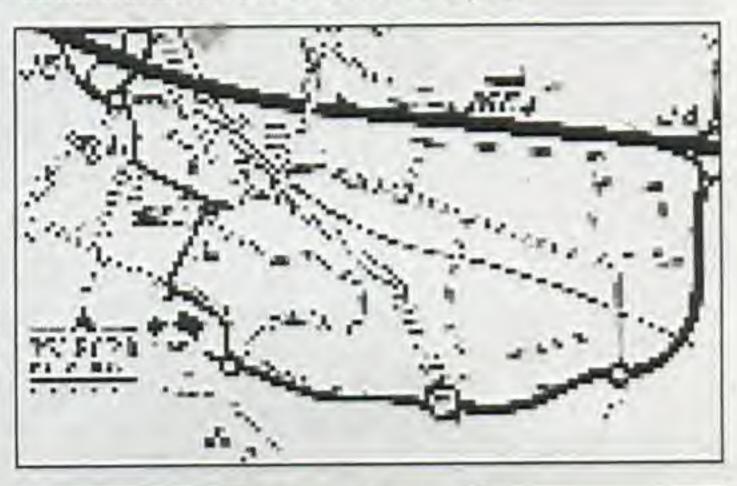
 WALLINGFORD IPMS WILL be holding their fourth annual model show and competition on Sunday 20th September 1998 at The Regal Centre, Wallington, Oxford from 10am to 4.30pm.
 Admission £2.00 for adults and £1.00 for children and OAPs. For more information contact George Clark on 01491 201902.

 AAM/IPMS PORTUGAL ARE to hold their 'Portucala 98' annual model exhibition at Mercado Ferreira Borges, Porto from the 26th September to the 5th October 1998 (competition days 3rd and 4th October.) For further information contact Dr Joao Regueiras - R.Prof. Sousa Junior, 74 Hab 53-4200 Porto, Portugal or Email:

pregueiras@mail.telepac.pt.

 THE MIDLAND AIR Museums Annual Model Show will be held on Sunday, 27th September 1998 from 10am to 5pm. For further information contact Dianne James, Midland Air Museum, Coventry Airport, Baginton, Warwickshire. CV8 3AZ Tel: 01203 301033 Fax: 01203 301033.

 THE LUTON AIRCRAFT ENTHUSIASTS' Fair will be held at the Vauxhall recreation Club, Gipsy Lane, Luton, Beds on Saturday 3rd October 1998 from 11am to 4pm. For more information contact Keith Manning on 01372 725063 (evenings).
 18TH JULY RNAS Yeovilton International Air Day. Ticket prices held at 1996 price, and big savings for advance bookings. Detailed information can be obtained by ringing the 1998 Air Day Information Line on 0891 884599
 AERO SPACE & VEHICLE Club annual Model Show and competition will be held at the Community Centre, Church Road, Wombourne, Nr. Wolverhampton from 10.30am to 4.30pm on





	n	Δ	n	12	n	11	121	0.0
0	μ	G	u	La	5	u	a	

September 26th to 5th October
AAM/IPMS
Portugal 'Portuscala 98', Porto, Portugal
September 27.
Midland Air Museum Annual
Model Show
October 3rd.
Luton Aircraft Enthusiasts' Fair
October 4th.
Newark Expo '98
November 7th.
Abingdon IPMS Model Show

 ABINGDON IPMS MODEL Show will be held on Saturday7th November. Venue will again be the Preston Road Community Centre, Abingdon, Oxon.
 10am to 5pm. Contact: Tony Clements, 01235
 522893 or Alan Dagg 01235 527366.

Readers Classified

For Sale

 350 KITS, MOSTLY AIRCRAFT, helicopters, cars.
 Various scales. Including Airfix, Dragon, Frog, Hasegawa, Heller, Italeri, Monogram, Revell. Old and new boxes. SAE for list and price to Mr.
 Panicali Giorgio, Via Daverio 76, 21100 Varese, Italy. Fax + +39 332 311522.

 MANY 1/72ND SCALE kits of 1914-45 subjects.
 Also accessories, books and magazines. Some 1/48th. Typhoon 1/32nd. Contact Nicola Minerva, Paradigna 62, 43100 Parma. Italy. AIRCRAFT, BOOKS. MAGAZINES, decals, 1/144
 civil, 1/72nd Military, unmade kits. Excellent
 condition, some rare, Frog, Airfix, Revell and others.
 SAE for latest list. CJT Brown, 12 Shepherds Mead,
 Findon Valley, Worthing. BN14 0JA.

 VIDEO COLLECTION. OVER 100 tapes including World at War, mainly WWII aviation & history. Also biopics. Mostly £3.00 per tape. SAE for list to P. Castle, 38 Compton Avenue, Brighton, BN1 3PS. Tel: 01273 206334.

 MANY RUSSIAN KITS, mostly 1/72nd ex-Frog + others including armour. All cheap, send or phone for list. Fraser Milne. 16/8 Heriot Place, Edinburgh. EH3 9EX. 0131 229 8259.

 TRIMASTER AND DRAGON Aircraft 1/48th scale kits, WWI or WWII. Large collection, will sell or exchange for Tamiya 1/48th or 1/32nd kits. J. Fraser 01968 672628. SCALE AVIATION MODELLER Vol 2 Issues 1 &
 Sensible price paid + postage. Phone M. Barker
 01926 863340 after 6PM.

• CONTRAIL 'HAMILCAR', VALHALLA Yokosuka 'Jean', Gartek E7K 'Alf' radial engined, Fine Molds (FP-01) Ki-61 II variant. Contact Nicola Minerva. Paradigna 62, 43100 Parma. Italy.

 PILOTS - 1/72ND SCALE. If you don't use your crewmen may I please have the poor unwanted blokes. I will refund postage. Thankyou. S. Mackenzie. 19 River View, Saltash, Cornwall. PL12 6DG.

BOUND COPIES OF RAF Flying Review and Air Enthusiast. Good prices paid. Also Air Publications (AP's) and parts manuals on all military aircraft types. Specifically Vol 1 & 3's and Pilot's Notes. Will purchase batches, or singles. I would also like to borrow similar for copying, postage etc covered. Contact the Editor, in writing, at the editorial address. SIKORSKY VS300 GENERAL arrangement drawings/plans. Any scale for long term scratch build modelling project. Has anyone detailed photos of the example displayed in the states and could lend me them for copying. Any help much appreciated. All costs gladly reimbursed. Please contact. Pete Tasker, 22 Brookfield, Haslington, Crewe. CW1 5WE. Tel: 01270 25868 or email pete.tasker@lineone.net

 INFORMATION ON CAMOUFLAGE and markings of Hellcats and Avengers in Uraguayan service. Also TBM-3S2 in Cuban Navy Service. Contact Paul Hargreaves, 54 Braemar Road, Castor Bay, Auckland, New Zealand.

 MONOGRAM ALBATROS PA20 149, left bottom wing panel part number 12 needed to complete kit.
 Contact Mike Fisher, 8 Porth Bean Road, Newquay, Cornwall. TR7 3JE. Tel: 01637 874545.

 INFORMATION WANTED FOR colour and markings of the old Matchbox F-86A Sabre ("Miss Louise") and the Red Arrows Gnat. Contact George Pánou, V.Ougo 14, 546 25 Thessaloniki, Greece.

 INFORMATION WANTED. PHOTOS etc. on CIA airlines (Air America etc) for research project. Contact Justin on 01492 549224 or write to Flat 1, Llys Cwstenin, Mochrde, Colwyn Bay, Conwy. LL 28.

 KITS AND BOOKS. Mainly 1/48th Dragon, Hasegawa, Airfix etc. New, still boxed. Magazines (Scale Models Inter. Scale Aircraft Modelling, Scale Aviation Modeller. Write for list to R Court, 10 Beatty Ave, Roath Park, Cardiff. CF2 5QT.

 "AMERICAN FLIGHT JACKETS, Airmen and Aircraft" £30. "Little Friends", "Round The Clock" £10 Each. Contact Mr. A. Leake, 22 Jervison St, Longton, Staffs. ST3 5DD. Tel: 01782 330247.

 1/72ND ARGOSY, VALIANT, Lerwick, Hastings, Warwick, Nimrod. All vac-formed £12 each inc.
 P&P. Phone: 01823 257063 evenings please.

 FORTHCOMING MOVE FORCES sale of 1/72nd and 1/48th scale aircraft kits, decal sheets and accessories. Modern and WWII subjects, some discontinued or rare items. Please send SAE for complete list to M P Attrill, 103 Phoenix Close, Northwood, Middlesex. HA6 3JL. SCALE MODELS INTERNATIONAL - over 200 issues from 1973-91. VGC Unique reference source £80. Also Tamiya, Monogram, Hasegawa unbuilt kits for sale. Contact John 01275 340631 for details.

Wanted

 PEGASUS 1/72ND SCALE Avro Tutor and Supermarine Spiteful, also Airfix 1/72nd Hawker Demon and RugRatResin's Courier, Envoy and Airspeed Ferry. Required for a fellow modeller in the Ukraine, offers in writing to the Editor at the editorial address please.

 ENTHUSIAST WITH SERIOUS illness is seeking metal model construction kit, any scale of WWII BofB Spitfire or Hurricane. If you can help I am prepared to pay a reasonable price for the kit.
 Please contact Bob West, 2 Park Lane, Salisbury.
 SP1 3NP or Tel: 01722 746320. ANY KITS OF THE CONVAIR 880 and 990 wanted please. Reasonable price paid. Please contact Ray Hadgson on 0151 342 9450 (Merseyside area).

 SCALE AVIATION MODELLER, Volume 2 Issue 7 (July Issue). Contact Ralph Dyer, 22 Croft Way. Rushden, Northants. NN10 0ES Tel: 01933 317153.

Penpals

 WANTED! ANYONE WHO likes planes and helicopters from 1939 to the present day. Contact R. Tincknell, 'Applewood', 61 Ash Lane, Wells, Somerset. BA5 2LW. England.

Readers Classified

This service is offered free to all our readers. Send your classifieds (no more than 30 words please) to: **Readers Classified SCALE AVIATION MODELLER International 24 Grove Place, Bedford MK40 3JJ** Adverts will be run space permitting. Please note, although every care is taken in preparing this section, SAM Publication/ DMZee Marketing cannot be liable for any errors and/or omissions. No confirmation of receipt will be given for adverts (inc Email & Fax).

CZECH - SIX Publications

Aircraft profiles from Publishing House MBI:-

Messerschmitt Me 262 at £6.50 Focke-Wulf Fw 189 at £6.50 Curtiss P-40 (New !!!) at £7.40 Republic P-47 Thunderbolt at £7.40 (Henschel Hs 129 profile now with 4 extra pages, all MBI titles have full text in Czech and English, they include detail and scale drawings and colour artwork, including cockpit.)

MPM

Supermarine Spitfire PR Mk. XIXat £4.90 (Bi-lingual profile, features scale and detail drawings, colour photos and artwork)

Modelpres

8. Hawker Hurricaneat £3.90 9.Grumman Wildcat.....at £5.00 10. Lockheed P-38 Lightning.....at £5.00 (Czech text only, scale and detail drawings, colour photos and artwork with bi-lingual captions)

Send cheques only please with order, (add £0.60 per book for post and packaging, overseas rates on request), made payable to Czech-Six Publications, at 48 Station Road, Stoke D'Abernon, Cobham, Surrey, Fax: 01932 867099 Telephone: 01932 866426 KT11 3BN.

THE TURNTABLE 01422-883489

UNICRAFT RESIN KITS

all the latest in stock A & V RESINS EMW A-10 rocket £26.95 Hurri-2-seat conv. £4.50 Hurri-2-seat conv. £4.50 Tsybin LL-1 or LL-2 £12.95 Kawanishi Baika's £11.50 Full range Omega ram & pulse jets in stock

EXTRATECH

Model of the Year 1997 £39.99 Wurzburg-Riese New... Rheinmetall-Borsig £14.99 **F-55 Fuerliliie** 1:72 engines £4.50 each 1:48 engines £7.50 each Full range F.F. engines in stock.

NEW INTECH 1/72nd plastic.. F-16A 'Falcon' £4.99.. F-16B £4.99.. Bf 109G-14 £3.99, Bf 109G-12 £3.99, other 109's in stock.

BEANEYS TEL/FAX: 01795 472815 Stockists of * TAMIYA * REVELL * ITALERI * HASEGAWA * FUJIMI * AMT * AIRFIX * HOBBYCRAFT * ARII **XTRACOLOUR ENAMELS AEROMASTER ACRYLICS & DECALS** (minimum 3 colours - post free when purchased with a kit)

Plus the more unusual eg:-MPM, PAVLA, DYNAVECTOR, HiPM etc INVICTA MODEL ACCESSORIES 1/48 T7 RESIN CONVERSION FOR ACADEMY HUNTER -DETAILED COCKPIT WALLS, SEATS ETC, 2 VACFORM CANOPIES - £22.50

1/48 Resin weighted, smooth wheels for Tamiya Beau,available soon£3.50

NEW! NEW! NEW!

1/48 F111 A/E/F Wheel set	£3.95
1/48 F111 A/E/F Cockpit set	£12.95
1/48 F111 A/E/F Radar set / nose cone	£6.95
1/48 F111 A/E/F Ejector racks x 4	£4.95July
1/48 F111 AVQ26 Pave Tac Pod	£6.95 ulv
140 I III AT Quo I are I du manimum	VI

(the above list for the Academy kits)

CHINESE KITS.. 1:72 Plastic, NEW MH5-53J 'Stallion' £7.00.. MiG-25, MiG-31 £7.00.. Grumman EA-6B 'Prowler' £7.00

1:48 New Su-25 'Frogfoot', Su-27 'B' Su-27UB, Su-35, Su-27 PLA, F-111E, FB-111A, EF-111A, A-10 'ThunderboltII' £12.50 each.

NEW 1:48 'Patriot' Missile system, 4 units, all with transporter MPQ-53 Radar, controller, antenna, M-901 missile £10.00 each.

NEW 1:72 tanks Challenger, Leclerc, Leopard, M1A2 Abrahams, M60A1 Patton & Merkava II only £3.50 each. 1:48 tanks Merkava II, Remocom, Abrahams, Marder, M2 & M3 Bradley, Challenger 1-3, Patton, AMX30, Leopard, all £8.00 each.

Postage included in price on all above, Cheques H. HOOKHAM (no plastic) 11, Belle Vue Tce., Blackwood Hall, Luddendenfoot, Halifax HX2-6HG, Yorkshire, England. 01422-883489.

CLOUD COVER MODELS





THE ORIGINAL KIT DEALER (Est. 1983)



55 WEST STREET • SITTINGBOURNE • ME10 1AN

Call **Boland Advertising** Tel: 01234 210539

Copy Deadline 7th July for Volume 4 Issue 8

UNMADE PLASTIC KITS

BOUGHT AND SOLD

Chester House, The Dingle, Colwyn Bay, Clwyd LL29 8HF

Telephone / Fax: (01492) 532101



Send Large SAE for price list. UK P&P Under £10 - £1.00, £10 to £20 - £2.00, Upto £30 - £3.00, £30 and over post free.

£23.50

£25.00

£15.25

T.B.A.

£23.50

£27.40

£21.95

£21.95

£21.95

£27.40

£23.50

£23.50

£20.00

£23.50

£22.00

NEW THIS MONTH Ju 388 J-1 Resin, SME1 metal & photo-etch

Coming soon (ish!)

Ju 288A, Ju 288C, Fw 190 V19 Falcoln VEW MEW MEW MEW Game VIMO models

MATCHBOX 1/72	ITALERI 1/72	AIRFIX 1/72
Lysander	Horsa Glider£12.99	HP Hampden
AW Siskin£3.99	Fiat BR20	Henschel 123£6.99
BAC Lightning F6	Gotha Go243/244 £9.99	Harrier T10
Mosquito£5.99	He III Zwilling£16.99	Auster Antarctic£9.99
Jaguar T2	Me 323 Gigant£25.00	Defender£14.99
Canberra PR9£11.99	Caproni Ca311	Basset (Transport CMD)£11.99
Heyford£11.50	C119G Flying Boxcar£13.99	E3D Sentry£50.00
Stranraer£11.50	NOVO 1/72 IMPORTS	EE Lightning FIA£7.99
Sea Harrier FRS 1	Whitley£9.99	
Victor K2£19.99	Attacker£5.99	TAMIYA 1/48
Halifax Mkl/II£11.99	Miles Master£4.99	Lancaster B1/BIII£50.00
Lancaster B1/III£12.99	Miles Magister£4.99	HELLER 1/72
Hs 125£5.99	Barracuda£4.99	Boeing 707£35.00

U V V

UK P&P £3.50 per order, Overseas at approx cost via Credit Card Secondhand Kit List 34 now available with over 10,000 items listed - £3.50 or free with any order.

SPRINGHILL TRADING ESTATE, ASTON STREET, SHIFNALL, SALOP TF11 8DR

TEL: 01952 405020 FAX: 01952 405030 e-mail KingKit @ compuserve.com

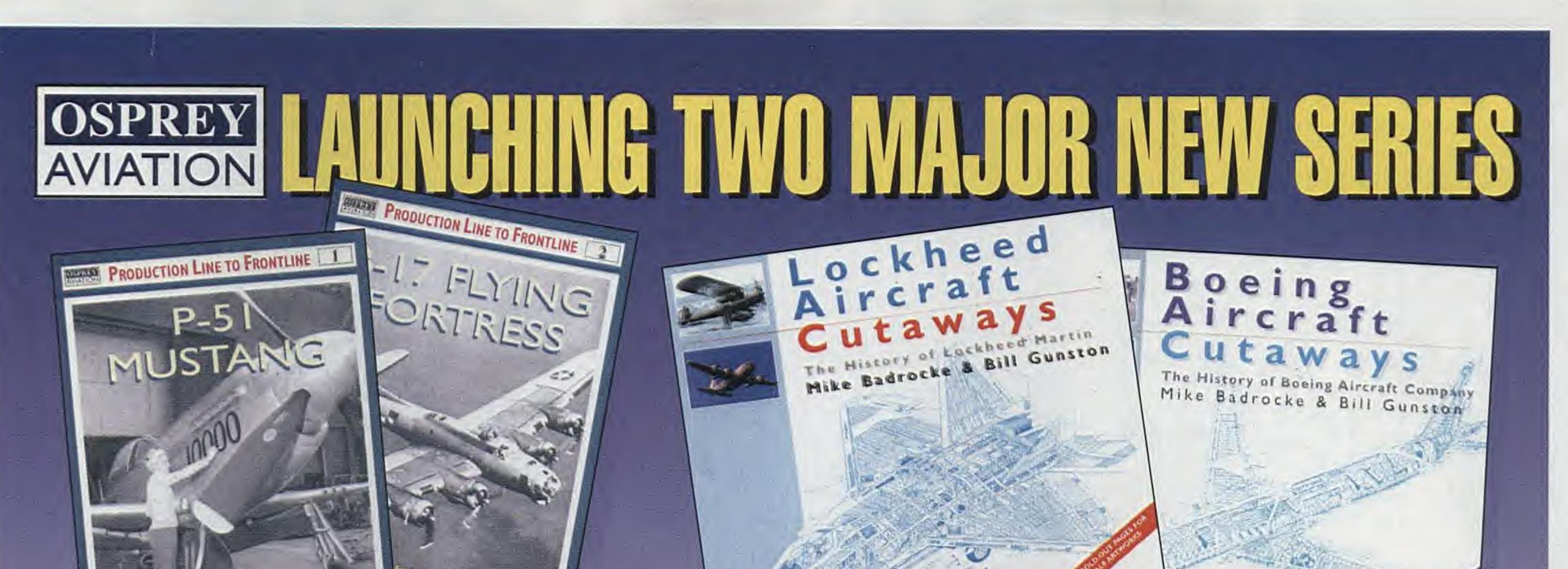
VISA

SME 10	He 277 Resin conv. set
	He 177/277 photo-etch bomb-bay set
	Daimler Benz 'A'
SME 17	Junkers Ju 388 J-4 Resin,
	White metal & Photo-Etch
Lumir V	esely 1/48
LM1	Arado Ar 96B
LM2	Arado 396
LM3	XP 85 Goblin
LM4	Blohm & Voss BV 40
LM9	Payen PA 22
Top Gur	Resin 1/72
002	DH 104 Dove
008	Heinkel He-114B-1
015	Northrop A-1 (B5) early
042	PZL W-3W/W-3RM
043	SAAB JAS 39B Gripen

Craftworks Inc

P-40 B/c Detailed resin model with white metal landing gear, guns and props. Vacu canopy, VERY detailed interior Decals by Microscale 5 Options A snip at £95.00

VEW NE	W NEW NEW NEW from TUMO) mode	-15	
/72 Sup	er Galeb G-4 inj. +4 decal optio	ns	£5.50	
Trade W	elcome			
Producti	on facilities available			
Leading	Edge decal set			
66.1.72	Golden Hawks Sabre Mk5/6		£4.00	
101.1.7	2 Canadian CF-101B Voodoo		£6.00	
101.1.4	8 Canadian CF-101B Voodoo		£8.00	
Tasman				
TM107	RAAF Aerobatic Avon Sabre conv	.1/72	£8.50	
TM108	CA-27 SEA Avon Sabre conv. 1/	72	£8.50	
KW4801	CA-13 Boomerang	SALE	£12.00	
KW4802	2 CA-13 Boomerang	SALE	£12.00	
KW4803	3 CA-19 Boomerang	SALE	£12.00	
Ventura	Models SALE		124	
V301	Bf 109G-14 "White 15" 1/48		£15.00	
Falcon I	Models SALE			
FA601	Reggiane Re 2005 RA		£15.00	
FA602	Reggiane Re 2005 ANR/Luftv	vaffe	£15.00	
FA603	Bf 109G-12 trainer		£15.00	



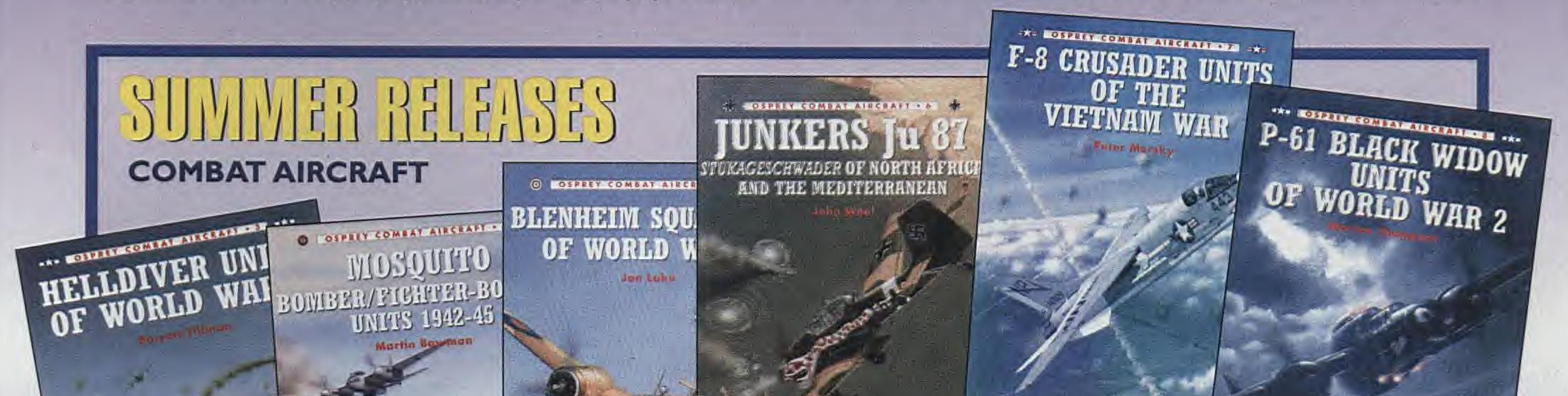


PRODUCTION LINE TO FRONTLINE


I: P-51 Mustang (ISBN 185532 703 1) available 8/98
2: B-17 Flying Fortress (ISBN 185532 814 3) available 11/98
284x184 mm, 144 pp (8 pp colour) £13.99 paperback

AIRCRAFT CUTAWAYS


Lockheed (ISBN 185532 775 9) available 7/98 Boeing (ISBN 185532 785 6) available 9/98 230x260 mm, 150 pp (8 pp colour) £19.99 hardback



COMBAT AIRCRAFT – 284x184 mm, £10.99
 3: Helldiver Units of WWII (ISBN 185532 689 2)
 4: Mosquito Bomber Units (ISBN 185532 690 6)
 5: Blenheim Squadrons of WWII (ISBN 185532 723 6)
 6: Junkers Ju 87, N.Africa & the Med (ISBN 185532 722 8)
 7: F-8 Crusader Fighter Units of the Vietnam War (ISBN 185532 724 4)
 8: P-61 Black Widow Units of WWII (ISBN 185532 725 2)







AIRCRAFT OF THE ACES – 284x184 mm, £10.99 19: P-38 Lightning Aces of the ETO/MTO (ISBN 185532 698 1) 20: German Night Fighter Aces of WWII (ISBN 185532 696 5) 21: Polish Aces of WWII (ISBN 185532 726 0) 22: Imperial Japanese Navy Aces 1937-45 (ISBN 185532 727 9)



RICHARD TOWNSHEND BICKERS

AVAILABLE FROM ALL GOOD BOOKSHOPS. IN CASE OF DIFFICULTY CONTACT OSPREY DIRECT TEL 01933 443862, FAX 01933 443849 OR EMAIL BEAGLEDIRECT@COMPUSERVE.COM

THE ULTINAATE REFERENCE BOOK FRONA AIRLIFE

MILITARY ARCRAFT OF THE WORLD

MILITARY AIRCRAFT INSIGNIA OF THE WORLD

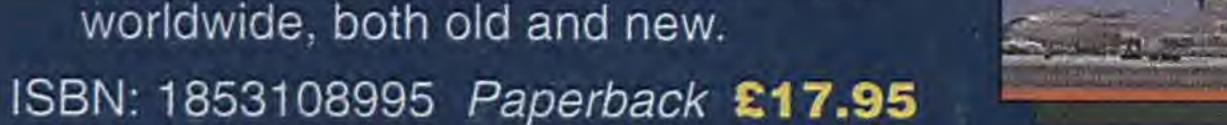
- Over 500 superb full colour computer generated graphics.
- Extensive country by country listing -186 countries covered.
- A 'must have' reference book for all aviation modellers.
- ISBN: 1853108731 Paperback £16.95


NES IN COL



1000 AIRLINES IN COLOUR

- Over 1000 colour illustrations.
- All photographs fully described with dates and aircraft types.
- Tremendous range of airline liveries worldwide, both old and new.





AIRLINERTECH SERIES





WARBIRDTECH SERIES

- Vol 1 Consolidated B-24 Liberator
- Vol 2 Lockheed P-38 Lightning
- Vol 3 North American F-86 SabreJet Day Fighters
- Vol 4 Vought F4U Corsair
- Vol 5 North American P-51 Mustang
- Vol 6 Messerschmitt Me 262 Sturmvogel
- Vol 7 B17 Flying Fortress
- Vol 8 M.D. F4 Gun-Nosed Phantom

Vol 1 Lockheed Constellation & Super Constellation Vol 2 Boeing 777 Vol 3 Airbus Industrie A.340 This superb new series takes a technical look at these high-tech wonders

Each volume includes engineering drawings, cockpit layouts, wing and fuselage structures, exploded views and more! Paperback £11.95

Vol 9 M.D. F15 Eagle Vol 10 Lockheed Blackbirds SR71 & YF12 Vol 11 North American AT-6/SNJ Vol 12 North American B-25 Mitchell Vol 13 Douglas Skyraider Vol 15 Northrop P-61 Black Widow Vol 16 Lockheed U-2 Dragon Lady Vol 17 Bell P-39/P-63 Airacobra & Kingcobra

The WarbirdTech series peels the skin off the world's most exciting combat aircraft.

Includes excerpts from original military tech manuals, overhaul handbooks, flight crew references and original engineering drawings.

Paperback £9.95

How to build

DORAMAS

HOW TO BUILD DIORAMAS

Explains step-bystep how to design, plan and build dioramas from the

DETAILING SCALE MODEL AIRCRAFT



Takes readers in step-bystep fashion through specific

FAMOUS SPACESHIPS OF FACT AND FANTASY

MODELER


Whether it's the Saturn rocket or the X-wing and **TIE fighters of Star** Wars fame, this book will help readers take their modelling to new frontiers!






'superdetailing' projects that turn an average model into a showcase masterpiece.

ISBN: 0890242054 Paperback £14.95



ISBN: 185310826X Paperback £12.95



ground up. Includes comprehending figures, structures, details, shadow box construction & lighting.

ISBN: 1853108391 Paperback £14.95

To Order: Available from booksellers or direct from the publisher Airlife Publishing Ltd 101 Longden Road, Shrewsbury, SY3 9EB, England If you wish to pay by Credit Card, we are happy to accept telephone orders, Monday to Friday 9.00 a.m. - 5.00 p.m. on Tel: (01743) 235651 Fax: (01743) 232944



RESEN P-40N WARHAWK PROFIPACK 1/48



Nieuport 17 "VIEUX CHARLES" 1/48













Yak-3 "NORMANDIE-NIEMEN" 1/48

Tempest Early Version PROFIPACK 1/48



1/72 Spitfire Mk.XXI PROFIPACK





II-2 type 3 Stormovik PROFIPACK 1/72

FULL RUN CHNOLO

IS ON INTERNET: www.ed

Find your distributor on the Web! Export@mpm.cz www.mpm.cz Tel. 00 420-2-401 22 95, Fax 00 420-2-402 25 52




New! 1/48 Scale Bristol F2B Fighter £23.75 This is a limited-run injection moulded kit with lots of white metal details and four decal options. The kit also contains alternative tail units.

K831. Hawker Hunter T.7 £12.50

Conversion kit. The nose halves, panel, bulkhead and correct tail cone are injection moulded plastic. With metal seats, gun-sights, controls and corrected under carriage legs with wheels of the correct diameter.

Coming soon! 1/48 Scale Lightning T.4 - T.5 Injection moulded conversion kit. Price - TBA. AVAILABLE NOW

V166 1/48 BAC Lightning Cockpit 'bathtub' and details, in metal£3.85 V167 1/48 BAC Lightning Cockpit U/C legs and jacks, in metal.....£2.90 V168 1/48 BAC Lightning Cockpit Nose ring, in metal£1.10 V169 1/48 BAC Lightning Cockpit Nose weight. (fits in radome), in metal .. £1.10



V Hodkovičkách 2 Praha 4 14700 Czech Republic

New in July! **MPM Limited Edition**



FF-1/G-23 Goblin Cat.No. 72075 Injected canopy. US Navy, RCAF & Spanish markings. The first Grumman aircraft in service!

New MPM kits on the market: 1/72 72072 Me 163 S 72073 CW-21B 1/72 1/72 72074 Nakajima Kikka 1/72 72046 SB-2 M100/ B-71 1/48 48028 Fw 190 S Fw 189 A 48030 1/48 Ar 196B Central float 48031 1/48 Ki-86 Cypress 48032 1/48 Bell P-63 F 48033 1/48 1/48 48034 Fw 189 A - HI-TECH

Condor 1/72 C72016 A-36A Apache

Next releases: MPM 1/48 48035 Fw 189 B Trainer Condor 1/72 C72015 Mustang IA

We also stock products from:

Koster, Sierra, Toms Modelworks, Dynavector, Eduard, Elan Minitures, Pegasus, AJP Maquettes, Xtratech, Classic Airframes, Esoteric, Joystick, Welsh Models, AirCraft Models, Model Art, Max Decals, Slaters plus of course the MASSIVE AEROCLUB RANGE.

Post and packing charges - UK

Below $\pounds 5.00 = \pounds 1.00$, Below $\pounds 10.00 = \pounds 1.50$, Below $\pounds 20.00 = \pounds 2.00$, Below £30.00 = £2.50, Over £30.00 = Post free

For more information about our vast range of products send 6 x 1st Class stamps for a catalogue to: AEROCLUB 5 Silverwood Avenue, Ravenshead, Nottingham NG15 9BU Tel: 0115 - 9670044. Fax: 0115 - 9671633 VISA, EUROCARD, MASTERCARD ACCEPTED

PRONIO MODEL

1/72

MAIL ORDER ORGANISATION ONLY, WE SELL THE FOLLOWING BRANDS: HUMA MODEL, TAURO, KITS FROM EAST EUROPE, **TAURO MODEL DECALS SPECIALIST! DOLPHIN MODEL AND OTHER BRANDS,** IF YOU WANT THE COMPLETE LIST SEND US IT. LIRE 4,000 IN MONEY TO: P.O. BOX 32A 10022 CARMAGNOLA (TO) ITALY

Previews



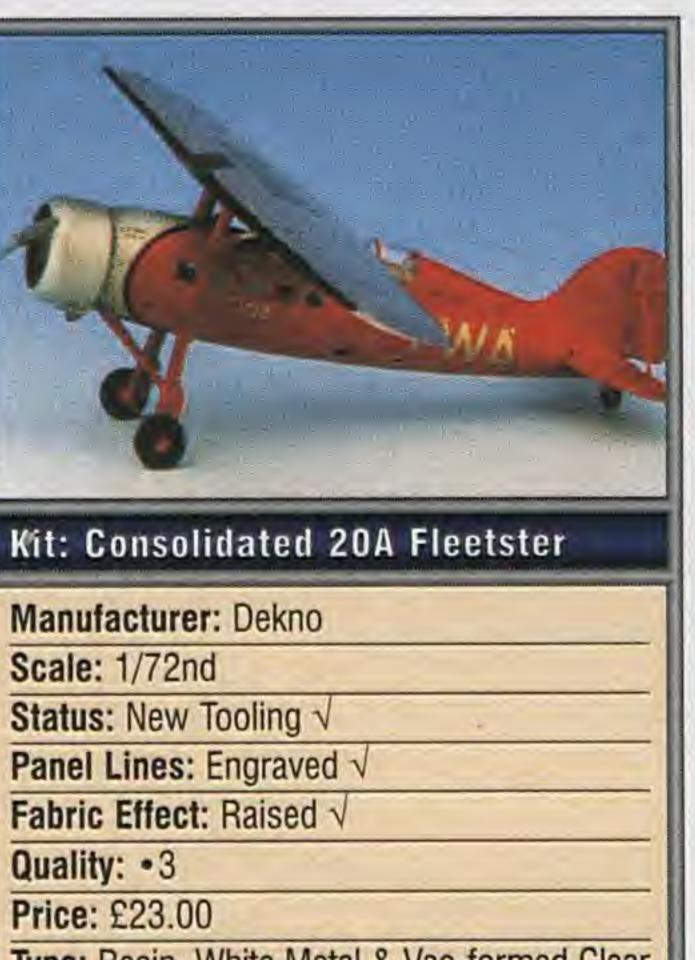
Kit: Republic A-10A 'Warthog'

Manufacturer: Italeri Scale: 1/72nd Status: New Tooling √ Panel Lines: Engraved V Fabric Effect: N/A Quality: •1 Price: £7.99 Type: Injection Moulded Plastic Parts: Plastic 121, Clear 7 Options: Open air brakes, avionics and crew access ladder bays Decal Options: 2 (52nd FG, 110th FG ANG) UK Importer: Richard Kohnstam International Ltd., 13-15a High Street, Hemel Hempstead, Herts. HP1 3AD. Tel: 01442 61721 Fax: 01442 240647



Kit: Sukhoi Su-25 Frogfoot

Manufacturer: Zhengdefu (China)	
Origin: Galaxy Model (China)	
Scale: 1/48th	
Status: New Tooling √	
Panel Lines: Engraved √	
Fabric Effect: N/A	
Quality: •4	









Type: Resin, White Metal & Vac-formed Clear Parts: Resin 18, Metal 11, Clear 1 Decal Options: 4 (Spanish Republican AF, Spanish Air Army, Condor Air Lines & TWA) Manufacturer: Dekno Models, Avda, Prícep d'Astúries, 21, 6é, 2a, 08012 Barcelona, Spain. Tel/Fax: ++343415 2308UK Source: Source: Hannants (See AeroMaster advert)



Parts: Plastic 232, Clear 8 & Display Stand Decal Options: 1 (for each aircraft) Manufacturer: The Ertl Company Inc., Dyersville, Iowa 52040-0500, USA. UK Importer: Ertl Europe Ltd, Falcon Road, Exeter. EX2 7LB Tel: 01392 445434 Fax: 01392 445933



Manufacturer: Dako Plast
Scale: 1/72nd
Status: Revised Tooling √
Panel Lines: Engraved √
Fabric Effect: √
Quality: •3
Price: £8.99
Type: Injection Moulded Plastic
Parts: Plastic 97, Clear 7
Decal Options: 2
UK Importer: Pocketbond Ltd
(See Advertisers Index)

Quality: •3
Price: £6.00 (inc. P&P)
Type: Injection Moulded Plastic
Parts: Plastic 112, Clear 10
Decal Options: 2
Manufacturer: Galaxy (Fujian) Toys Co., Ltd., QuianYu Street, GuShan, FuZhou, FuJian, China. Tel: 0591 3659288 or 3654557 Fax: 0591 3657666 UK Source: The Turntable (See Advertisers Index)

	Fabric Effect: V
	Quality: •1
	Price: £3.50
	Type: Injection Moulded Plastic
	Parts: Plastic 60, Clear 1
	Options: Plain & spoked wheel hubs,
	bombs or drop tanks, cannon or machin
	gun armament
÷.	Decal Options: 2 (USAAF & RAF)
	UK Importer: Richard Kohnstam International Ltd., 13-15a High Street, Hemel Hempstead, Herts. HP1 3AD. Tel: 01442 61721 Fax: 01442 240647
	101. 01442 01121 104. 01442 240041



avy)

Parts: Plastic 64, Clear 1 Decal Options: 3 UK Importer: Pocketbond Ltd (See Advertisers Index)



Kit: Kawanishi E-15K 'Norm' Manufacturer: Aviation Usk Scale: 1/72nd Price: \$23.95 Status: New Tooling √ Panel Lines: Engraved √ Fabric Effect: N/A Quality: •3 Type: Limited Run Injection Moulded Plastic, Etched Brass and Vac-form Clear Parts: Plastic 37, Etched 30, Clear 1 Decal Options: 1 Manufacturer: Aviation Usk, 602 Front St., PO Box 97, USK, WA 9918, USA. Tel/Fax: 509 445 1236



Kit: Focke Wulf Fw 190F-8/A-8



& Bv 246 'Hagelkorn'

Manufacturer: Revell®

Scale: 1/72nd Status: Revised (New) Tooling √

Panel Lines: Engraved V

Fabric Effect: V

Quality: •1

Price: £2.95

Type: Injection Moulded Plastic

Parts: Plastic 53, Clear 4

Decal Options: 3 (2 with Bv 246)

UK Distributor: Revell® Binney & Smith (Europe) Ltd, Ampthill Road, Bedford. Mk 42 9RS Tel: 01234 360201 Fax: 01234 342110

anufacturer: Revell®
ale: 1/72nd
atus: New Tooling √
nel Lines: Engraved √
bric Effect: N/A
uality: •1
ice: £2.95
pe: Injection Moulded Plastic
arts: Plastic 54 Clear 1
ecal Options: 2
stributor: Revell®,
nney & Smith (Europe) Ltd,
npthill Road,
edford. MK42 9RS.
1: 01234 360201
x: 01234 342110

l	Kit: Douglas A-1H Skyraider (US N
ľ	Manufacturer: Tamiya
l	Scale: 1/48th
l	Status: New Tooling √
l	Panel Lines: Engraved √
l	Fabric Effect: N/A
l	Quality: •1
l	Price: £15.99
l	Type: Injection Moulded Plastic
	Parts: Plastic 182 Clear 5
	Decal Options: 3
l	UK Importer: Richard Kohnstam Ltd,
l	13-15a High Street,
	Hemel Hempstead,
	Herts. HD1 3AD
	Tel: 01442 261721 Fax: 01442 24064

Quality Key Excellent, crisp mouldings with excellent details and no flash evident; **V.Good**, clean moulding with very good detail and little or no flash evident; **Good** moulding with good detail and some flash or surface imperfections; **Fair** moulding with moderate detail and flash or surface imperfections; **Poor** moulding with little detail and flash or surface imperfections; **Very Poor** moulding with no detail and excessive flash or surface imperfections;

JAMIESON'S MODELS Tel: 0141-552-3956 **12 SALTMARKET, GLASGOW G1 5LY** Hours - 10-5.30 Mon-Sat, 11-4 Sunday

MEIKRAFT MODELS

Limited-run injection moulded kits, most with white metal, etched brass and resin detail parts. All 1/72 scale.

Dornier DI	£9.99
Pfaiz DIII/DIIIa	£9.99
Spas 13Cl	£9.99
Link Trainer - WWII	£9.99
Siemens-Schuckert DI	
Fokker DI	
Fokker BIII (MAG)	

CHESAPEAKE MODEL DESIGNS

Injection moulded plastic	3
	£10.55
	£9.25



1/48 Scale! Unassembled kit! Kit features Fine, Petitely Engraved Resin Castings! Many Metal Parts! Beautiful Cockpit Detail! Unique Canopy with Optional Separate Frame: Open or Closed! Optional Belly and Wing Tanks! Deep, Detailed Wheel Wells and Finely Made Gear Struts! Full Intake and Exhaust Detail! Colorful Custom Decals! Collector's Quality Color Artwork Box! Limited to 200 Copies! \$109.95

Plus \$5.00 s/h U.S.; \$12.00 all others (air).



Comprehensive 50 page "ADVISOR" of 4000 or more collector's kits, published tri-yearly at \$10.00 U.S.; \$12.00 Canada; \$18.00 all foreign per yearly subscription (airmail).



166 Granville Lane, North Andover, MA 01845 USA (978 688-7283 / FAX (978) 685-0220



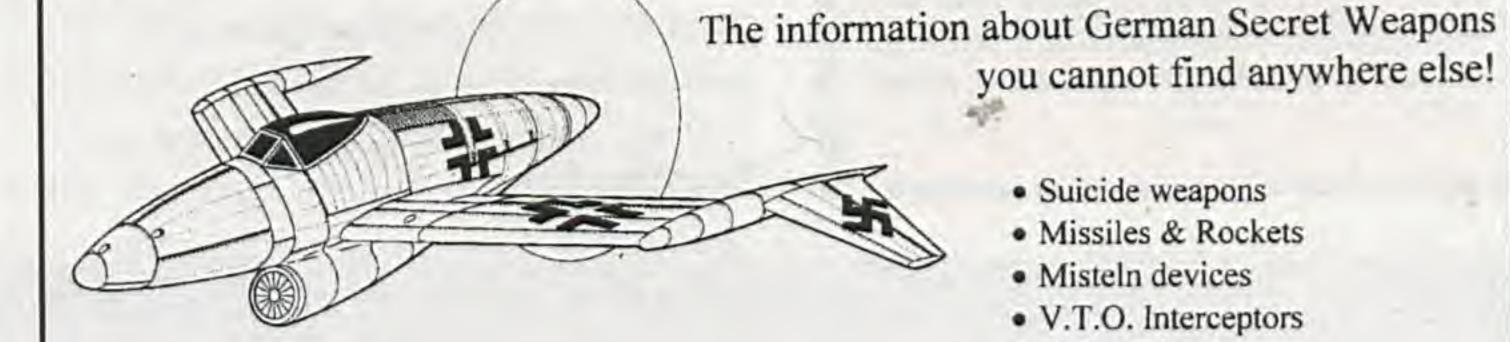
Resin Conversions T72 Scraper Blade£10.45 T72 6 Spoke Wheels£17.45 T62 Early Turret£13.45 T62 Late Turret£13.45 M60 Early Turret£17.45 T34/85 Czech Turret£11.95 US105m M68 Gun Barrel£5.25 Brit. 105mm 17 Barrel£4.75 Russian 115mm Barrel.....£4.75

SALE ITEMS - LIMITED STOCKS

Dragon D6807 Sherman Flamethrower	£15.00
Dragon D9044 Panzer IVFI	
Dragon D9017 Flamnpanzer III	
Dragon D9021 Jadgpanzer IV/L48	
Dragon D905 Stug IIIC, 7.5cm gun	

P&P - UK & EEC, 10% on orders under £30, rest of the world at cost. All major credit cards & Switch accepted, please quote card no. & expiry date. I stock all major manufacturers and many ranges of accessories, including Eduard, Abar, Jordi Rubio, Aeroclub, Wolf, Hornet, etc. Resicast, Cromwell & Accurate Armour also stocked. My stocks are constantly changing please telephone for up to date information on your interests.

REICHDREAMS RESEARCH SERVICES



 Hundreds of 1/72 scale colour and B/W drawings · English text and technical data PRICE: \$25 plus postage & package · Payment by CHECK · No credit cards, please

SEND YOUR ORDERS TO: Justo Miranda C/ Tutor 53 Bj C 28008 MADRID - SPAIN E-mail: pmercado@super.medusa.es Suicide weapons

- Missiles & Rockets
- · Misteln devices
- V.T.O. Interceptors
- Flying Discs
- Foo Fighters
- · High-altitude Interceptors

you cannot find anywhere else!

- Asymmetrical Planes
- · Swept-forward Planes
- · Bat-winged Planes
- · Arado Jet Fighters
- · Arado Jet Bombers
- Supersonic & Space Planes
- Submarine Launched Planes
- · Axis Carriers Planes
- Very Advanced Jet Fighters

J*achtjäeger* 1/48 scale



48016: Mitchell II/III 320 Dutch Squadron RAF 48017: B-25 C/D/G/ J Mitchell RNEIAF. 48018: Spitfire LF Mk.IX NethAF postwar. 72030: Orange Triangle Part 2: Fokker G-I, Fokker D-XXI, NethAF. Vought Kingfisher RNethNavy. Brewster Buffalo RNEIAF. 72033: Mitchell II/III 320 Dutch Squadron RAF. B-25 C/D/J Mitchell RNEIAF. Fokker T.VIIIw 320 Dutch Sqn. RAF. DH Dominie 1316 Dutch Communication Flight RAF. DD Special 1:48: RAF Sqnmarkings Meteor F.Mk.8 19,64,65,85,151,245,500,610,616 Sqn. DH Venom NF3 89,125,253 Sqn.

Dornier Do 217N-1/1/ ana Do 217E Bomber HS 293 bomb

Kit no. 12

A COMPLETE KIT WITH: 94 VAC-FORMED PARTS INCLUDING 10 CLEAR. 109 PHOTO-ETCHED 52 CAST METAL 12 CAST RESIN LARGE DECAL INSTRUCTIONS



DUTCH DECAL KERKSTRAAT 2 2471 AP ZWAMMERDAM THE NETHERLANDS FAX/TEL 0031 172 615372

Dutch decals are available by Hannants



